

# HR ANALYTICS DASHBOARD

Associates Degree

Bachelor's Degree

Doctoral Degree

High School

Master's Degree

Overall Employees

1470

Attrition

237

Attrition Rate

16.12%

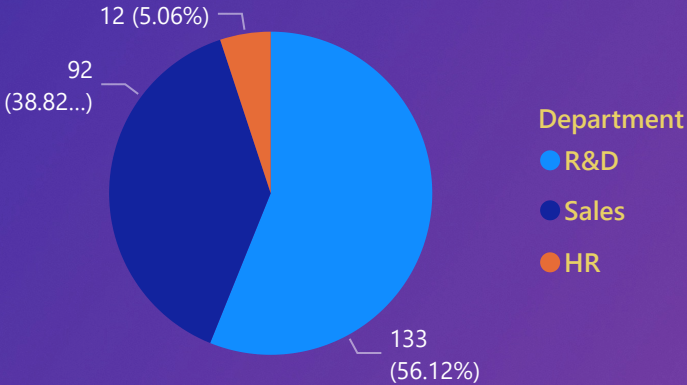
Active Employees

1233

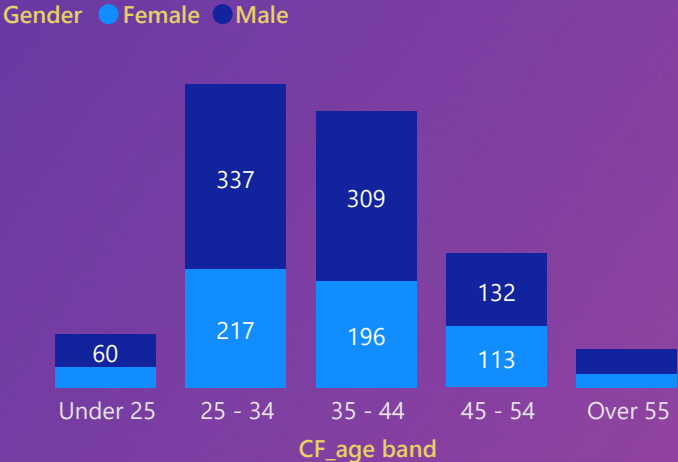
Average Age

37

Department wise Attrition



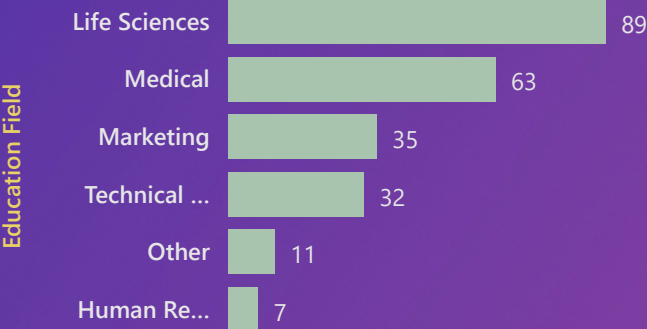
Number of Employee by Age Group



Job Satisfaction Rating

Job Role	1	2	3	4	Total
Sales Executive	85	102	66	73	326
Research Scientist	46	63	90	93	292
Laboratory Technician	53	69	74	63	259
Manufacturing Director	28	35	49	33	145
Healthcare Representative	17	20	54	40	131
Manager	11	39	27	25	102
Sales Representative	24	13	21	25	83
Research Director	12	20	31	17	80
Human Resources	4	13	19	16	52

Education Field wise Attrition



Attrition Rate for Different Age Groups

