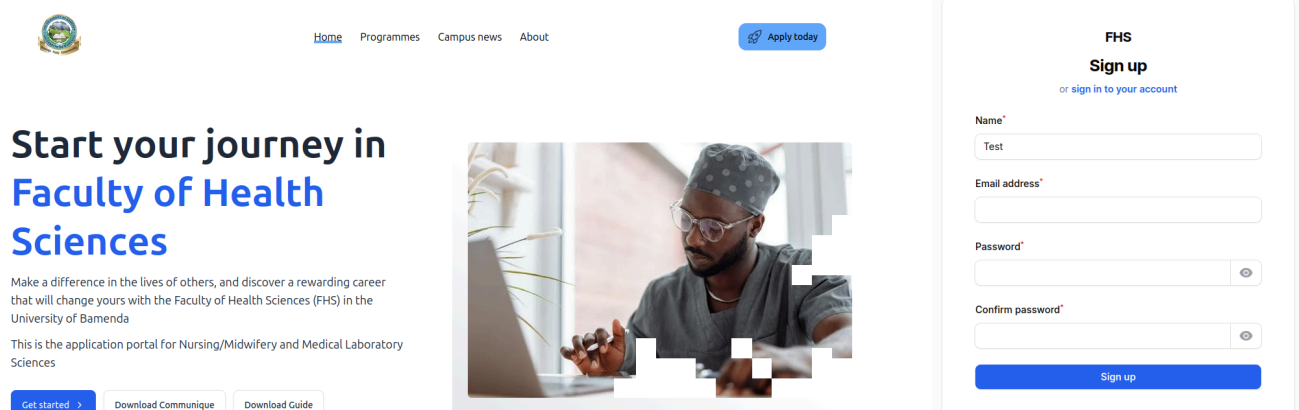


## FHS Application Guide

**Step 1:** Go to NFC Bank and pay 20,000 XAF into FHS's NFC Account: **10025 00030 17101020844 28**

**Step 2:** Scan your Bank receipt, Birth Certificate, and School Certificates and make sure their size is less than 500KB. Note: You can use an online PDF compression tool like [smallpdf](#)

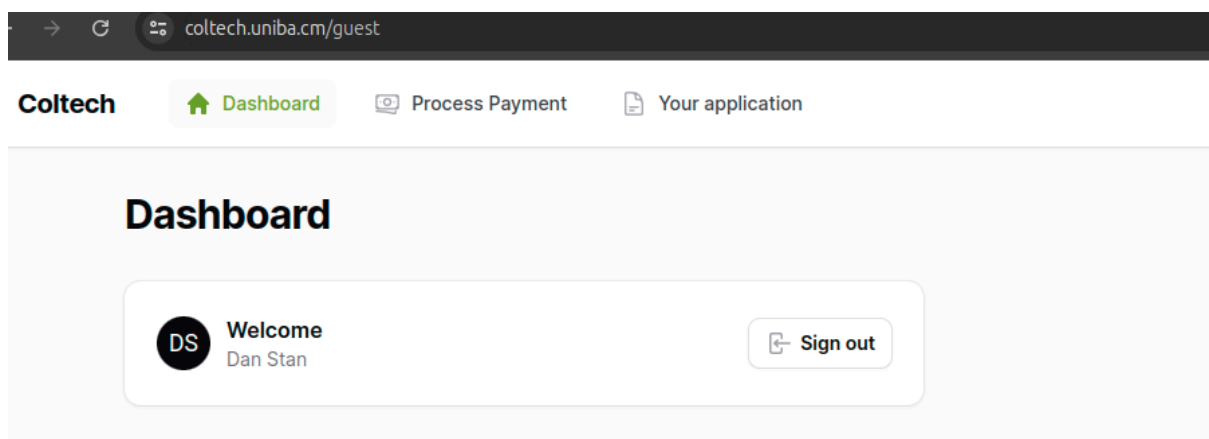
**Step 3:** Create your account (by clicking on Apply Now)



The screenshot displays the FHS application portal. On the left, a navigation bar includes links for Home, Programmes, Campus news, and About, along with an 'Apply today' button. The main content area features the heading 'Start your journey in Faculty of Health Sciences' and a description of the program. To the right, a sign-up form is visible with fields for Name, Email address, Password, and Confirm password, and a 'Sign up' button.

**Step 4:** Pay a platform service charge of 1000 XAF online and proceed to fill out the form

### Your Dashboard



The screenshot shows the user dashboard. At the top, there is a navigation bar with links for Coltech, Dashboard, Process Payment, and Your application. The main content area displays the user's name 'Dan Stan' and a 'Sign out' button.

Enter your MoMo number or Orange Money Number to pay the platform Service Charge of 1000 XAF.

h [Dashboard](#) [Process Payment](#) [Your application](#)

### Process Payment

You will be billed 1000 XAF for this transaction.  
Enter your MoMo (or Orange Money) number

E.g: 6734448912

[Pay now](#)

**Step 5:** Fill out the application form by providing all the required information.

Enter the Reference Number of your bank receipt and upload the scanned receipt.

### Our application

Step1: Fill the application form

01 Bank receipts 02 Personal Information 03 Guardian Information 04 Degree Programme 05 Qualifications

Bank transaction ref number\*

Upload your bank payment receipt\* Should not exceed 500kb

Drag & Drop your files or [Browse](#)

Only PDF allowed

[Next](#)

[Submit application](#)

Enter your Personal information including your photo and birth certificate

01 Bank receipts 02 Personal Information 03 Guardian Information 04 Degree Programme 05 Qualifications

Name\* John Surname\* Doe

Date of birth\* Aug 1, 2000 Place of birth\* Place

Address\* Address Email oryn.bonya@uniba.cm

Telephone\* 67777777 Country\* Cameroon

Region of origin Select an option Division of origin Select an option

Sub-division of origin Select an option ID Card number\*

Gender\* Male X Gender dropdown Marital status\* Select an option Marital status dropdown

Are you a civil servant? ☒ Yes ☐ No

Upload your 4x4 passport photograph\* Should not exceed 500kb

Drag & Drop your files or [Browse](#)

Upload your birth certificate\* Should not exceed 500kb

Drag & Drop your files or [Browse](#)

[Back](#) [Next](#)

Enter information about your parents/guardian

The screenshot shows the 'Guardian Information' step (03) of a five-step application process. The steps are: 01 Bank receipts, 02 Personal Information, 03 Guardian Information, 04 Degree Programme, and 05 Qualifications. The 'Guardian Information' section contains three sub-sections: Mother, Father, and Guardian. Each sub-section has fields for name, address, and contact. The 'Mother' and 'Father' sections are partially filled with 'Mother' and 'Father' respectively. The 'Guardian' section is empty. At the bottom, there are 'Back', 'Next', and 'Submit application' buttons.

01 Bank receipts 02 Personal Information 03 Guardian Information 04 Degree Programme 05 Qualifications

**Mother**

Mother name\* Mother address

Mother contact

**Father**

Father name\* Father address

Father contact

**Guardian**

Guardian name\* Guardian address

Guardian contact

Back Next

Submit application

Select the programme you are applying for and then answer the questions on english and maths at the ordinary level.

The screenshot shows the 'Qualifications' step (05) of a five-step application process. The steps are: 01 Bank receipts, 02 Personal Information, 03 Guardian Information, 04 Degree Programme, and 05 Qualifications. The 'Qualifications' section contains a 'Maths and English check' with two questions: 'Do you have a pass in Maths at the ordinary level?' and 'Do you have a pass in English at the ordinary level?'. Each question has 'Yes' and 'No' radio button options. At the bottom, there are 'Back' and 'Submit application' buttons.

**Your application**

Step1: Fill the application form

01 Bank receipts 02 Personal Information 03 Guardian Information 04 Degree Programme 05 Qualifications

**Maths and English check**

Do you have a pass in Maths at the ordinary level\*

☐ Yes ☐ No

Do you have a pass in English at the ordinary level\*

☐ Yes ☐ No

Back

Submit application

**Step 6:** After submitting your application, you should upload your Qualifications: (GCE O/L and A/L or equivalent).

## Your application

### Step1: Fill the application form

personal information

Guardian information

Name

John

Surname

Doe

Email

oryn.bonya@uniba.cm

Address

Address

Telephone

677777777

Marital status

single

Country

Cameroon

Region

North West

Division

Mezam

Sub division

Bamenda I

Edit application

### Qualifications

New qualification

×

No qualifications

Create a qualification to get started.

### Create qualification

Level\*

Select an option

School\*

Year\*

E.g: 2020

Points\*

Certificate\*

Max size 500kb

Drag & Drop your files or [Browse](#)

Create

Create & create another

Cancel

**Step 7: Validate your application and Download your application form**


## Your application

Validate application


Step1: Fill the application form

personal information

Guardian information

Name	Surname	Email
Live	Wire	 ornynych@outlook.com
Address	Telephone	Marital status
Mile 4	677558787	single
Country	Region	Division
Cameroon	North	Mezam
Sub division		
Bamenda II		

Edit application



### Validate application

You will not be able to make changes after this after submitting this. Are you sure to proceed?

Cancel

Confirm

Note: YOU MAY NEED TO REFRESH THE PAGE AFTER UPLOADING YOUR DOCUMENTS TO BE ABLE TO VALIDATE AND DOWNLOAD YOUR APPLICATION FORM.

ALTERNATIVELY, YOU CAN LOG OUT AND LOG IN AGAIN