

## Warehouse Report Dashboard

### SUMMARY

#### Total

VISS	- 3,743,493.33
Amount(MMK)	- 4,582,157,426
Amount(USD)	- 1,184,020.01
BAGS	- 125,064
Ton	- 6,116.82
Cars	- 311



#### Total Amount

HTY	- \$ 284,511.69
MGLD	- \$ 899,508.31
TOTAL	- \$ 1,184,020.01

#### Total viss

HTY	- 1,030,982.3
MGLD	- 2,712,511.1
TOTAL	- 3,743,493.3

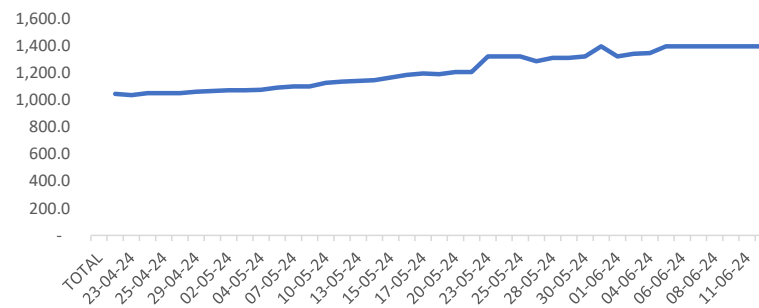
#### Total ton

1,684.6
4,432.2
6,116.8

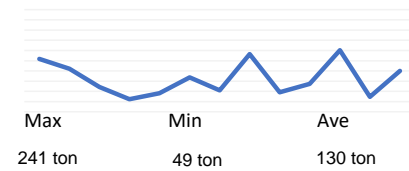
#### One viss price

Max 1,395 ks	Min 1,035 ks	Ave 1,217 ks	
HTY 1,214	MGLD 1,459	TOTAL 1,392	Rate 4,400

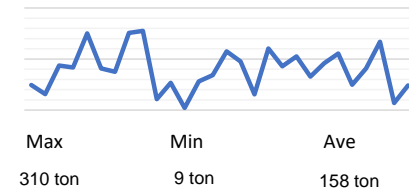
#### နေ့ရက်အလိုက် တစ်ပိဿာဈေးနှုန်း ပြဇယား



#### HTY ( Warehouse )



#### MGLD ( Warehouse )



Note