

ANALISE DE VENDAS DE VEICULOS

ANO	
2023	2025
2024	2026

RECEITA

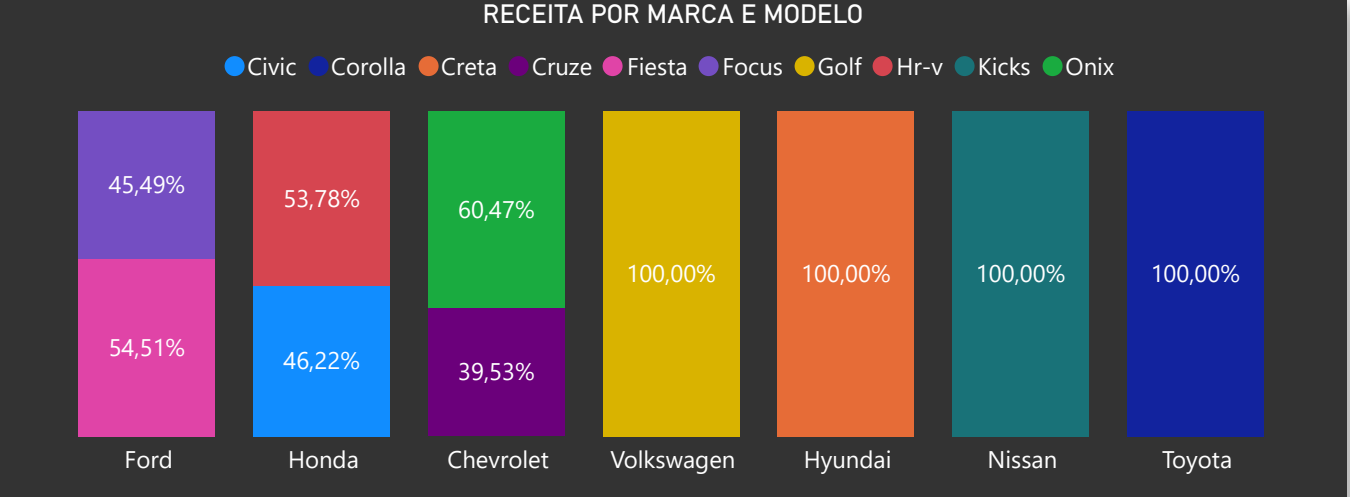
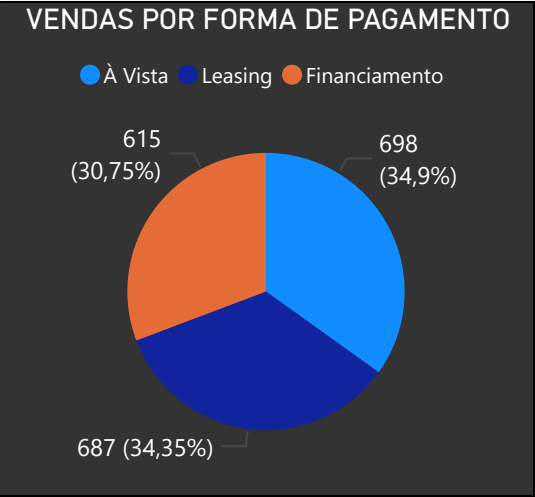
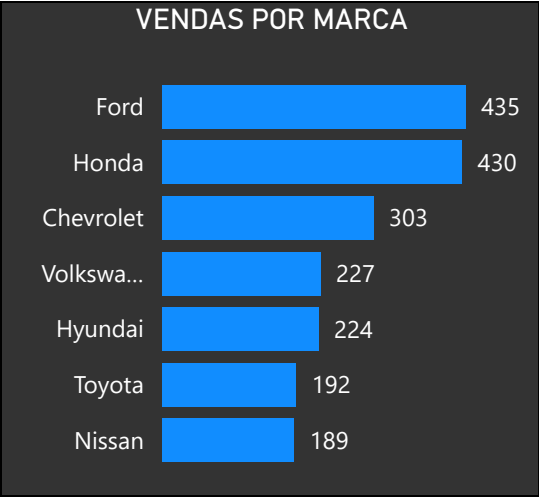
66,38 Mi

TICKET MÉDIO

96,06 Mil

VENDAS REALIZADAS

691



PERFORMANCE POR VENDEDOR				
rank_vendedor	vendedor_nome	total_receita	vendas realizadas	ticket médio
1	Sr. Noah Da Mata	5.215.535,00	51	102.2
2	Luiz Felipe Da Costa	5.176.479,00	54	95.8
3	Lara Correia	4.983.051,00	48	103.8
4	Breno Farias	4.843.889,00	53	91.3
5	Srta. Giovanna Cavalcanti	4.840.032,00	50	96.8
6	Dra. Larissa Cardoso	4.783.601,00	47	101.7
7	Dr. Levi Araújo	4.521.112,00	46	98.2
Total		190.812.300,00	2000	4.769.1

