

HR ANALYTICS DASHBOARD

DEPARTMENT

Human Resources

Research & Development

Sales

Attrition by Age

Male

Female

90

43

Count of employee

961

Attrition

133

Attrition Rate

13.8%

Count of employee

37

Count of employee

6.3K

Count of employee

6.9

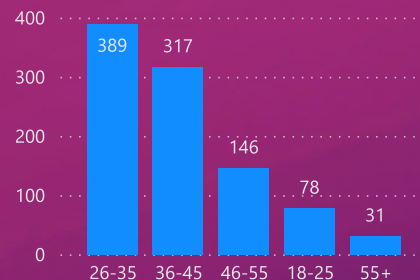
Attrition by Education

Technical Degree
10%

Life Sciences
46%

Medical 38%

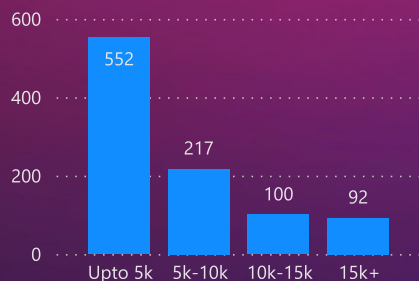
Attrition by Age



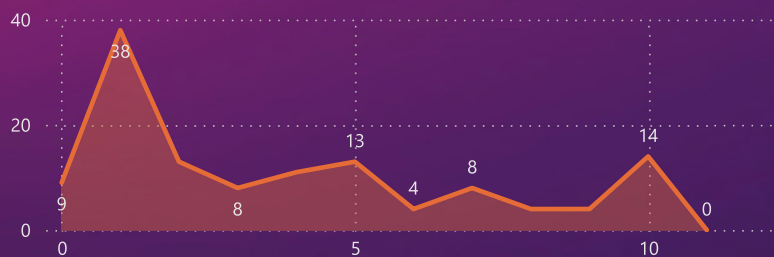
JobRole

JobRole	1	2	3	4	Total
Research Scientist	13	10	15	9	47
Research Director	0	1	1	0	2
Manufacturing Director	2	2	4	2	10
Manager	1	1	1	0	3
Laboratory Technician	20	8	21	13	62
Healthcare Representative	2	2	1	4	9

Attrition by Age



Attrition by Age



Sum of AttritionCount by JobRole

