






















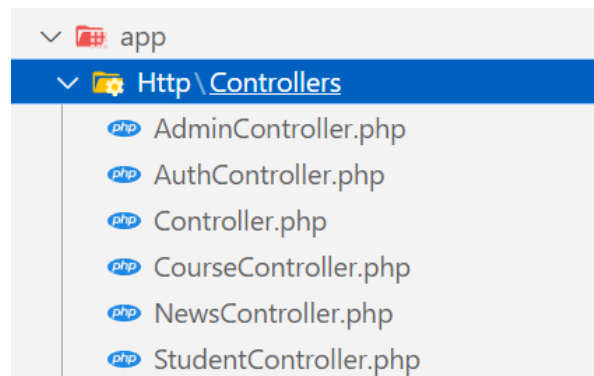
# Online Course Registration

- Project Structure

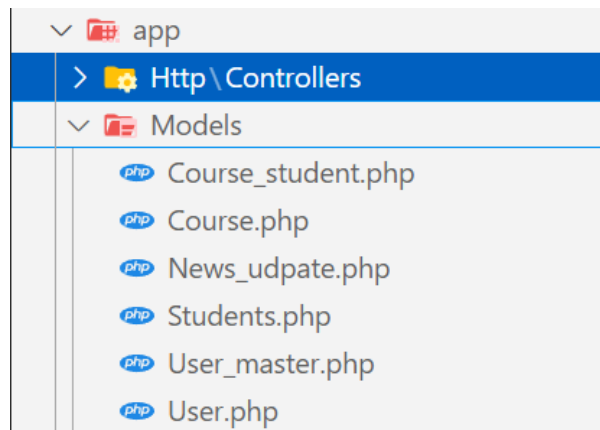
## ▼ ONLINE\_COURSE\_REGISTRATION

- >  app
- >  bootstrap
- >  config
- >  database
- >  public
- >  resources
- >  routes
- >  storage
- >  tests
- >  vendor
-  .editorconfig
-  .env
-  .env.example
-  .gitattributes
-  .gitignore
-  artisan
-  composer.json
-  composer.lock
-  package.json
-  phpunit.xml
-  README.md

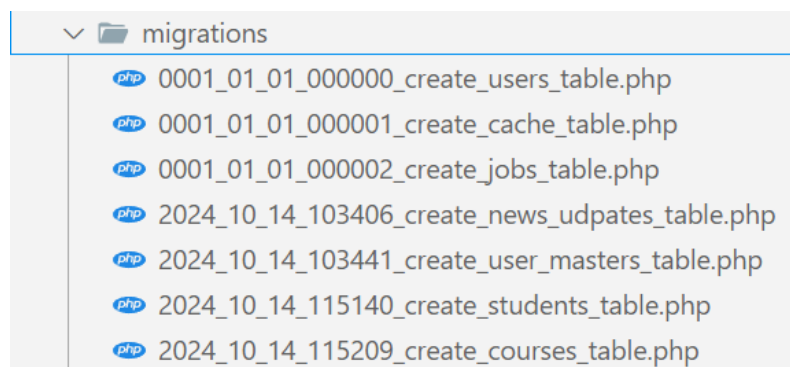
- Controller Structure



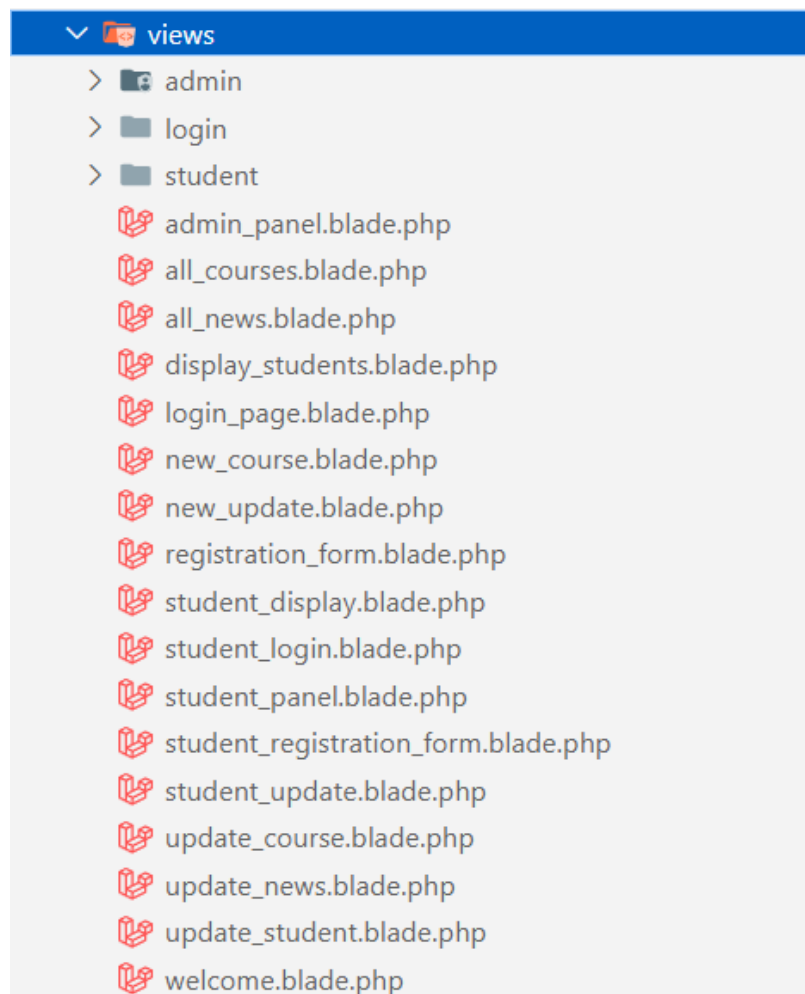
- Model Structure



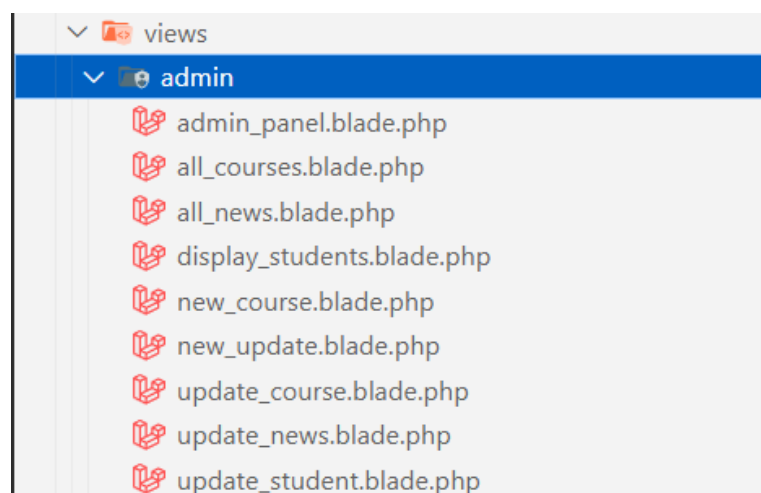
- Migration Structure



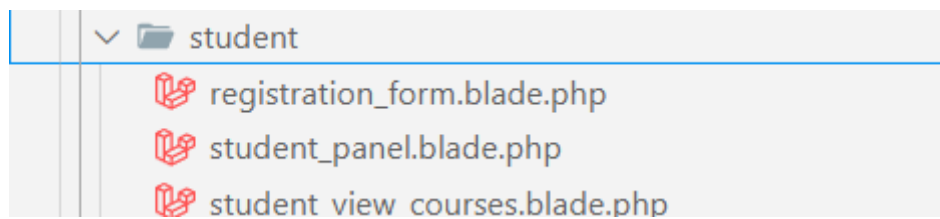
- Views Structure



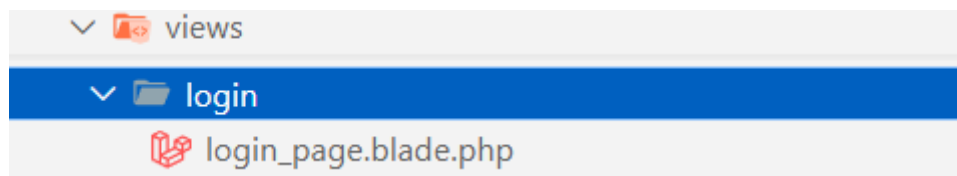
- Views [Admin]



- Views [Student]



- Views [Login]

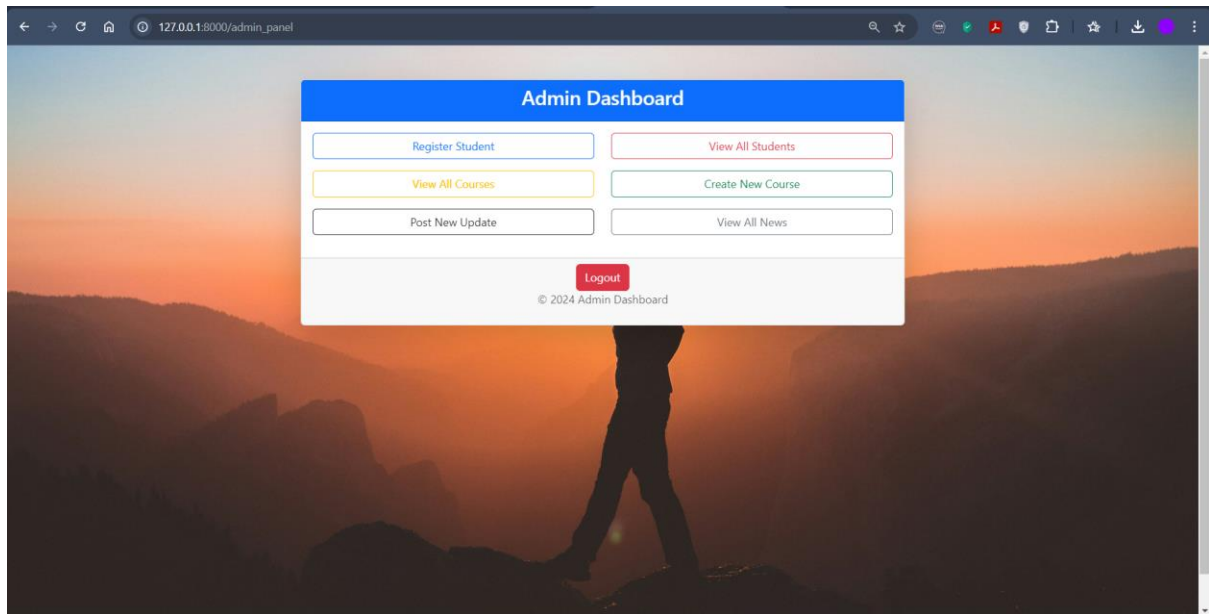


- Routes Structure



# Screen Shots

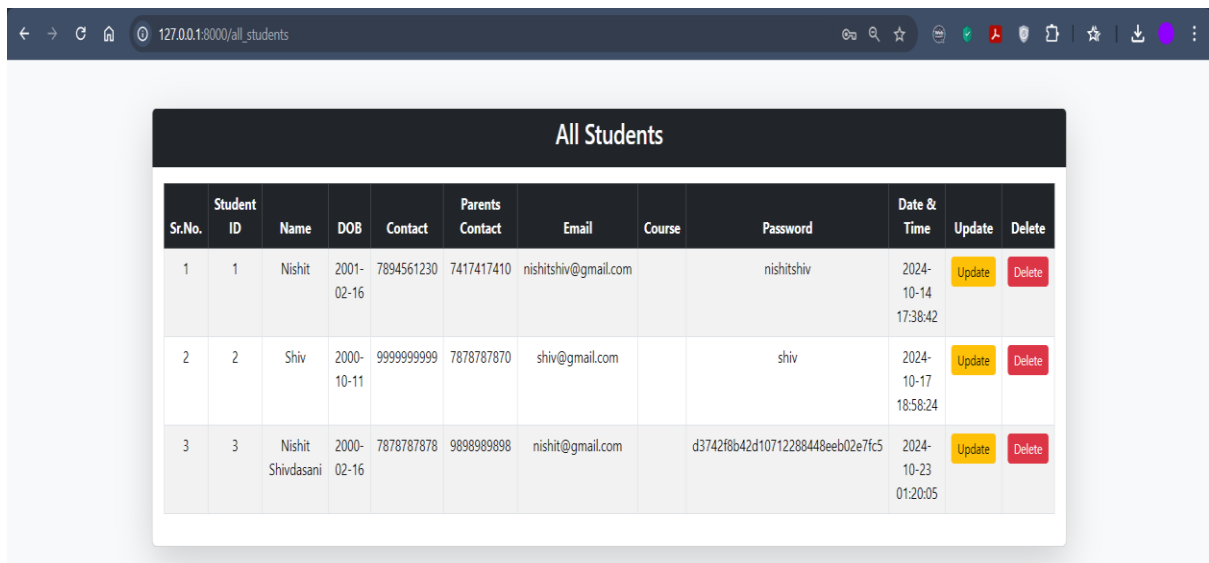
## 1. Admin Dashboard



## 2. New Registration Student Form [Admin Side]

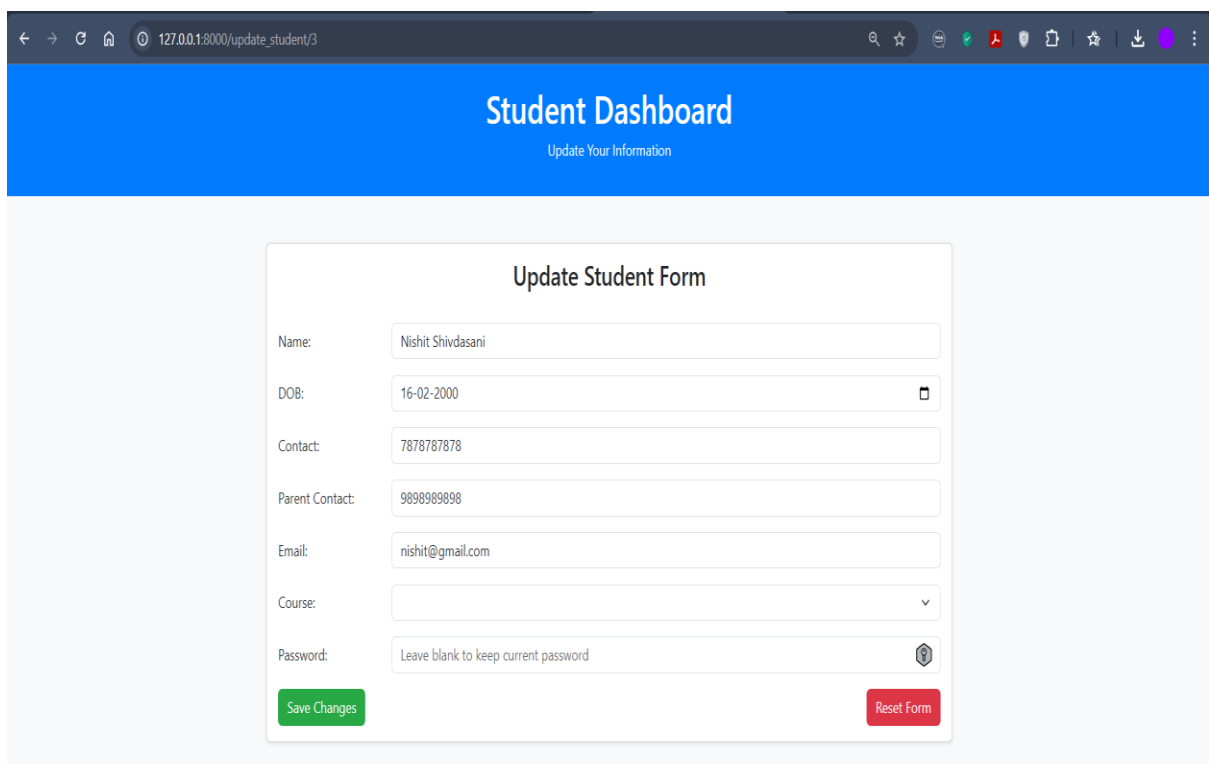
A screenshot of a web browser displaying the New Student Registration Form. The browser's address bar shows the URL "127.0.0.1:8000/new\_student". The form has a blue header with the title "New Student Registration Form". Below the header, there are several input fields for student information: "Name:" (filled with "Nishit Shivdasani"), "DOB:" (filled with "16-02-2000" and a calendar icon), "Contact:" (filled with "7878787878"), "Parent Contact:" (filled with "9898989898"), "Email:" (filled with "nishit@gmail.com"), "Course:" (a dropdown menu with "Select Course" and a downward arrow), and "Password:" (filled with "\*\*\*\*\*" and a password icon). At the bottom of the form, there are two buttons: "Register" (blue) and "Reset Form" (red).

### 3. All Student Details [Admin Side]



Sr.No.	Student ID	Name	DOB	Contact	Parents Contact	Email	Course	Password	Date & Time	Update	Delete
1	1	Nishit	2001-02-16	7894561230	7417417410	nishitshiv@gmail.com		nishitshiv	2024-10-14 17:38:42	<a href="#">Update</a>	<a href="#">Delete</a>
2	2	Shiv	2000-10-11	9999999999	7878787870	shiv@gmail.com		shiv	2024-10-17 18:58:24	<a href="#">Update</a>	<a href="#">Delete</a>
3	3	Nishit Shivdasani	2000-02-16	7878787878	9898989898	nishit@gmail.com		d3742f6b42d10712288448eeb02e7fc5	2024-10-23 01:20:05	<a href="#">Update</a>	<a href="#">Delete</a>

### 4. Student Update Page [Admin Side]




Student Dashboard

Update Your Information

#### Update Student Form

Name:


DOB:  

Contact:

Parent Contact:

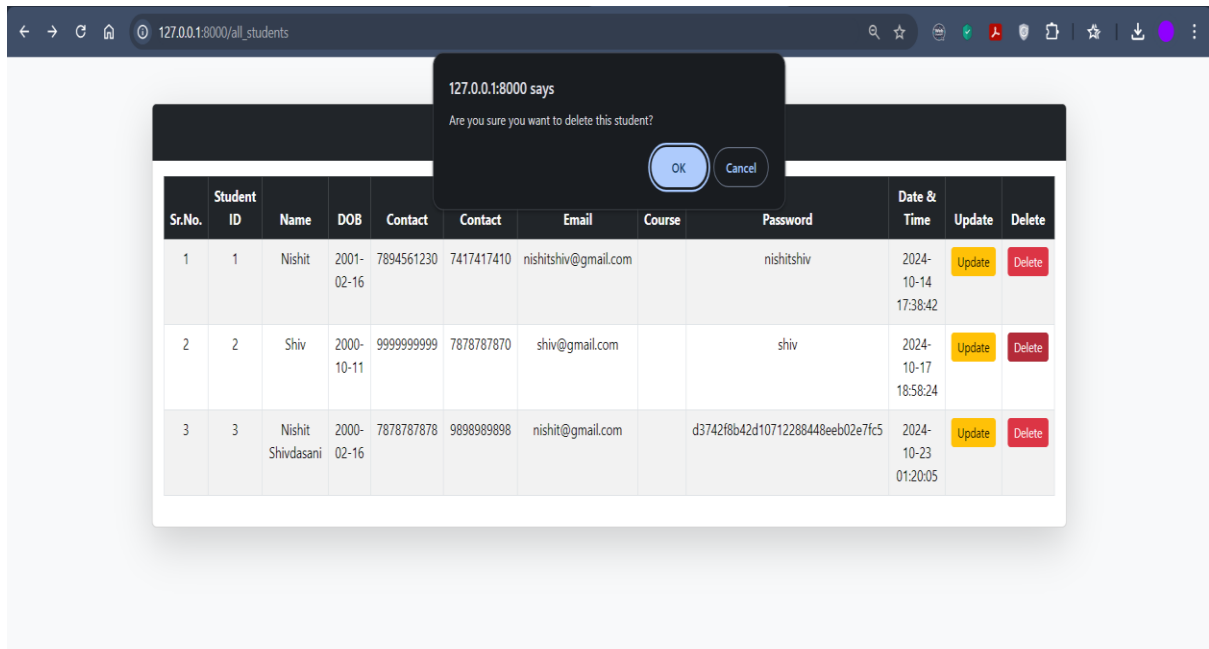
Email:

Course:

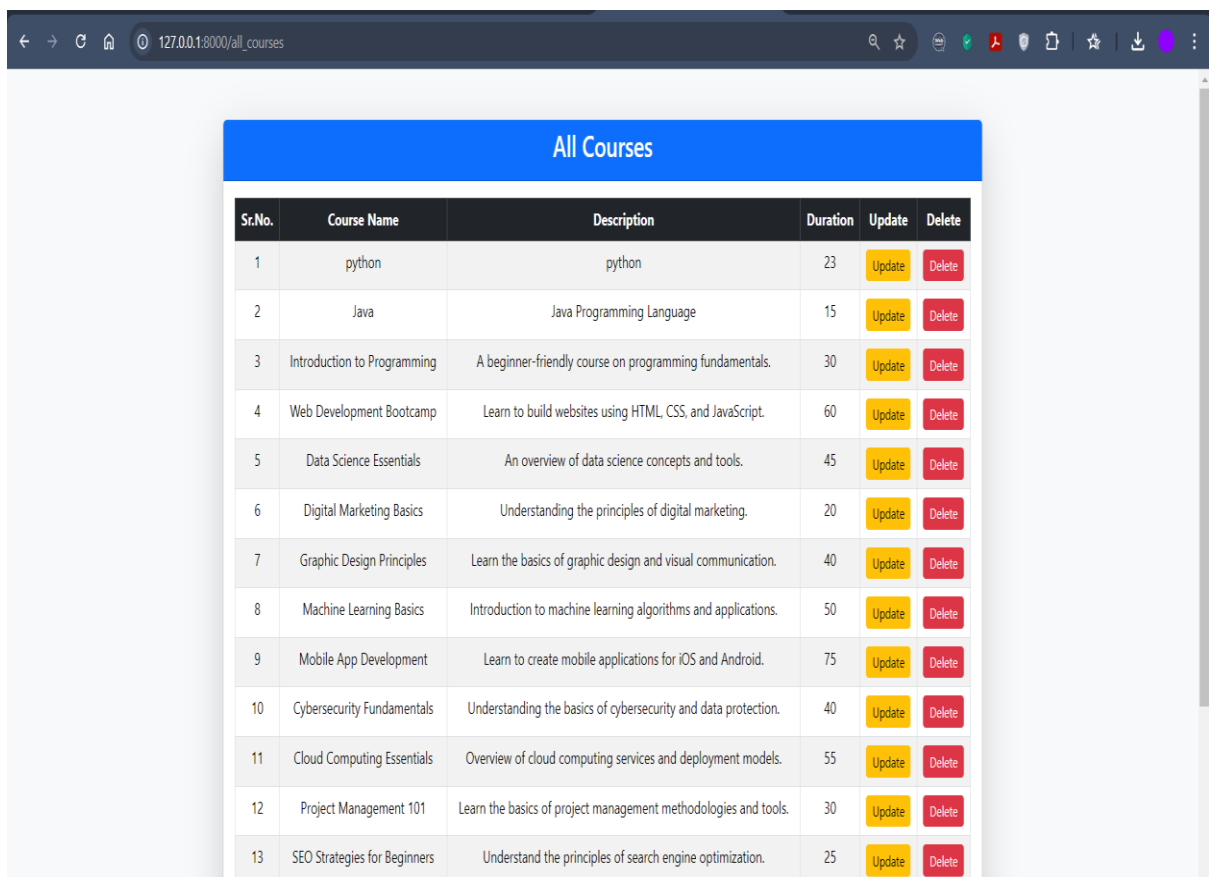
Password:  

[Save Changes](#) [Reset Form](#)

## 5. Delete Student Page [Admin Side]



## 6. View All Courses [Admin Side]



## 7. Update Course Page [Admin Side]

### Admin Dashboard

Update Course Details

#### Update Course Information

Course Name:

Description:

Duration:

Update CourseReset Form

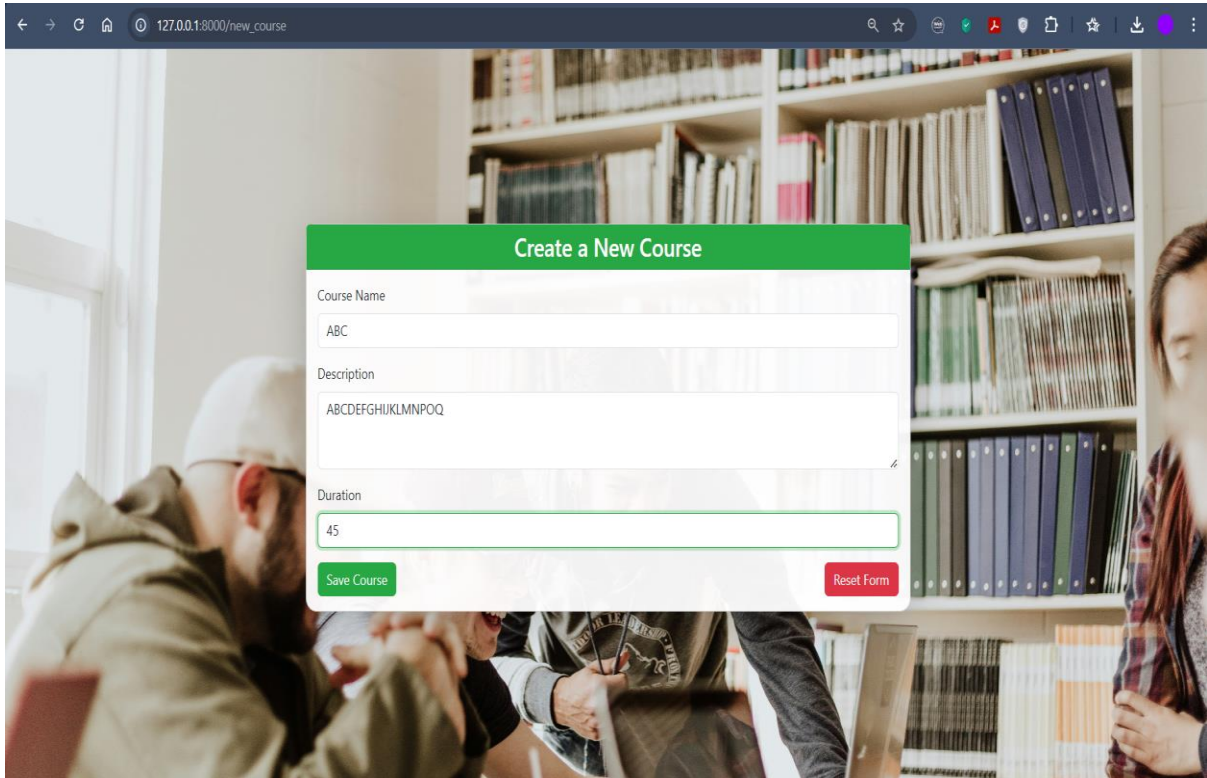
## 8. Delete Course [Admin Side]

127.0.0.1:8000 says  
Are you sure you want to delete this course?

Sr.No.	Course Name		Duration	Update	Delete
1	python	python	5	<button>Update</button>	<button>Delete</button>
2	Java	Java Programming Language	15	<button>Update</button>	<button>Delete</button>
3	Introduction to Programming	A beginner-friendly course on programming fundamentals.	30	<button>Update</button>	<button>Delete</button>
4	Web Development Bootcamp	Learn to build websites using HTML, CSS, and JavaScript.	60	<button>Update</button>	<button>Delete</button>
5	Data Science Essentials	An overview of data science concepts and tools.	45	<button>Update</button>	<button>Delete</button>
6	Digital Marketing Basics	Understanding the principles of digital marketing.	20	<button>Update</button>	<button>Delete</button>
7	Graphic Design Principles	Learn the basics of graphic design and visual communication.	40	<button>Update</button>	<button>Delete</button>
8	Machine Learning Basics	Introduction to machine learning algorithms and applications.	50	<button>Update</button>	<button>Delete</button>
9	Mobile App Development	Learn to create mobile applications for iOS and Android.	75	<button>Update</button>	<button>Delete</button>
10	Cybersecurity Fundamentals	Understanding the basics of cybersecurity and data protection.	40	<button>Update</button>	<button>Delete</button>
11	Cloud Computing Essentials	Overview of cloud computing services and deployment models.	55	<button>Update</button>	<button>Delete</button>
12	Project Management 101	Learn the basics of project management methodologies and tools.	30	<button>Update</button>	<button>Delete</button>
13	SEO Strategies for Beginners	Understand the principles of search engine optimization.	25	<button>Update</button>	<button>Delete</button>
14	Photography Basics	Learn the fundamental concepts of photography and image editing.	45	<button>Update</button>	<button>Delete</button>



## 9. New Course Add [Admin Side]



127.0.0.1:8000/new\_course

### Create a New Course

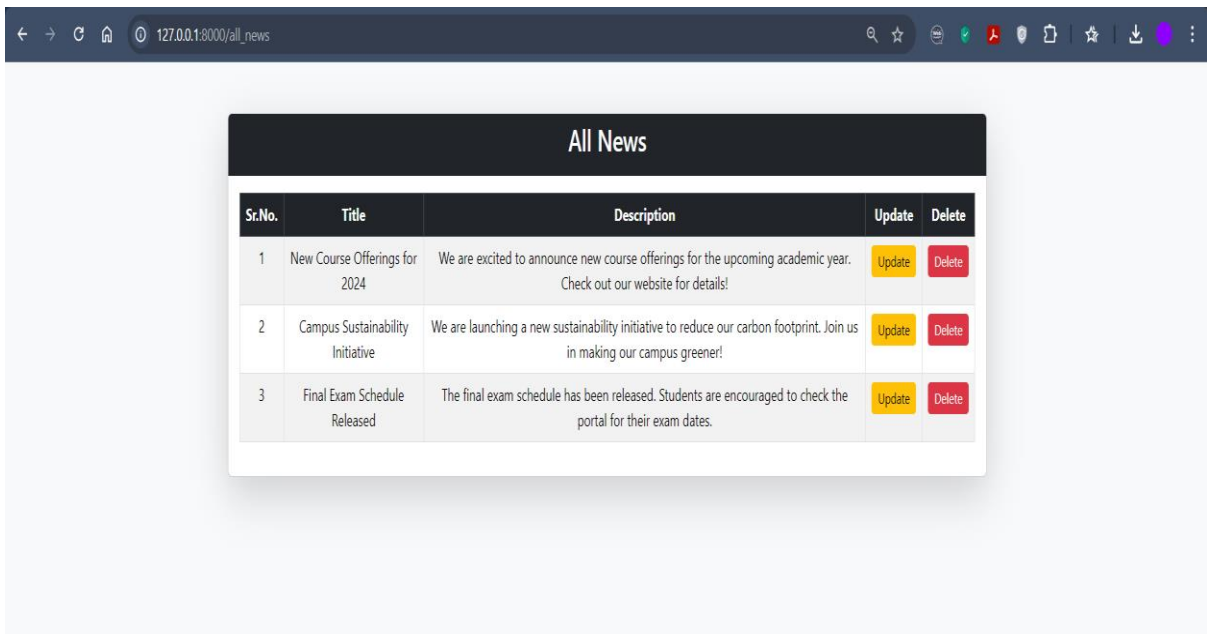
Course Name  
ABC

Description  
ABCDEFGHIJKLMNOQ

Duration  
45

Save Course Reset Form

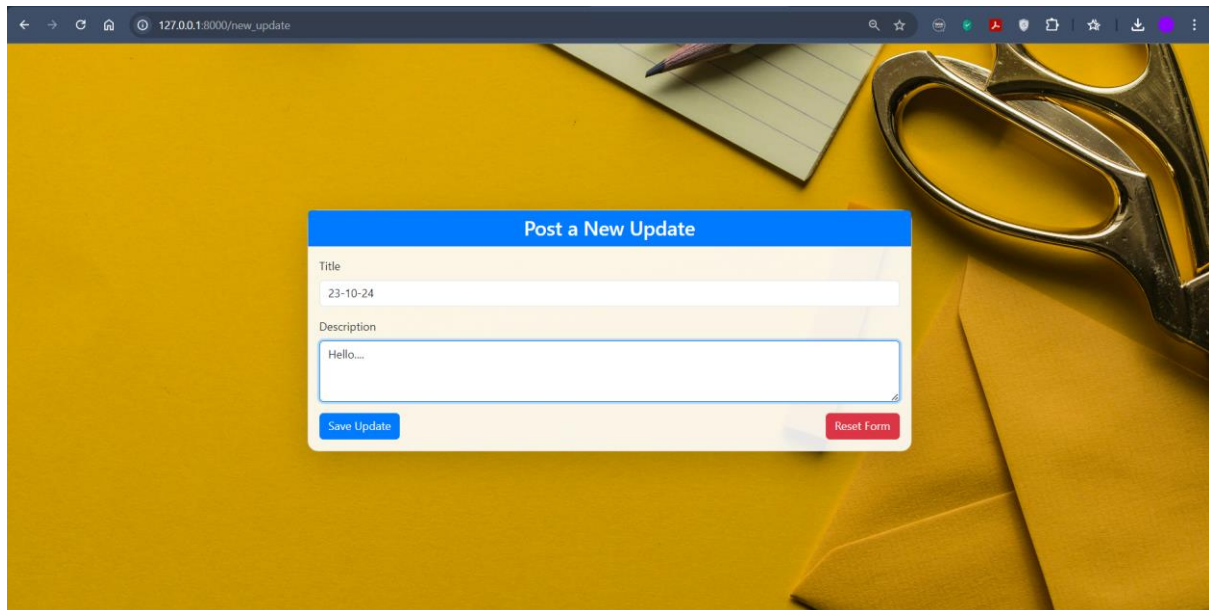
## 10. View All News [Admin Side]



127.0.0.1:8000/all\_news

All News				
Sr.No.	Title	Description	Update	Delete
1	New Course Offerings for 2024	We are excited to announce new course offerings for the upcoming academic year. Check out our website for details!	Update	Delete
2	Campus Sustainability Initiative	We are launching a new sustainability initiative to reduce our carbon footprint. Join us in making our campus greener!	Update	Delete
3	Final Exam Schedule Released	The final exam schedule has been released. Students are encouraged to check the portal for their exam dates.	Update	Delete

## 11. Create News [Admin Side]



A screenshot of a web browser displaying a form titled "Post a New Update". The browser's address bar shows the URL "127.0.0.1:8000/new\_update". The form is set against a yellow background with a desk and scissors. It contains a "Title" field with the value "23-10-24" and a "Description" field with the value "Hello...". At the bottom of the form are two buttons: "Save Update" (blue) and "Reset Form" (red).

127.0.0.1:8000/new\_update

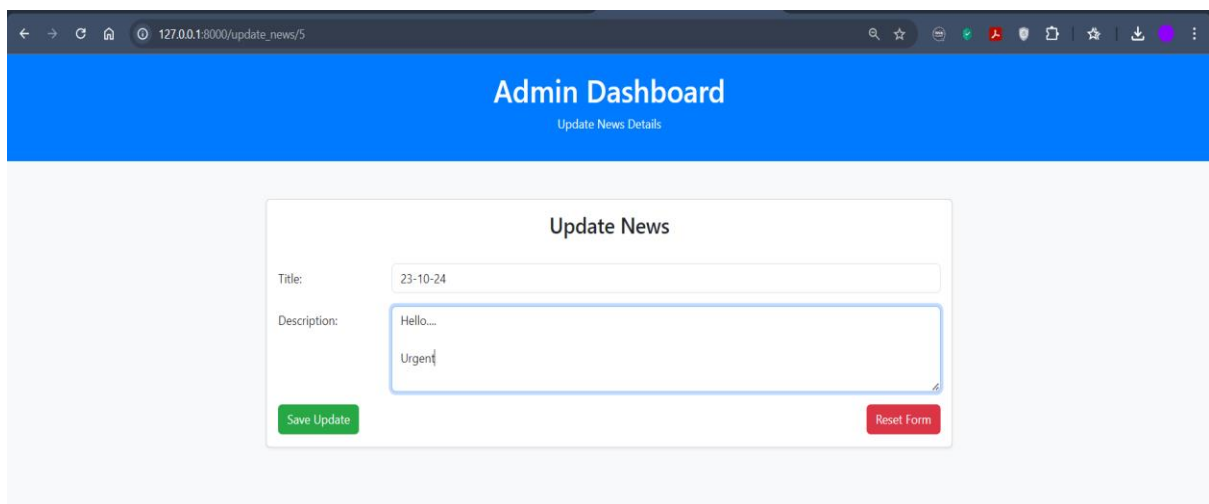
**Post a New Update**

Title  
23-10-24

Description  
Hello...

Save Update Reset Form

## 12. Update News [Admin Side]



A screenshot of a web browser displaying an "Admin Dashboard" with a sub-header "Update News Details". The main content area features a form titled "Update News". The form has a "Title" field with the value "23-10-24" and a "Description" field with the value "Hello... Urgent". At the bottom of the form are two buttons: "Save Update" (green) and "Reset Form" (red).

127.0.0.1:8000/update\_news/5

**Admin Dashboard**  
Update News Details

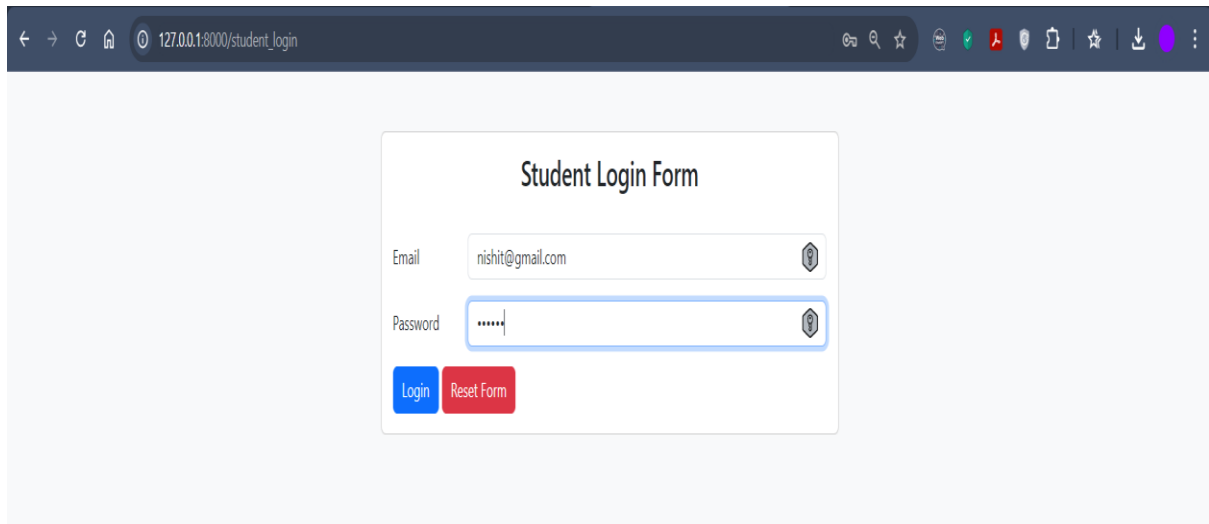
**Update News**

Title: 23-10-24

Description: Hello... Urgent

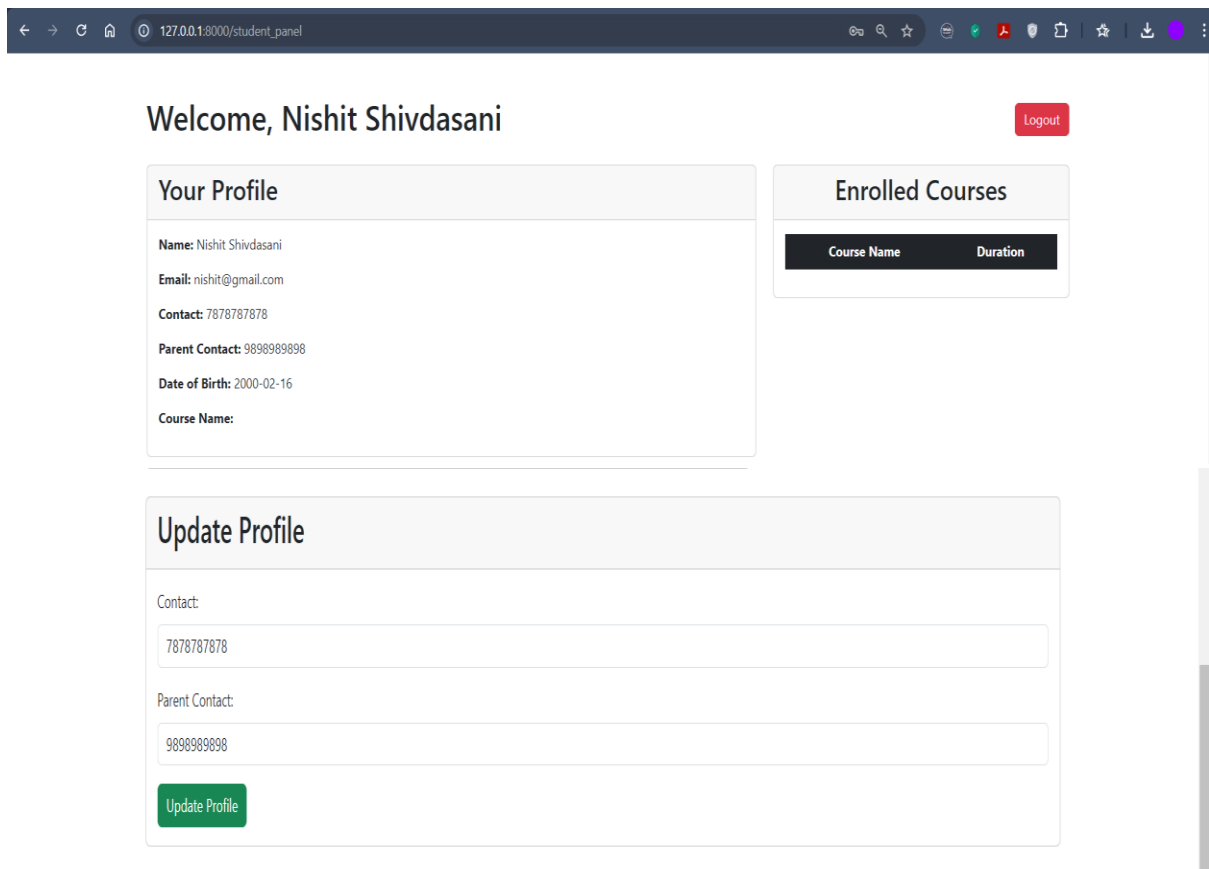
Save Update Reset Form

## 1. Student Login [User Side]



A screenshot of a web browser showing a login form titled "Student Login Form". The browser's address bar displays "127.0.0.1:8000/student\_login". The form contains two input fields: "Email" with the value "nishit@gmail.com" and "Password" with masked characters "\*\*\*\*\*". Below the fields are two buttons: "Login" (blue) and "Reset Form" (red).

## 2. Student Dashboard [User Side]



A screenshot of a web browser showing a student dashboard titled "Welcome, Nishit Shivdasani". The browser's address bar displays "127.0.0.1:8000/student\_panel". A red "Logout" button is in the top right corner. The dashboard is divided into two main sections: "Your Profile" and "Enrolled Courses".

**Your Profile**

**Name:** Nishit Shivdasani  
**Email:** nishit@gmail.com  
**Contact:** 7878787878  
**Parent Contact:** 9898989898  
**Date of Birth:** 2000-02-16  
**Course Name:**

**Enrolled Courses**

Course Name	Duration
-------------	----------

**Update Profile**

**Contact:**

**Parent Contact:**

Available Courses

Course Name	Description	Action
python	python	Enroll
Java	Java Programming Language	Enroll
Introduction to Programming	A beginner-friendly course on programming fundamentals.	Enroll
Web Development Bootcamp	Learn to build websites using HTML, CSS, and JavaScript.	Enroll
Data Science Essentials	An overview of data science concepts and tools.	Enroll
Digital Marketing Basics	Understanding the principles of digital marketing.	Enroll
Graphic Design Principles	Learn the basics of graphic design and visual communication.	Enroll
Machine Learning Basics	Introduction to machine learning algorithms and applications.	Enroll
Mobile App Development	Learn to create mobile applications for iOS and Android.	Enroll
Cybersecurity Fundamentals	Understanding the basics of cybersecurity and data protection.	Enroll
Cloud Computing Essentials	Overview of cloud computing services and deployment models.	Enroll

3. Updating Details of Student [User Side]

Your Profile

**Name:** Nishit Shivdasani

**Email:** nishit@gmail.com

**Contact:** 7878787878

**Parent Contact:** 9898989898

**Date of Birth:** 2000-02-16

**Course Name:**

Enrolled Courses

Course Name	Duration

Update Profile

Contact:

787878451215

Parent Contact:

9898989898

Update Profile

4. Enrolled Courses List [User Side]

Welcome, Nishit Shivdasani

Logout

Your Profile

**Name:** Nishit Shivdasani

**Email:** nishit@gmail.com

**Contact:** 787878451215

**Parent Contact:** 9898989898

**Date of Birth:** 2000-02-16

**Course Name:**

Enrolled Courses

Course Name	Duration
Introduction to Programming	30
Graphic Design Principles	40
Mobile App Development	75
Machine Learning Basics	50