

SALES DASHBOAR

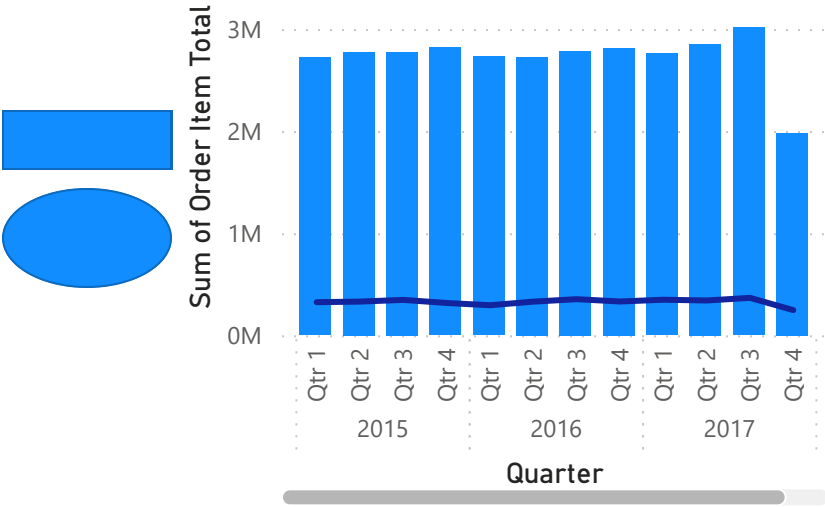
Order date

01-01-2015

31-01-2018

Sum of Order Item Total and Sum of Order Profit per Order by Year and Quarter

Sum of Order Item TotalSum of Order Profit per Order



The Total Revenue of the company was \$33054402.38 and had generated \$3966902.97 of Profits, which is 12% of the total Revenue

\$33.05M

Total Revenue

\$3.97M

Total Profit

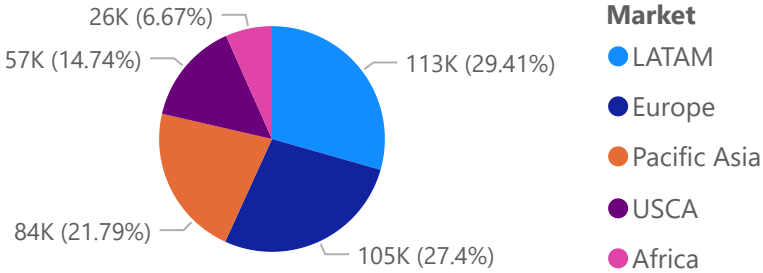
12.0%

Total profit ratio

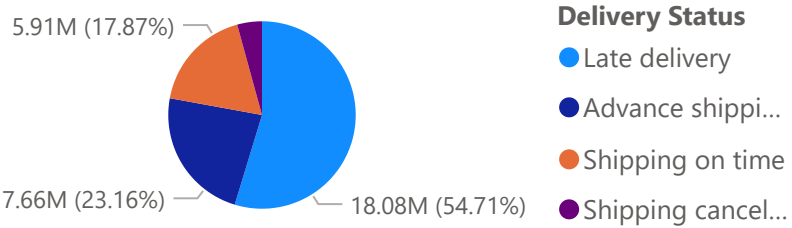
384K

Order Items Quantity

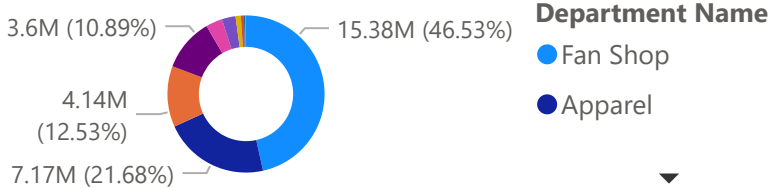
Order Items Quantity by Market



Sum of Order Item Total by Delivery Status



Sum of Order Item Total by Department Name

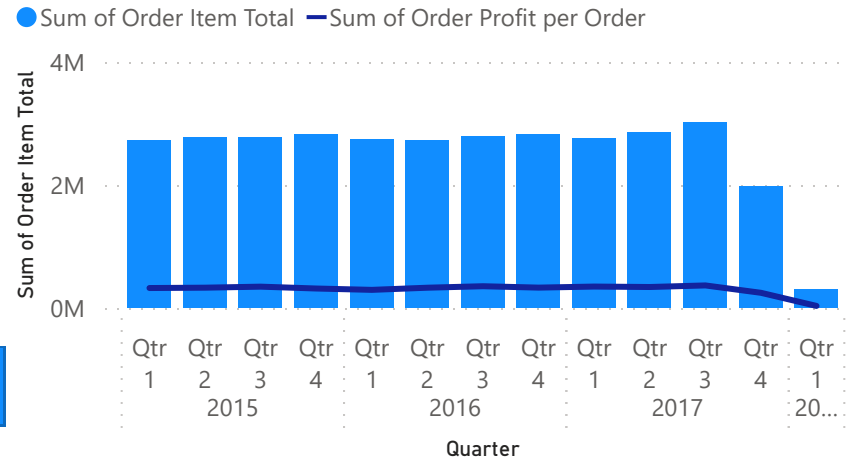


Department Name	Category Name	Product Name	Sum of Order Item Quantity	Total Profit	Total profit ratio	Total Revenue
Apparel	Baby	Baby sweater	207	\$1,525.029992270001	13.9%	\$10,957.40014276
Apparel	Children's Clothing	Children's heaters	652	\$27,178.09959687303	13.0%	\$2,09,268.3805554006
Apparel	Cleats	Perfect Fitness Perfect Rip Deck	73698	\$4,93,828.2997821837	12.4%	\$39,73,180.362771016
Apparel	Cleats	Total Gym 1400	36	\$808.62000838	8.4%	\$9,676.139846099995
Apparel	Crafts	Porcelain crafts	484	\$25,531.17006045001	12.7%	\$2,00,704.8703332995
Apparel	Men's Clothing	Men's gala suit	208	\$2,006.039969416	5.1%	\$39,365.70999250003
Apparel	Men's Footwear	Nike Men's CJ Elite 2 TD Football Cleat	22246	\$3,11,902.8202135838	12.0%	\$25,98,494.420705048
Apparel	Women's Clothing	Summer dresses	650	\$19,102.84993008401	15.2%	\$1,26,006.9303264004
Book Shop	Books	Sports Books	405	\$883.0100077939999	7.8%	\$11,303.42003273998
Discs Shop	CDs	CDs of rock	271	\$383.8499996369999	14.0%	\$2,750.029997935002
Discs Shop	DVDs	DVDs	483	\$6,655.130088233998	9.3%	\$71,319.37968639995
Total			384079	\$39,66,902.974050363	12.0%	\$3,30,54,402.38021652

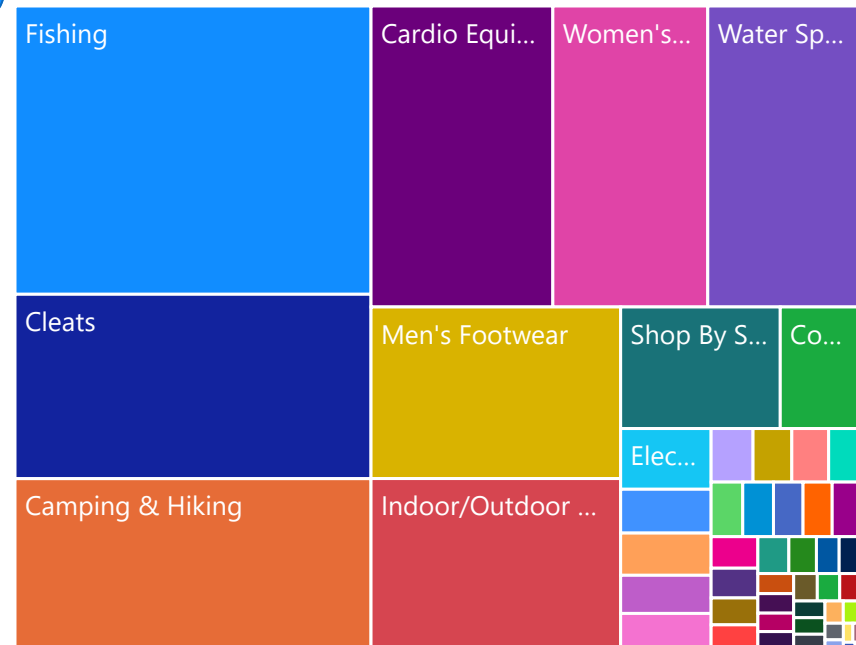


Sales Dashboard

Sum of Order Item Total and Sum of Order Profit per Order by Year and Quarter



Sum of Order Item Total by Category Name

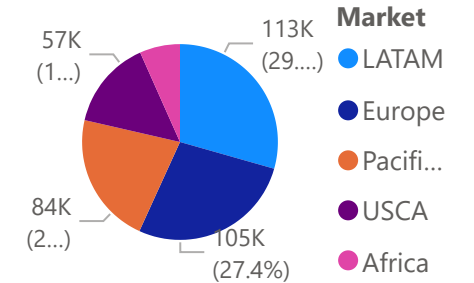


Average of Order Item Discount Rate and Average of Order Item Profit Ratio by Quarter and Year

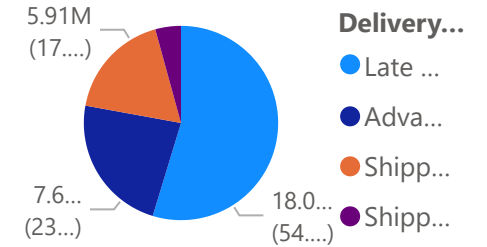


Order Items Quantity and First Profit Or Loss by Order Country

Order Items Quantity by Market



Sum of Order Item Total by Delivery Status



Sum of Order Item Total by Department Name

