

Nama: Baiq shilla aryoningsih

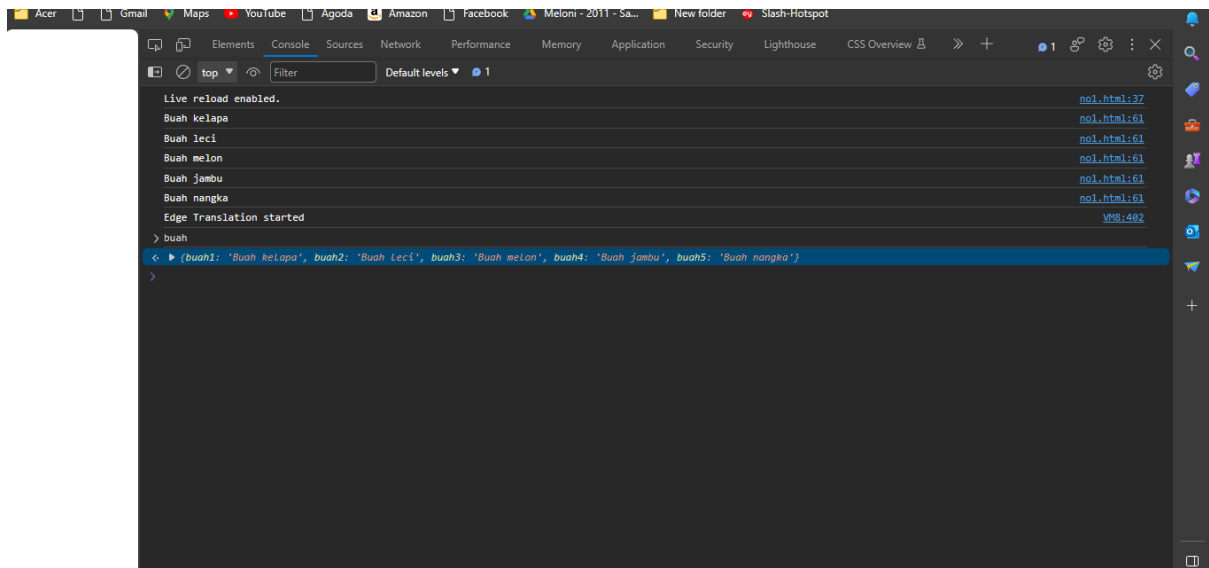
Nim: SI18210003

Mk:framework js

Jawaban No.1

```
<!DOCTYPE html>
<html lang="en">
  <head>
    <meta charset="UTF-8" />
    <meta http-equiv="X-UA-Compatible" content="IE=edge" />
    <meta name="viewport" content="width=device-width, initial-scale=1.0" />
    <title>Soal No 1</title>
  </head>
  <body></body>
  <script>
    // Membuat objek buah
    var buah = {
      buah1: "Buah kelapa",
      buah2: "Buah leci",
      buah3: "Buah melon",
      buah4: "Buah jambu",
      buah5: "Buah nangka",
    };

    // Perulangan untuk menampilkan nama buah
    for (var key in buah) {
      if (buah.hasOwnProperty(key)) {
        console.log(buah[key]);
      }
    }
  </script>
</html>
```



Jawaban No.2

```
<html lang="en">
  <head>
    <meta charset="UTF-8" />
    <meta name="viewport" content="width=device-width, initial-scale=1.0" />
    <title>Soal No 2</title>
  </head>
  <body>

    <h1 id="judulUjian">Selamat Ujian Framework JS</h1>

    <div id="biodataMahasiswa">
      <p>Nama: <span id="namaMahasiswa">Baiq shilla aryoningsih</span></p>
      <p>NIM: <span id="nimMahasiswa">SI18210003</span></p>
      <p>Jurusan: <span id="jurusanMahasiswa">Sistem Informasi</span></p>
      <p>Tanggal Ujian: <span id="tanggalUjian">8 November</span></p>
      
    </div>

    <script>


      document.getElementById("judulUjian").innerText = "Selamat Ujian
Framework JS";

      document.getElementById("namaMahasiswa").innerText = " Baiq shilla
aryoningsih ";
      document.getElementById("nimMahasiswa").innerText = "SISI18210003";
```

```

        document.getElementById("jurusanMahasiswa").innerText = "Sistem
Informasi";
        document.getElementById("tanggalUjian").innerText = "08 November 2023";
        document.getElementById("photoMahasiswa").src = "img/bq shilla.jpg";
    </script>
</body>
</html>

```



Jawaban No.3

```

<!DOCTYPE html>
<html lang="en">
<head>
    <meta charset="UTF-8">
    <meta name="viewport" content="width=device-width, initial-scale=1.0">
    <title>Selamat</title>
    <style>
        body {
            background-image: url('path/to/your/image.jpg'); /* Replace
'path/to/your/image.jpg' with the actual path to your image */
            background-size: cover; /* This property ensures that the
background image covers the entire page */
            background-position: center; /* This property centers the
background image */
            background-repeat: no-repeat; /* This property prevents the
background image from repeating */
            color: #fff; /* Set the text color to white or a contrasting color
for better visibility */
        }
    </style>

```

```
    /* Additional styles can be added for other elements if needed */
    label, input, button, p {
        color: #000; /* Set the color for these elements so they are
visible against the background */
    }
</style>
</head>
<body>

<label for="nama">Masukkan Nama:</label>
<input type="text" id="nama" placeholder="Nama Anda">

<button onclick="ucapkanSelamat()">Ucapkan Selamat</button>

<p id="ucapan"></p>

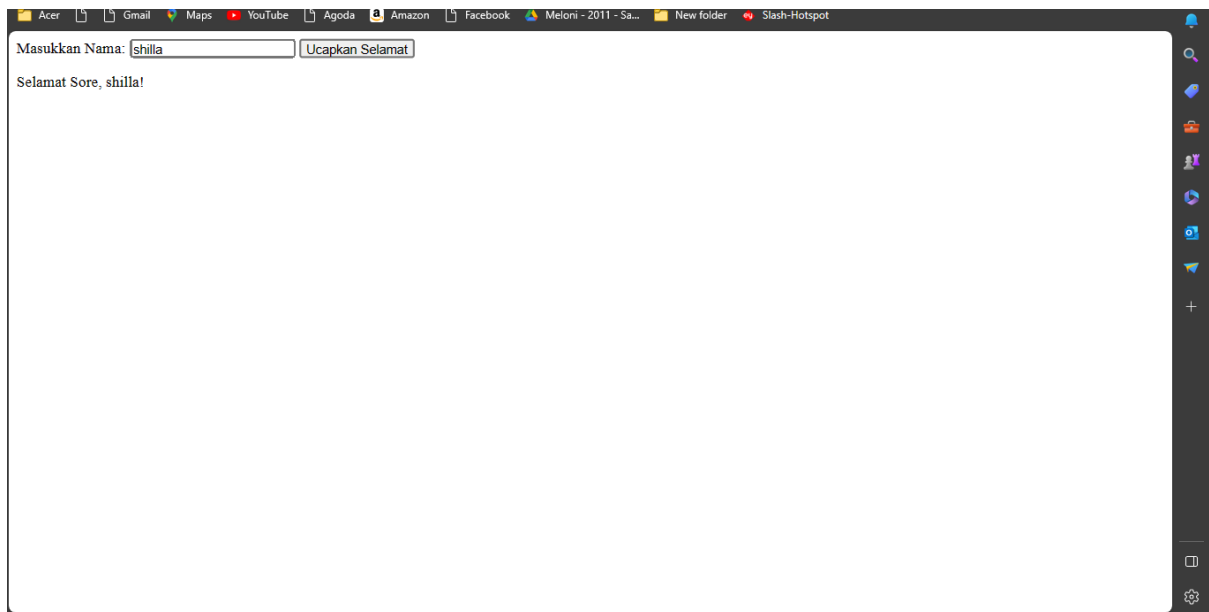
<script>
    function ucapkanSelamat() {
        const inputNama = document.getElementById("nama").value;
        const waktuSekarang = new Date();
        const jam = waktuSekarang.getHours();

        let ucapan = "";

        if (jam >= 1 && jam < 11) {
            ucapan = "Selamat Pagi";
        } else if (jam >= 11 && jam < 14) {
            ucapan = "Selamat Siang";
        } else if (jam >= 14 && jam < 19) {
            ucapan = "Selamat Sore";
        } else if (jam >= 19 && jam < 24){
            ucapan = "Selamat Malam";
        }

        // Tampilkan ucapan dengan nama
        const outputUcapan = document.getElementById("ucapan");
        outputUcapan.textContent = `${ucapan}, ${inputNama}!`;
    }
</script>

</body>
</html>
```



Jawaban No.4

```
<!DOCTYPE html>
<html lang="en">
<head>
  <meta charset="UTF-8">
  <meta name="viewport" content="width=device-width, initial-scale=1.0">
  <title>opp</title>
</head>
<body>
  <script>
    const hotel1 = {
      name: "hotel",
      category: "hotel sengigi",
      phrase: () => console.log("hotel lombok raya!"),
    }

    const alamat = {
      name: "alamat",
      category: "hotel",
      location: () => console.log("jalan raya mataram sengigi!"),
    }

    const jumlah_kamar = {
      name: "jumlah kamar",
      category: "kamar",
      displayInfo: () => console.log("200 kamar!"),
    }

    const fasilitasnya = {
      name: "fasilitasnya",
      type: "hotel senggigi",
    }
  </script>

```

```

        describeFacilities: () => console.log("kasur ac tv wc kolam"),
    }

    const klasifikasi_hotel = {
        name: "klasifikas",
        type: "hotel senggigi",
        describeClassification: () => console.log("hotel mewah!"),
    }

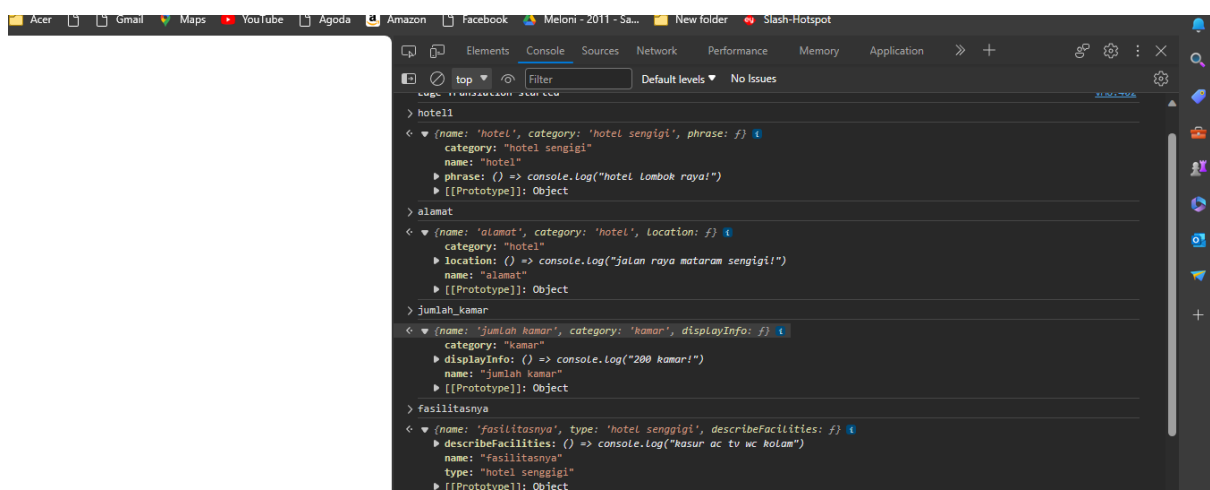
    const booking = {
        name: "booking",
        type: "online",
        confirmBooking: () => console.log("selamat anda telah membooking
hotel"),
    }

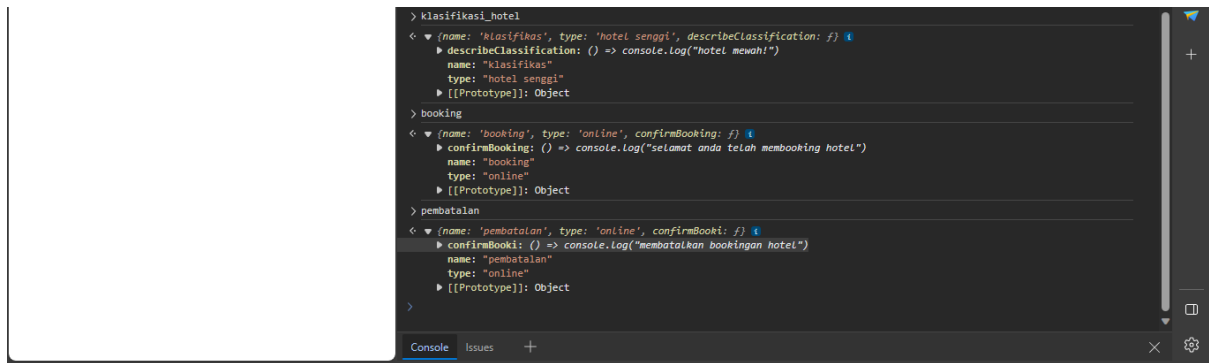
    const pembatalan = {
        name: "pembatalan",
        type: "online",
        confirmBooki: () => console.log("membatalkan bookingan hotel"),
    }

</script>

</body>
</html>

```





Jawaban No.5

```
<!DOCTYPE html>
<html lang="en">
<head>
  <meta charset="UTF-8">
  <meta name="viewport" content="width=device-width, initial-scale=1.0">
  <title>latihan</title>
</head>
<body>

  <button id="tampiljerapah">tampilkan jerapah</button>
  <button id="tampilkurakura">tampilkan kurakura</button>
  <button id="tampilhiu">tampilkan hiu</button>
  <button id="tampilburung">tampilkan burung</button>
  <img id="gambar" src="">

  <script>
    const btnGambarjerapah = document.getElementById("tampiljerapah");
    const btnGambarkurakura = document.getElementById("tampilkurakura");
    const btnGambarhiu = document.getElementById("tampilhiu");
    const btnGambarburung = document.getElementById("tampilburung");

    function tampiljerapah(){
      let image = document.getElementById("gambar");
      image.src = "jerapah.jpg";
    }

    function tampilkurakura(){
      let image = document.getElementById("gambar");
      image.src = "kura kura.jpg";
    }

    function tampilhiu(){
      let image = document.getElementById("gambar");
      image.src = "hiu.jpg";
    }
  </script>
</body>
</html>
```

```

    }

    function tampilburung(){
        let image = document.getElementById("gambar");
        image.src = "burung.jpg";
    }

    btnGambarjerapah.addEventListener("click", tampiljerapah);
    btnGambarkurakura.addEventListener("click", tampilkurakura);
    btnGambarhiu.addEventListener("click", tampilhiu);
    btnGambarburung.addEventListener("click", tampilburung);

</script>

</body>
</html>

```

tampilkan jerapah | tampilkan kurakura | tampilkan hiu | tampilkan burung



tampilkan jerapah | tampilkan kurakura | tampilkan hiu | tampilkan burung



