


Fancy Supporting the Project?




patreon.com/Captain_Bob




paypal.me/CaptainBobSimulation




REV D: Added "Shoe"				PROJECT			
				Cessna 172 Project Version 3			
				TITLE			
				1-1 Shell Complete Assy			
				1-1-101			
APPROVED	Trevor	7/1/2021	SIZE	CODE	DWG NO	REV	
CHECKED	Literally Everyone	2/9/2021	E		1-1-101	D	
DRAWN	CaptainBobSim	2/9/2021	SCALE	1:1	WEIGHT	SHEET 1/5	



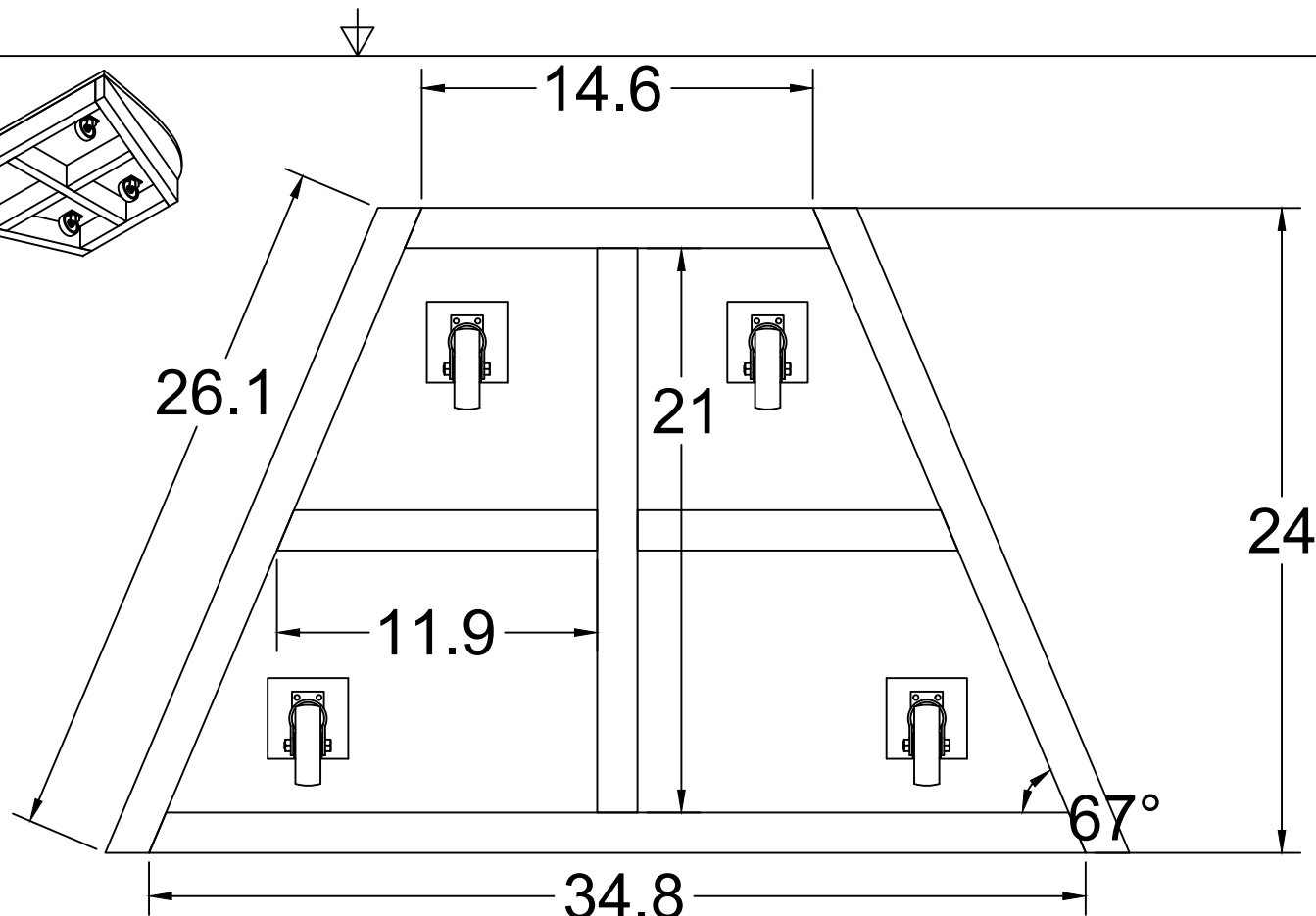
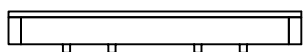
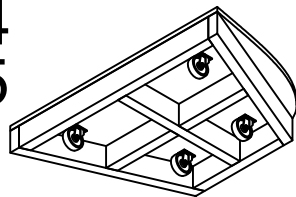
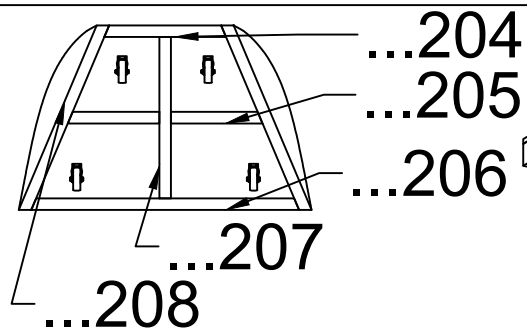
		PROJECT			
		Cessna 172 Project Version 3			
		TITLE			
		1-1 Shell Complete Assy			
		Rib 2 and Stringer Profiles			
APPROVED		SIZE	CODE	DWG NO	REV
CHECKED CBS		2/9/2021	E	1-1-1__	C
DRAWN CaptainBobSim		SCALE 1:1		WEIGHT	SHEET 2/5



		PROJECT			
		Cessna 172 Project Version 3			
		TITLE			
		1-1 Shell Complete Assy			
		1-1-103 Back Rib			
APPROVED		SIZE	CODE	DWG NO	REV
CHECKED	CBS	E		1-1-103	D
DRAWN	CaptainBobSim	2/9/2021	SCALE 1:1	WEIGHT	SHEET 3/5

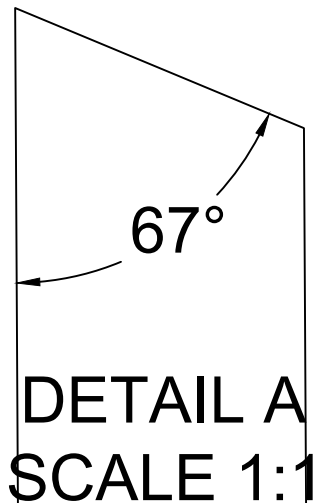


		PROJECT			
		Cessna 172 Project Version 3			
		TITLE			
		1-1 Shell Complete Assy			
		Bottom Profile Base Ply			
APPROVED		SIZE	CODE	DWG NO	REV
CHECKED	CBS	2/9/2021	E	1-1-209	B
DRAWN	Captan@asin Captan@asin		2/9/2021	SCALE 1:1	WEIGHT
					SHEET 4/5



Set saw to 33°

All angles are either 67 or 90 degrees



ALL DIM ARE IN INCHES		PROJECT Cessna 172 Project Version 3			
		TITLE 1-1 Shell Complete Assy Bottom Floor Cutlist			
APPROVED Trevor	3/16/2021	SIZE	CODE	DWG NO	REV
CHECKED CBS	2/9/2021	A		1-1-200	B
DRAWN CaptainBobSim	2/9/2021	SCALE 1:30		WEIGHT	SHEET 5/5