

Report:

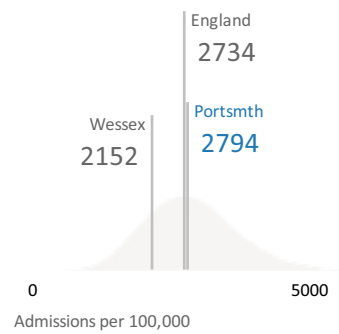
Admission episodes for
alcohol-related conditions

Male

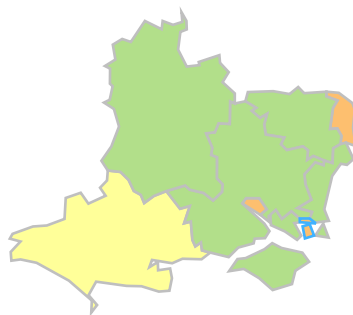
Wessex CCGs




Distribution in England



Wessex CCGs



Portsmouth



Portsmouth

2,794 admissions per 100,000

2,284 males per year

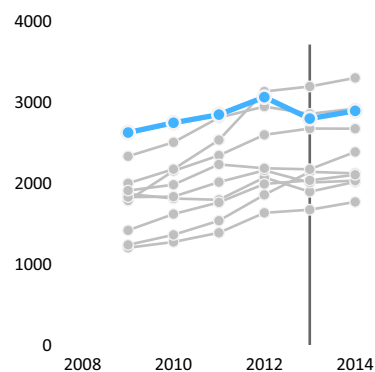


Ranked 114 out of 209 English CCGs

Admissions per 100,000

| | | |
|------------|------|--|
| Dorset | 2671 | |
| Frhm Gspt | 1892 | |
| Isle Wght | 1669 | |
| NE Hnt Frn | 2853 | |
| N Hants | 2137 | |
| Portsmouth | 2794 | |
| SE Hants | 2005 | |
| Soton | 3190 | |
| W Hants | 2032 | |
| Wiltshire | 2168 | |

Admissions per 100,000



This app was built by nquirminds (<http://nqminds.com>)



nquirminds

UNIVERSITY OF
Southampton

The data was sourced from Fingertips profile tools. Crown copyright © 2016. Fingertips was designed and developed by the Fingertips team at Public Health England. Available at <http://fingertips.phe.org.uk> (<http://fingertips.phe.org.uk>)