



CITY

All

Month Na...

- ☐ January
- ☐ February
- ☐ March
- ☐ April
- ☐ May
- ☐ June
- ☐ July

Day

- ☐ Friday
- ☐ Monday
- ☐ Saturday
- ☐ Sunday
- ☐ Thursday
- ☐ Tuesday
- ☐ Wednesday

SALES DASHBOARD

2019



Product

All



34,492.04K

REVENUE



209.08K

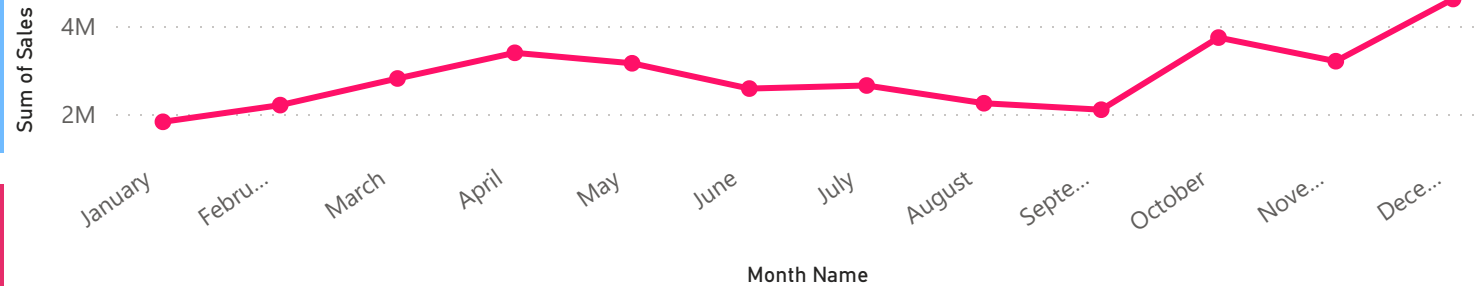
SALES QTY



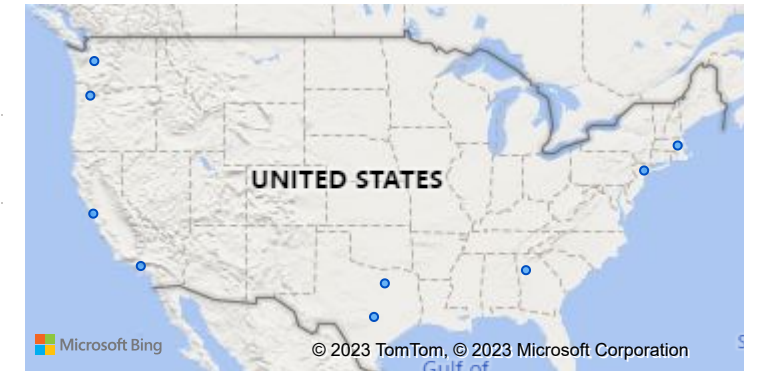
58.83

PROFIT MARGIN

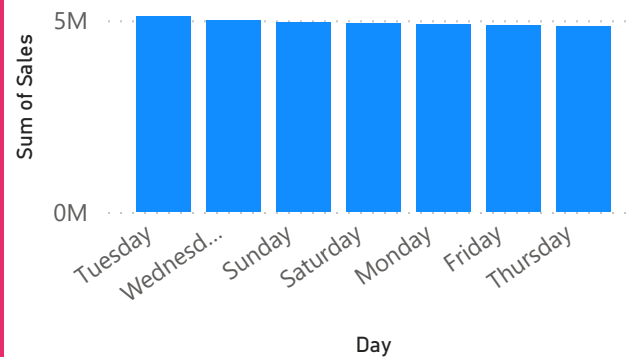
Sales by Month



Top 5 Cities by Sales



Weekly Sales Dustribution by Weekday



Top 5 Products by Sales Count



TOP 5 BEST SELLING PRODUCTS

