

SALES ANALYSIS | AMAZON PRODUCTS



\$2.2M

YTD Sales

\$811.09K

QTD Sales

\$19.42M

YTD Reviews

\$27.75K

YTP Product Sold

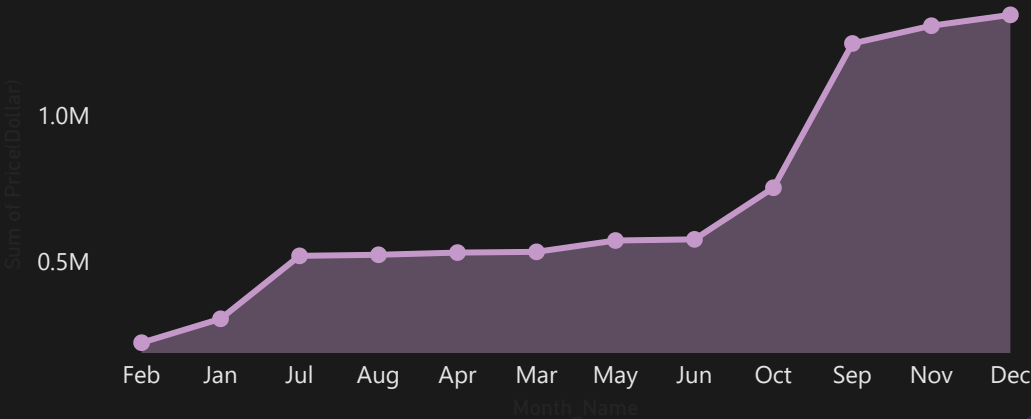
Product Cate...

All

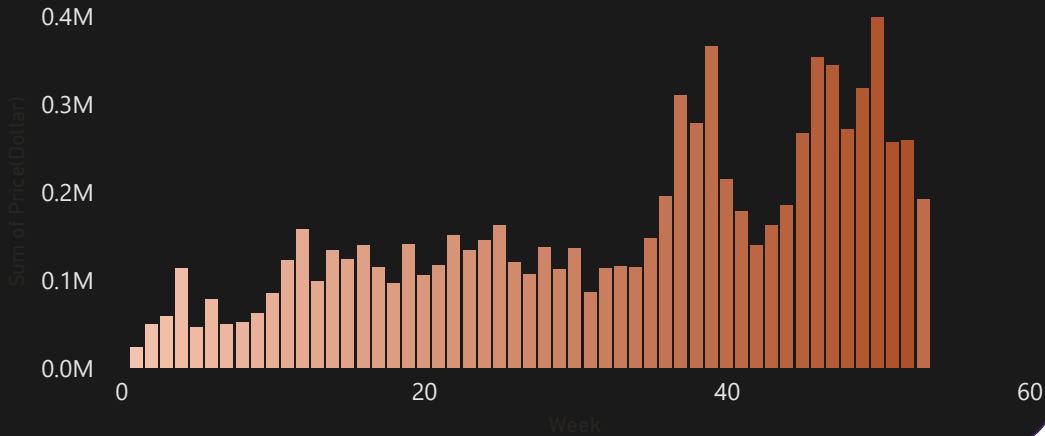
Qtr

All

Sales By Month



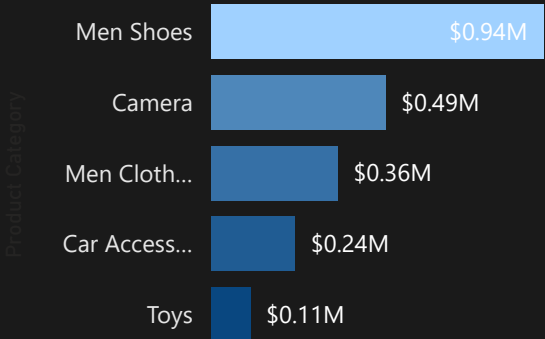
Sales by Week



Sales by Product Category

Product Category	% YTD Sales	QTD Sales	YTD Sales
Men Shoes	43.18%	\$325,090	\$940,266.0
Camera	22.62%	\$188,381	\$492,521.0
Men Clothes	16.42%	\$136,700	\$357,644.0
Car Accessories	10.90%	\$91,359	\$237,290.0
Toys	5.09%	\$30,382	\$110,839.0
Mobile & Accessories	1.80%	\$39,178	\$39,178.0
Total	100.00%	\$811,090	\$2,177,738.0

Top 5 Products by YTD Sales



Top 5 Products by YTD Reviews

