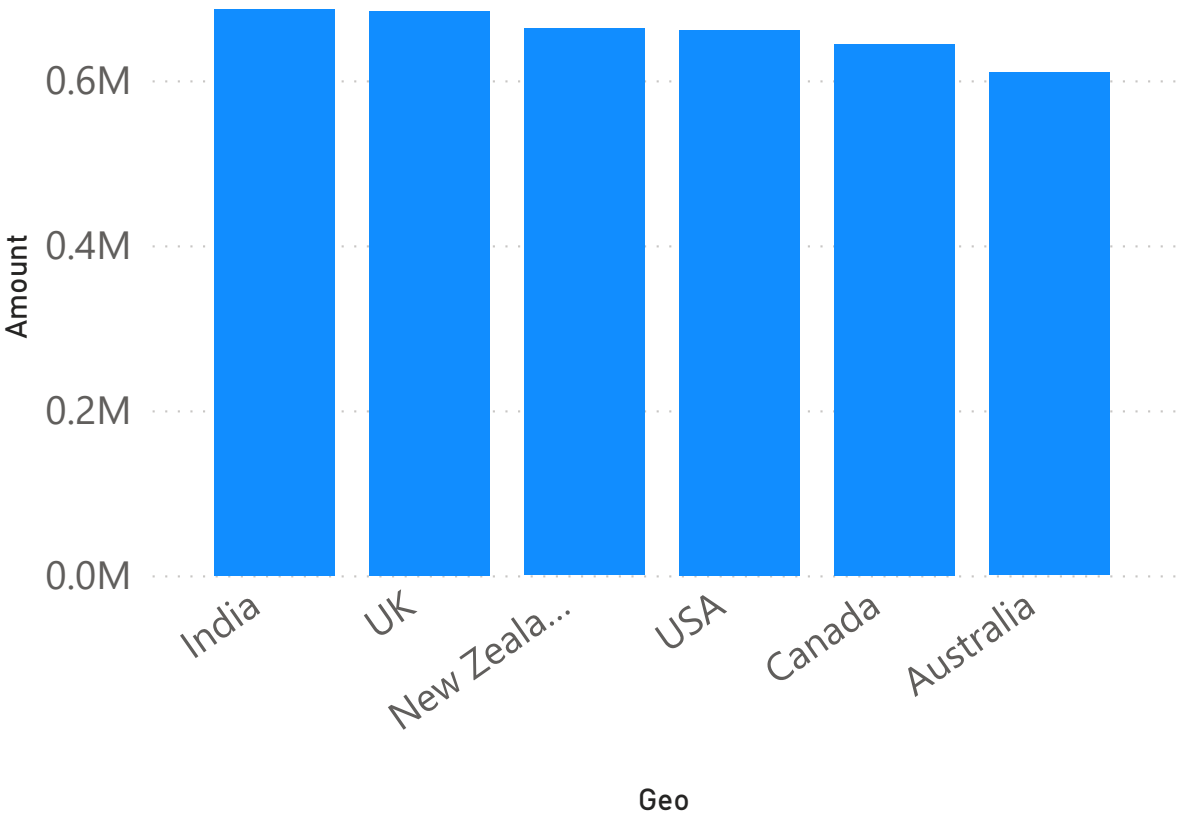
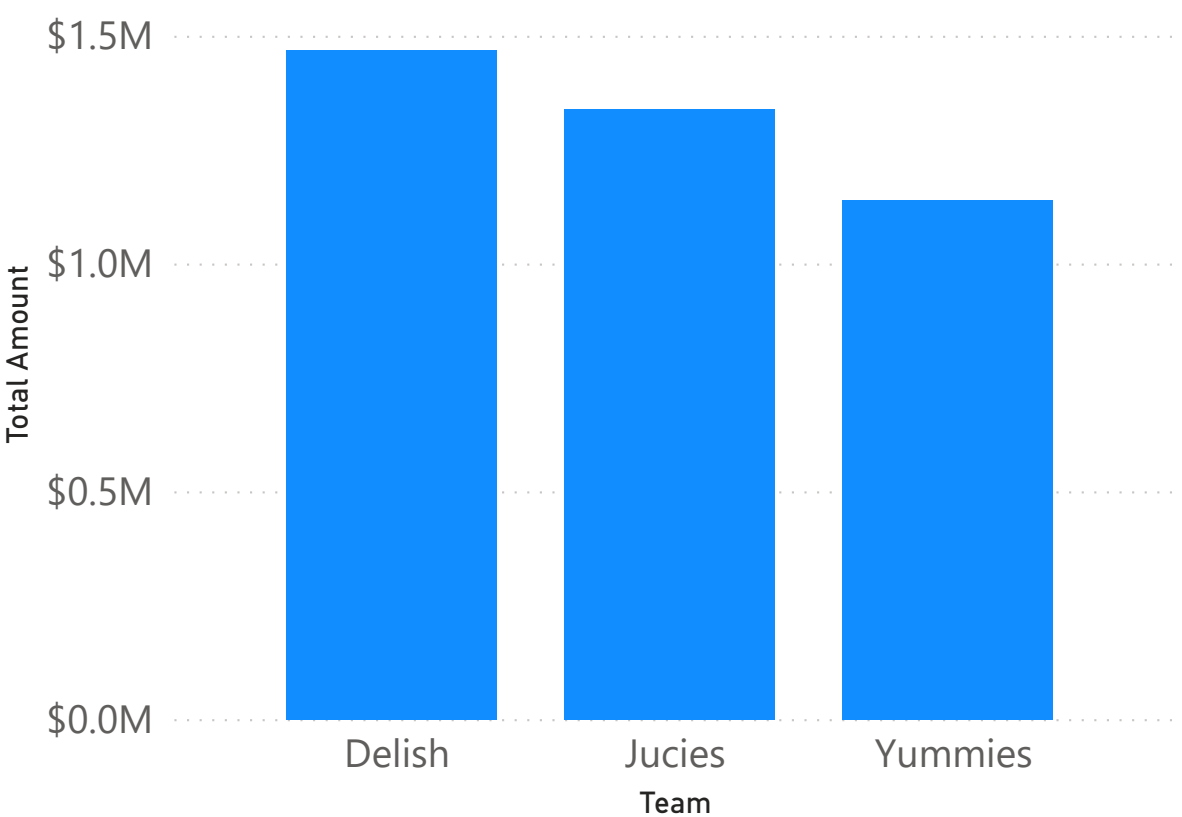


Amount by Geo



Total Amount by Team



Category

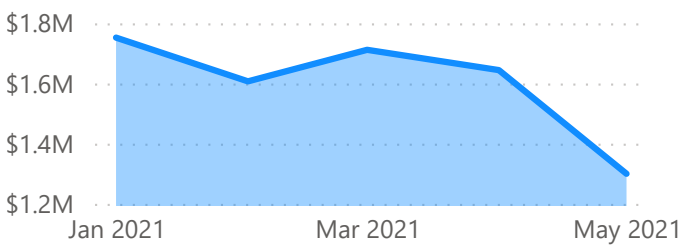
- Bars
- Bites
- Other



YTD Sales Dashboard

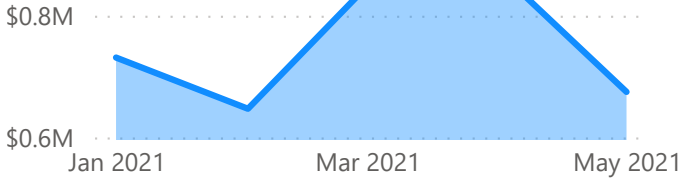
\$8.0M

Total Amount



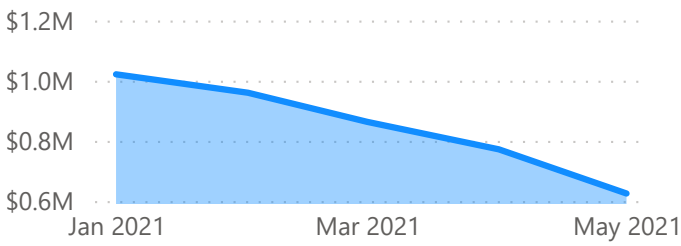
\$3.8M

Total Cost



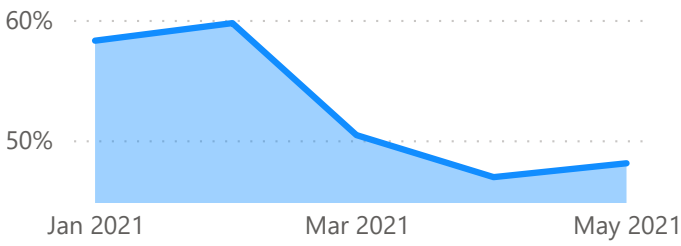
\$4.2M












Total Profit



52.9%

Profit %



Sales person	Picture	Total Profit	Profit %	?
Andria Kimpton		\$247,723	53.9%	✓
Barr Faughny		\$164,420	47.4%	✗
Beverie Moffet		\$194,546	49.9%	✗
Brien Boise		\$231,335	57.3%	✓
Ches Bonnell		\$221,846	51.4%	✓
Curtice Advani		\$230,662	62.4%	✓
Dennison Crosswaite		\$196,234	47.3%	✗
Dotty Strutley		\$214,186	54.5%	✓
Gigi Bohling		\$229,884	55.1%	✓
Gunar Cockshoot		\$198,555	50.0%	✗
Husein Augar		\$243,231	54.4%	✓

Team

- ☐ Delish
- ☐ Jucies
- ☐ Yummies

Product	Total Amount	Profit
50% Dark Bites	\$339,073	✗
70% Dark Bites	\$369,810	✓
85% Dark Bars	\$369,705	✗
99% Dark & Pure	\$392,735	✓
After Nines	\$386,281	✗
Almond Choco	\$322,462	✓
Baker's Choco Chips	\$316,715	✗
Caramel Stuffed Bars	\$400,253	✓
Choco Coated Almonds	\$378,742	✓
Drinking Coco	\$392,175	✗
Eclairs	\$311,206	✗
Fruit & Nut Bars	\$399,343	✓
Manuka Honey Choco	\$404,544	✓
Milk Bars	\$352,009	✓
Mint Chip Choco	\$335,041	✓
Orange Choco	\$372,295	✓
Organic Choco Syrup	\$391,111	✗
Peanut Butter Cubes	\$377,972	✓
Raspberry Choco	\$300,594	✓
Smooth Sliky Salty	\$386,610	✓