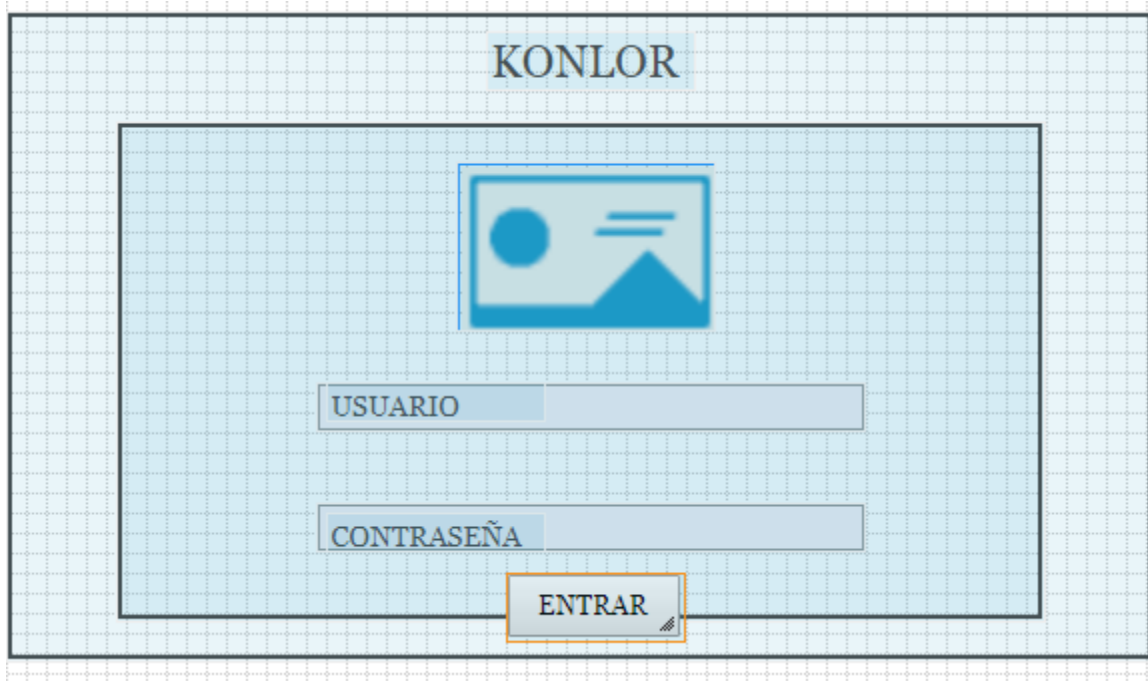


Nombres: Cesar David Chacón 506161018

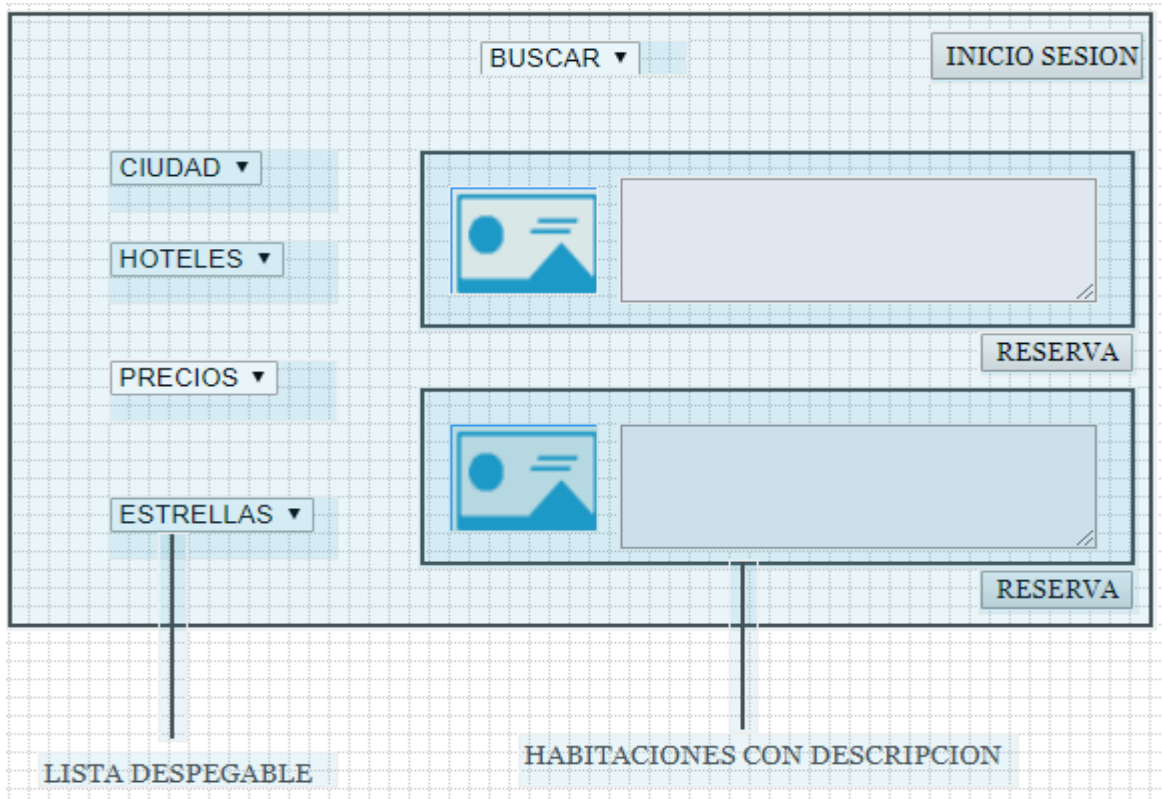
Brayan Baron 506151074

- Inicio de Usuario



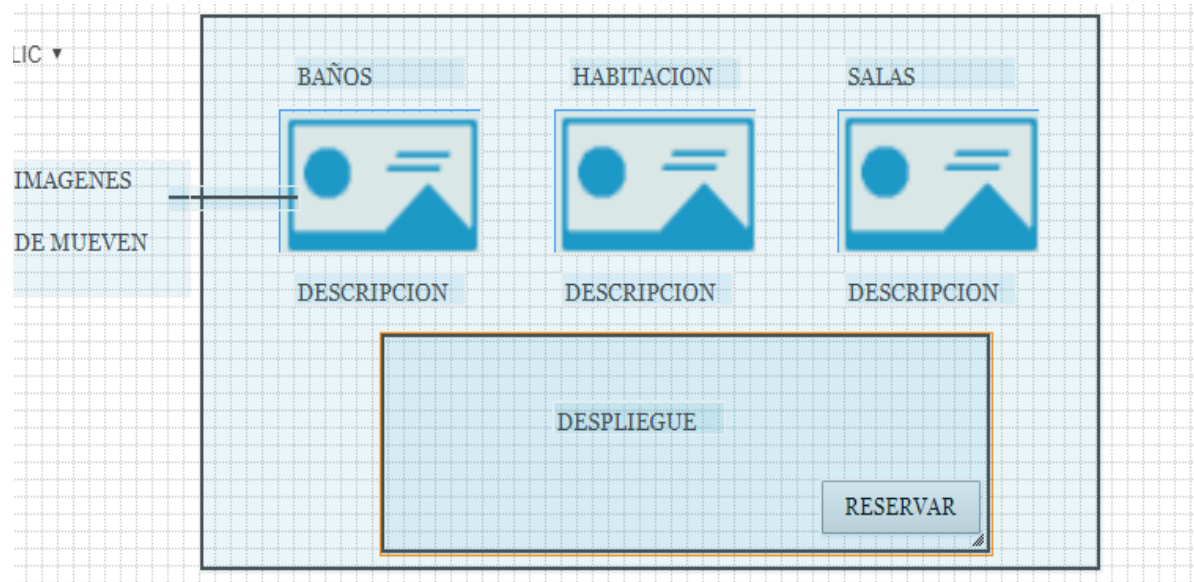
The login form is titled "KONLOR" and is set against a light blue grid background. It features a central image placeholder icon. Below the icon are two input fields: "USUARIO" and "CONTRASEÑA". At the bottom of the form is a button labeled "ENTRAR".

- Como se visualizaria la pagina



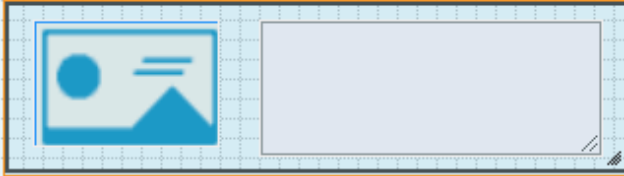
The main page layout includes a top navigation bar with a "BUSCAR" dropdown menu and an "INICIO SESION" button. On the left side, there is a vertical list of filters: "CIUDAD", "HOTELES", "PRECIOS", and "ESTRELLAS", each with a dropdown arrow. The main content area contains two identical card elements. Each card has an image placeholder icon on the left and a large rectangular area on the right. Below each card is a "RESERVA" button. At the bottom of the page, there are two labels: "LISTA DESPEGABLE" and "HABITACIONES CON DESCRIPCION", each connected to the filter list and the card content area respectively by a vertical line.

- descripción detallada de la habitacion



FORMULARIO DE PAGO

INGRESAR



ENTRADA

SALIDA

HABITACIONES

PRECIO

TARJETA ▼

EXPEDICION FECHA

CODIGO SEGURIDAD

PAGAR

TIENE QUE ESTAR LOGUEADO
PARA PAGAR

FORMULARIO DE RESERVAS

CIUDAD ▼

INGRESAR

ENTRADA

SALIDA

HABITACIONES

ADULTOS

NIÑOS

texto

texto

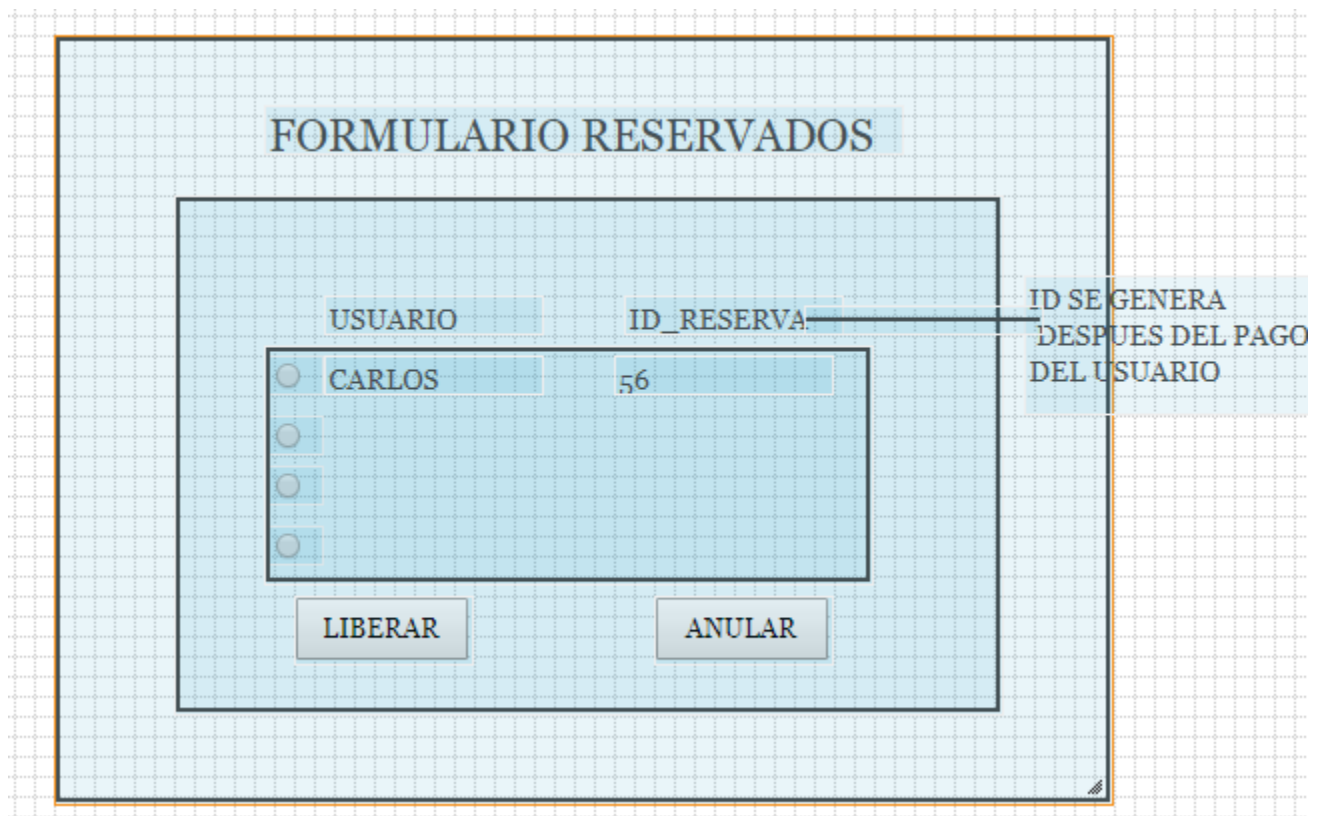
texto

CONFIRMAR

- interfaz de administrador



A login form for an administrator interface. It features a blue header bar with a small blue dot on the left. Below the header is a light blue rectangular area containing a blue icon of a monitor with a pie chart and a bar chart. Underneath the icon are two text input fields: the first is labeled 'USUARIO' and the second is labeled 'CONTRASEÑA'. Below these fields is a blue button labeled 'ENTRAR'.



A form titled 'FORMULARIO RESERVADOS' (Reserved Form). It contains a table with two columns: 'USUARIO' and 'ID_RESERVA'. The first row shows 'CARLOS' and '56'. Below the table are two buttons: 'LIBERAR' and 'ANULAR'. A callout box on the right explains that the ID is generated after payment by the user.

USUARIO	ID_RESERVA
CARLOS	56

LIBERAR ANULAR

ID SE GENERA DESPUES DEL PAGO DEL USUARIO

