



## Formação Power BI Analyst

Desafio de Projeto da DIO - Brayan Cruz

### Sales Report

Selecione a data

01/09/2013

01/12/2014



118,73 Mi

Total de Vendas

1,13 Mi

Unidades Vendidas

9,21 Mi

Soma de Discounts

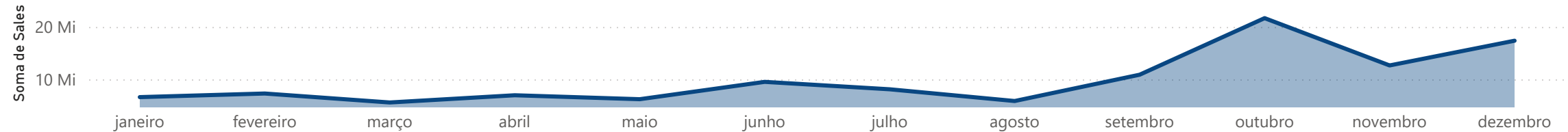
9,21 Mi

Soma de Discounts

101,83 Mi

Soma de COGS

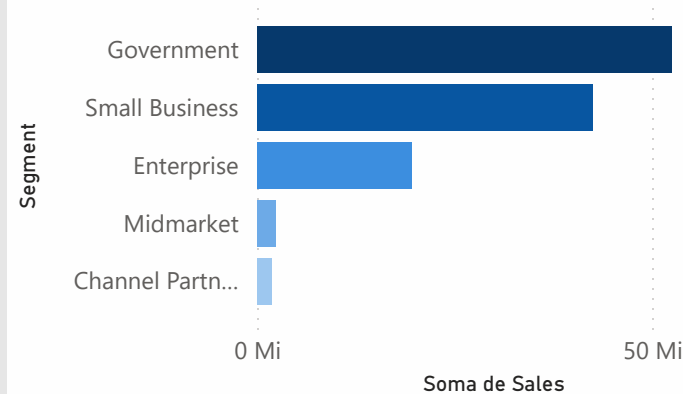
#### Soma de Sales por Mês



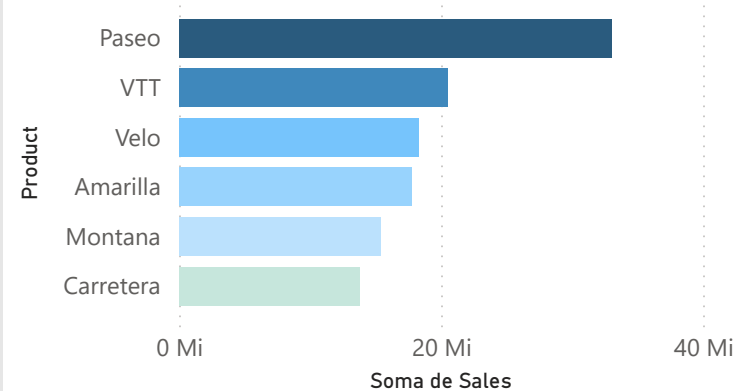
#### Sales x Segment

Bar Chart

Pie Chart




#### Sales x Produto



#### Sales x Country

Tremap...

Map Chart

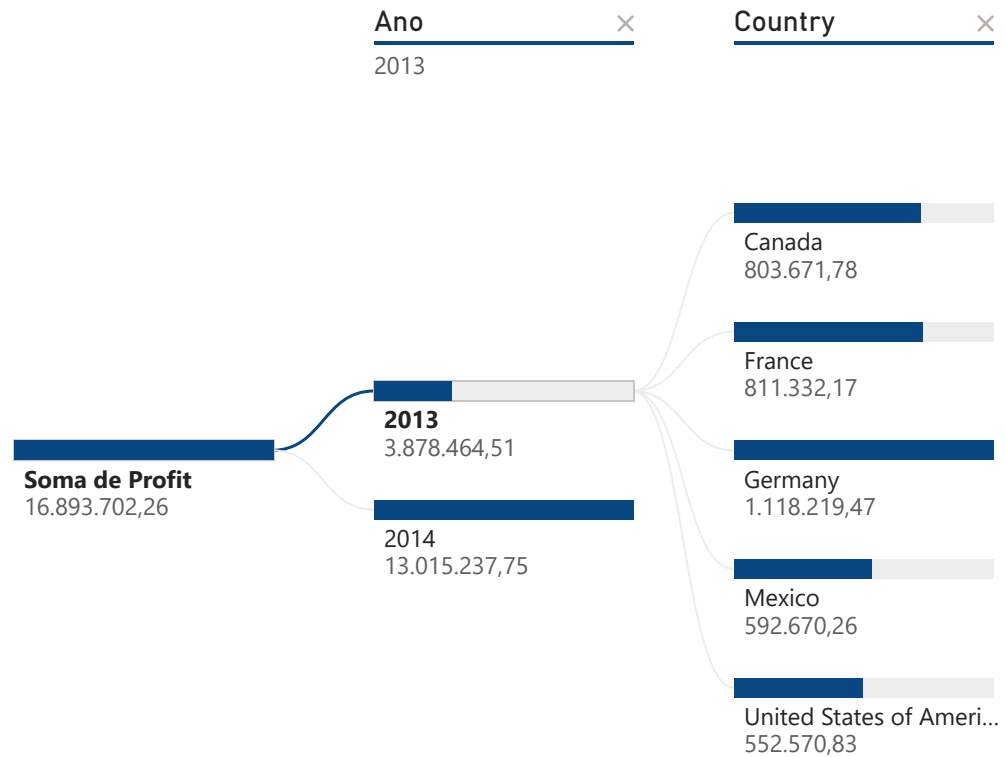




## Report de Lucro Detalhado

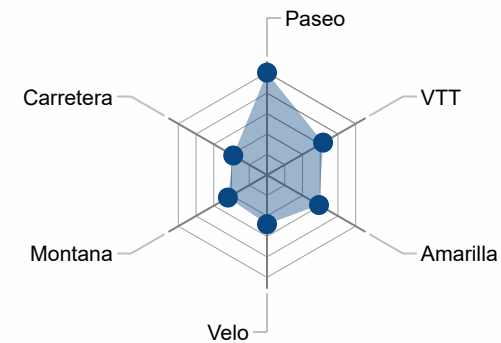
2013

2014



### Soma de Profit por Product

Axis ● Soma de Profit



### Soma de Profit por Segment

Government

Small Busi...

Chan...

### Soma de Profit por Trimestre

● Aumentar ● Diminuir ● Total

