
















					Pillar	
			Requirements		Behavior	Structure
	Concept		<div> <b>req</b> Concept Requirements</div>	<div><div> <b>uc</b> Use Cases</div><div> <b>act</b> Use Case Function #1</div></div>	<div><div> <b>bdd</b> Feature Domain</div><div> <b>bdd</b> Feature Context</div></div>	
Abstraction Level	Logical		<div> <b>req</b> Logical Requirements</div>	<div><div> <b>act</b> Functional Boundary Behavior</div><div> <b>stm</b> Logical States</div></div>	<div><div> <b>bdd</b> Logical Structure</div><div> <b>ibd</b> Logical Boundary</div></div>	
	Technology		<div> <b>req</b> Technology Requirements</div>	<div><div> <b>act</b> Detailed Behavior</div><div> <b>sd</b> Feature Event Flow</div></div>	<div><div> <b>bdd</b> Technology Structure</div><div> <b>ibd</b> Technology Boundary</div></div>	