



# Sales Report



118,73 Mi

Total de Vendas

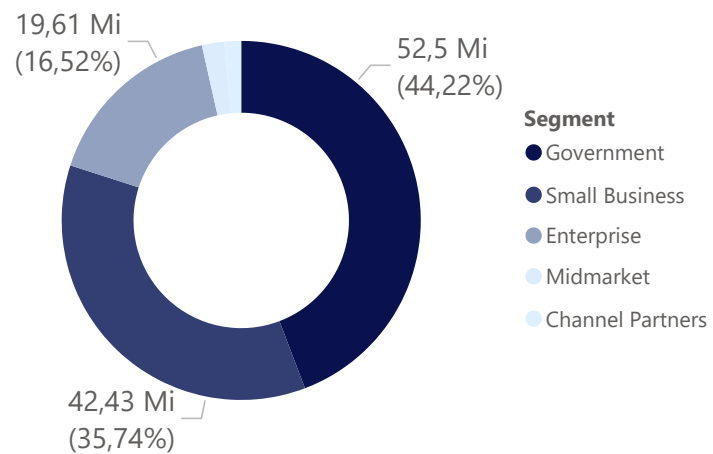
1,13 Mi

Unidades Vendidas

Visão Segmento

Visão Produto

## Sales x Segment



### Segment

- Government
- Small Business
- Enterprise
- Midmarket
- Channel Partners

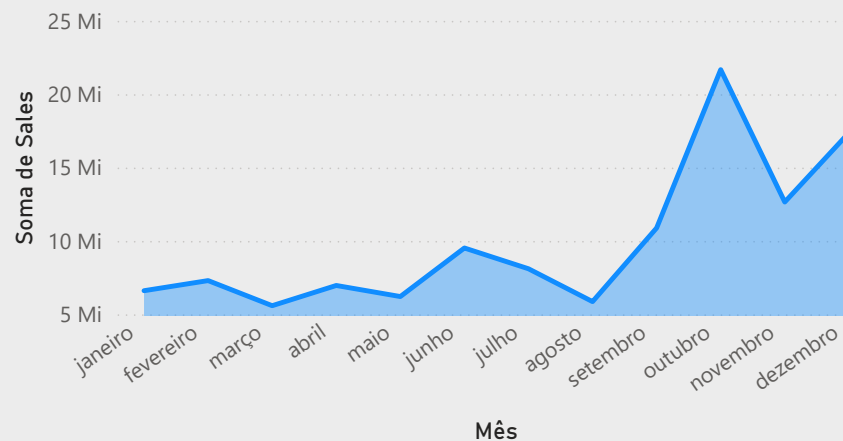
## Selecione a data

01/09/2013

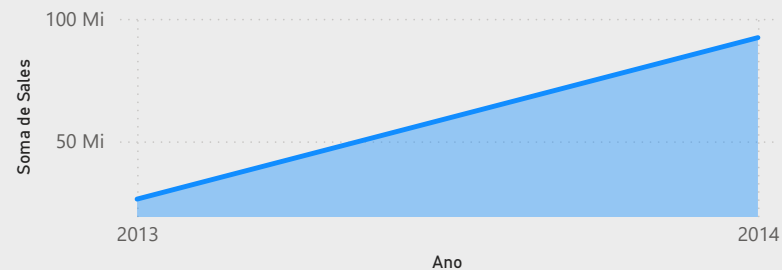
01/12/2014



## Vendas por Período



## Soma de Sales por Ano

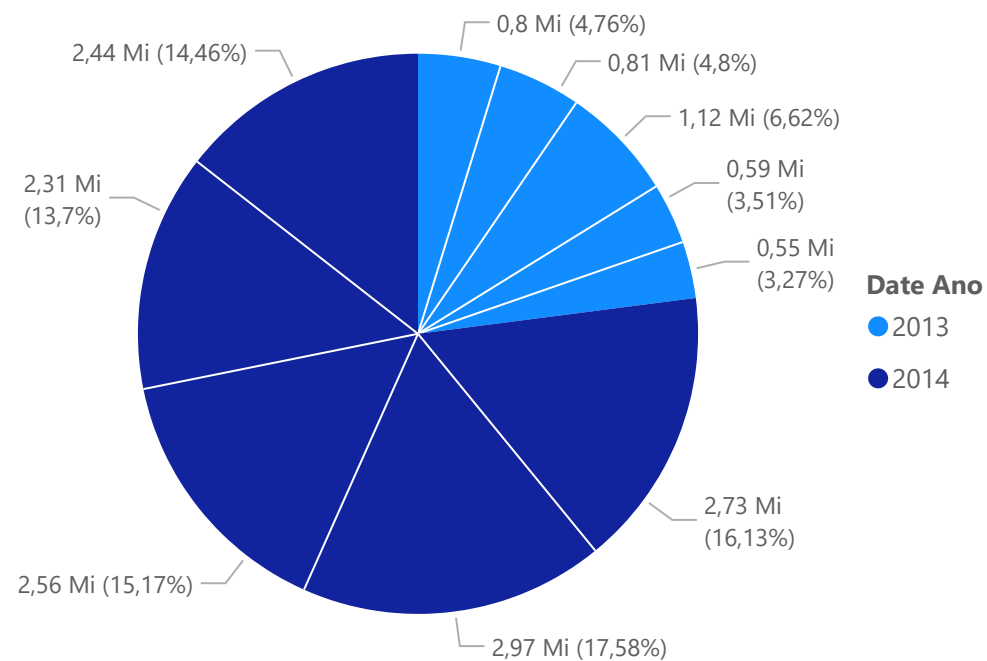


# Report de Lucro Detalhado

2013

2014

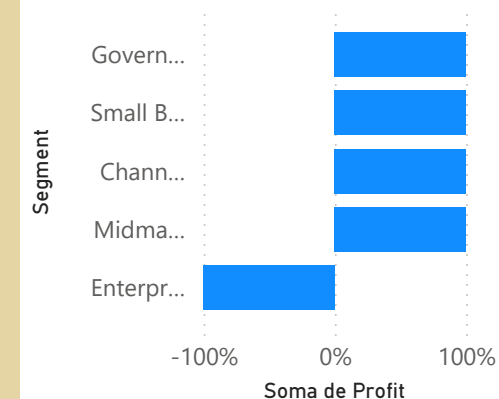
### Soma de Profit por Ano e Country



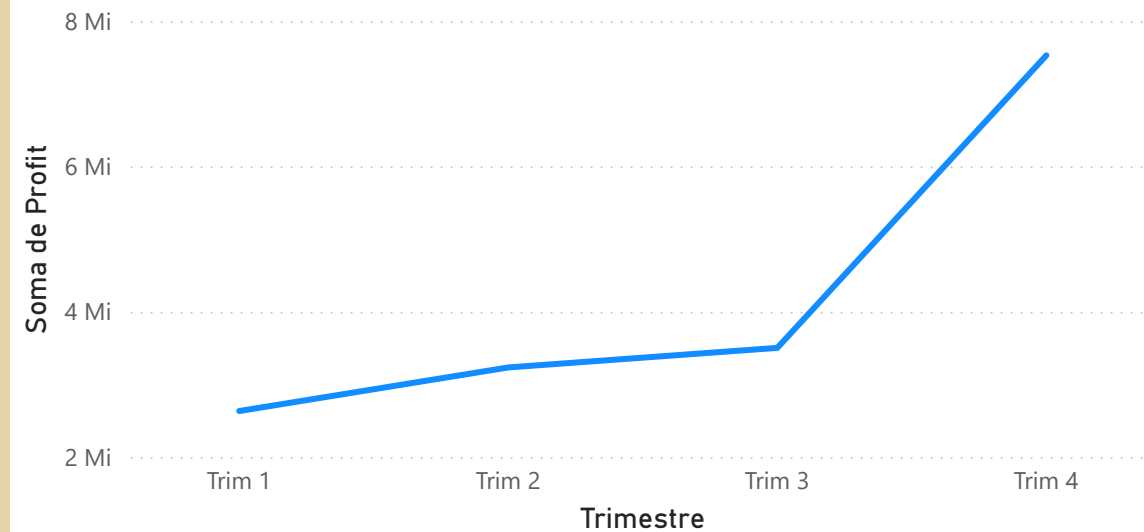
Para ver este visual personalizado, adicione-o a este relatório primeiro:

RadarChart1446119667547 [Ver detalhes](#)

### Soma de Profit por Segment

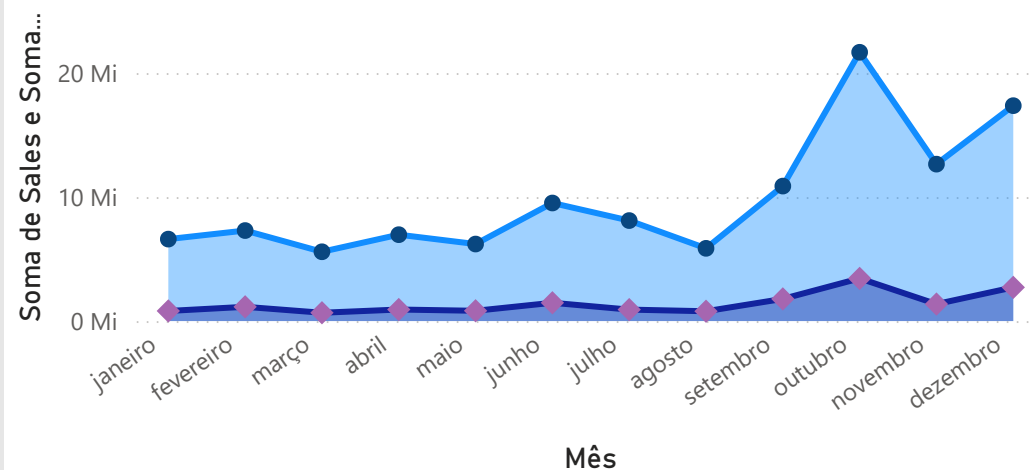


### Soma de Profit por Trimestre



## Vendas por Período

● Soma de Sales ◆ Soma de Profit



Trimestre	2013	2014	Total
Trim 4	3.114.861,48	4.412.352,02	7.527.213,50
Trim 3	763.603,03	2.738.064,34	3.501.667,37
Trim 2		3.232.378,45	3.232.378,45
Trim 1		2.632.442,94	2.632.442,94
Total	3.878.464,51	13.015.237,75	16.893.702,26

## Vendas e Gross x Período

● Soma de Sales ● Soma de Gross Sales

