

# Climate Change Visualisation

Quarter

All

Month


All

Year


All

Continent


All

 **14.94**


Average Temperature °C

 **49.77**


Average Wind Speed km/h

 **25.08**


Average Wind Speed km/h

 **4.12**

Highest Sea Level Rise mm

 **49.88**

Average Precipitation mm

 **400.22**

Average CO2 Emissions ppm

