

← RELIANCE

2020

2021

2022

2023

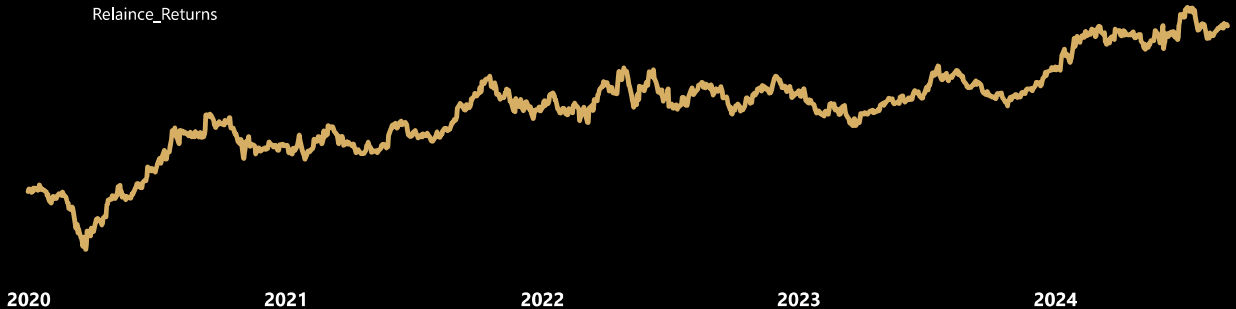
2024

RELIANCE

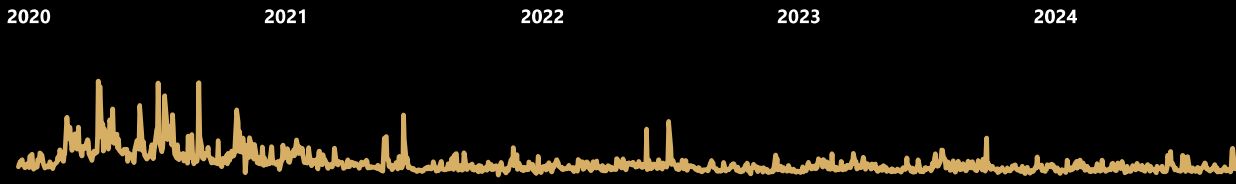
118.94%

Relaince_Returns

PRICE
3,000
2,000
1,000



Volume
50M
0M



3,217.60

High

800.64


Low

9.90M

Average of Volume

Financials

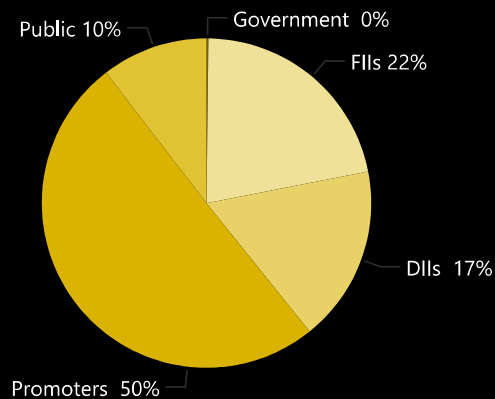
2022 2023 2024



Fundamentals

Parameters	Value
Trailing P/E	29.94
Total Debt/Equity (mrq)	37.39%
Total Cash (mrq)	2.03T
Revenue (ttm)	9.25T
Profit Margin	7.43%
Price/Sales (ttm)	2.22
Price/Book (mrq)	2.59
Net Income Avi to Common (ttm)	687.48B
Market Cap	20.58T
Enterprise Value/Revenue	2.43
Enterprise Value/EBITDA	12.37
Enterprise Value	21.93T
Diluted EPS (ttm)	100.84

Shareholding Pattern



HDFC

ICICI

INFOSYS

TCS

L&T

AXIS BANK

HUL

ITC LTD.

KOTAK
MAHINDRA BANK