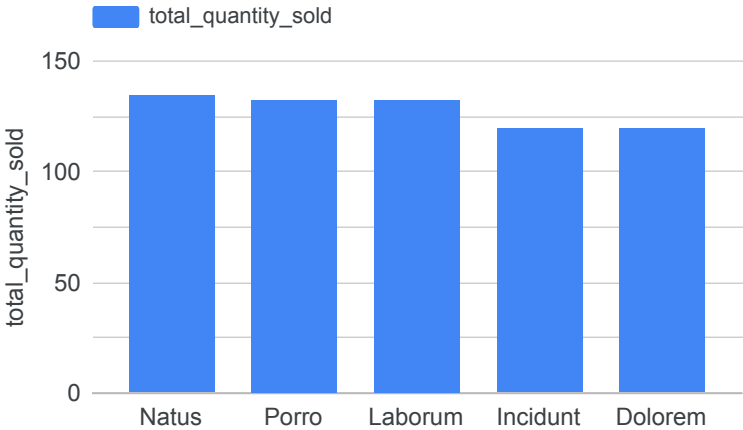
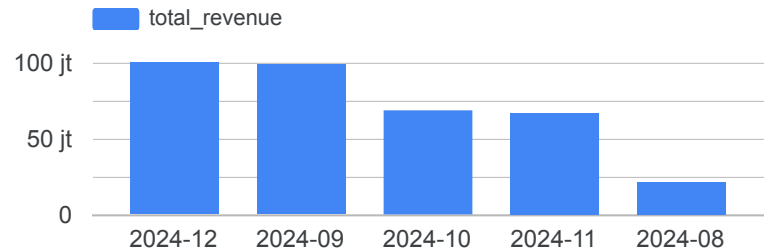


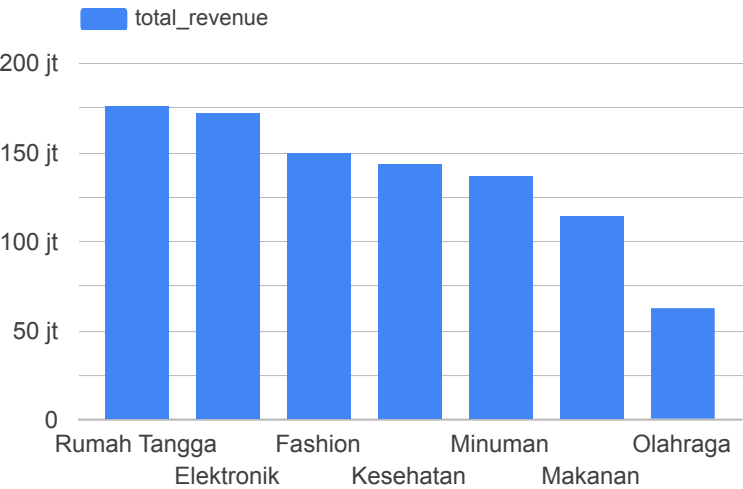
Top 5 Selling Products by Quantity



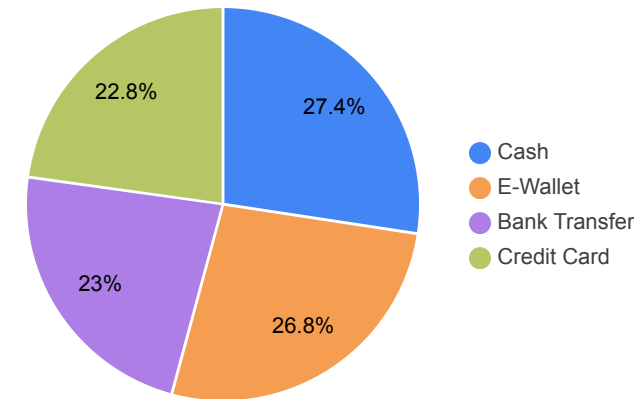
Monthly Sales Trend (for 2024)



Total Revenue by Product Category



Payment Method Distribution



Top 5 Customers by Spending

customer_name		total_spent
1..	Raden Purwanti	14.408.500
2..	Drs. Elvina Simanjuntak	13.251.000
3..	Sarah Pratiwi	13.200.000
4..	Rahayu Pradipta	13.054.000
5..	Drs. Jaga Usada	12.312.000

1 - 5 / 5 < >

Most Popular Product in Each Category

category	product_name	total_q...
1.	Elektronik	Accusantium 150
2.	Fashion	Architecto 117
3.	Kesehatan	Repudiandae 106
4.	Makanan	Laborum 313
5.	Minuman	Natus 134
6.	Olahraga	Culpa 116
7.	Rumah Tan...	Illum 172

1 - 7 / 7 < >

Manager Performance by Revenue

	manager_name	total_revenue
1.	R.A. Yani Utami	79.722.000
2.	Vivi Halimah	62.771.000
3.	Lidya Suwarno	60.580.000
4.	Violet Mardhiyah	60.264.500
5.	Bala Sitompul	59.127.000
6.	Puti Shania Susanti	54.504.500
7.	Martani Utama	52.195.000
8.	Wulan Suryono	51.245.000
9.	Ir. Eka Megantara	49.429.500
10.	Tugiman Gunarto	47.859.000
11.	Zelaya Wijayanti	43.938.500
12.	Drs. Rusman Sitompul	42.680.500
13.	Zaenab Marbun	40.390.500
14.	Eva Wahyudin	39.143.000
15.	Sakura Winarsih, S.I....	38.314.000
16.	Drs. Sadina Wibisono	38.231.500
17.	Bagya Habibi	37.786.000
18.	Yani Utami	34.506.000
19.	Putu Wasita	32.483.500
20.	Yuliana Budiyanto	25.782.500

1 - 20 / 20 < >

Average Order Value (AOV)

1.901.907