

FILTER PANEL

Outlet Location Type

All

Outlet Size

All

Outlet Type

All

\$1.20M

TOTAL SALES



\$141

AVG SALES



9K

NO OF ITEAMS



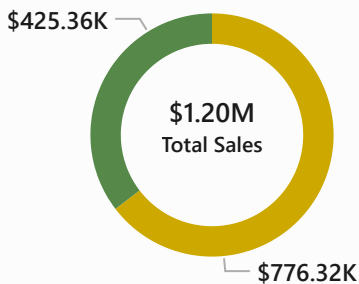
4

AVG RATING



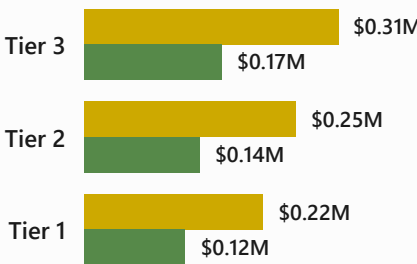
FAT CONTENT

Low Fat Regular

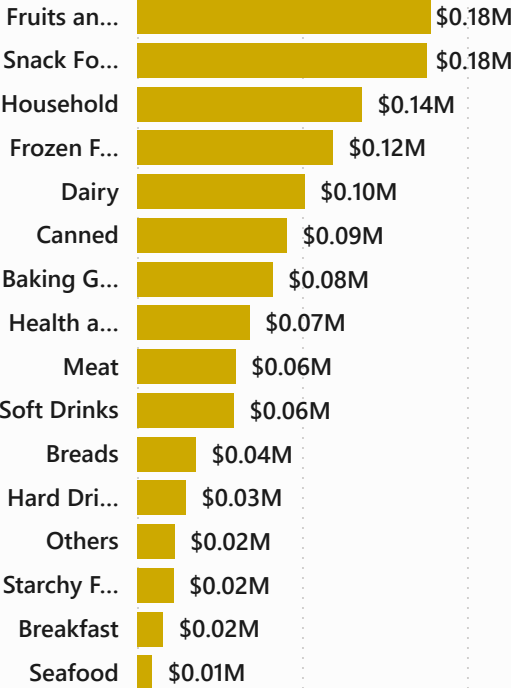


FAT BY OUTLET

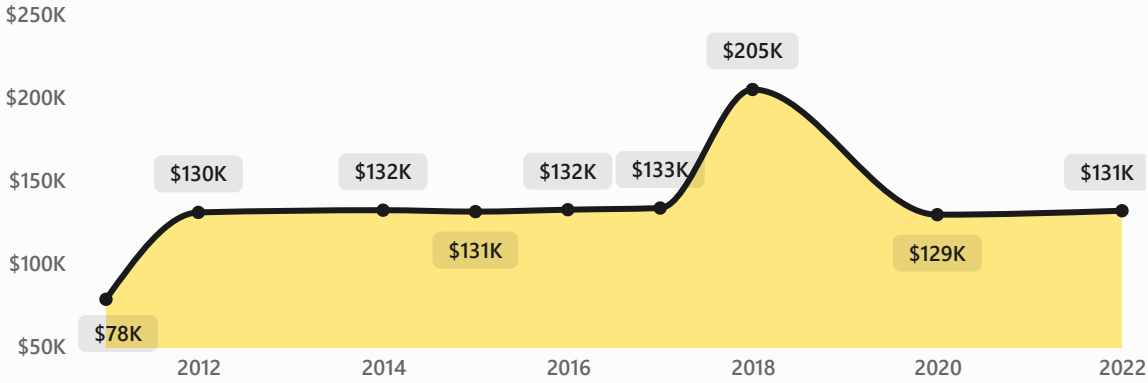
Low Fat Regular



ITEM TYPE

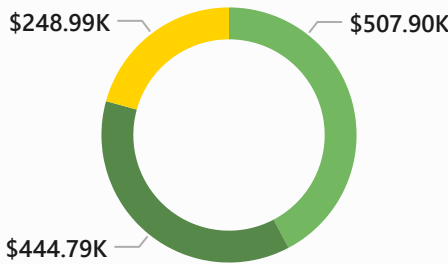


OUTLET ESTABLISHMENT YEAR

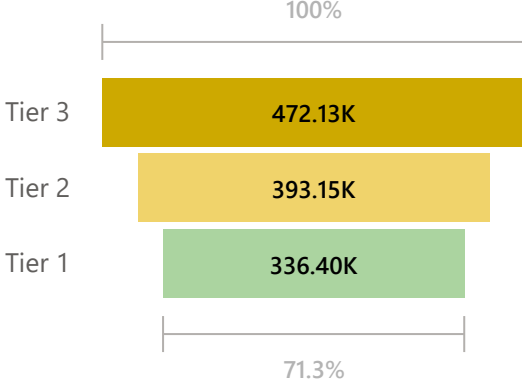


OUTLET SIZE

Medium Small High



OUTLET LOCATION



OUTLET TYPE

Outlet Type	Total Sales	NO OF ITEAMS	Avg Sales	Avg Rating	Item Visibility
Supermarket Type2	\$131.48K	928	\$142	4	0.06
Supermarket Type1	\$787.55K	5577	\$141	4	0.06
Grocery Store	\$151.94K	1083	\$140	4	0.10
Supermarket Type3	\$130.71K	935	\$140	4	0.06