

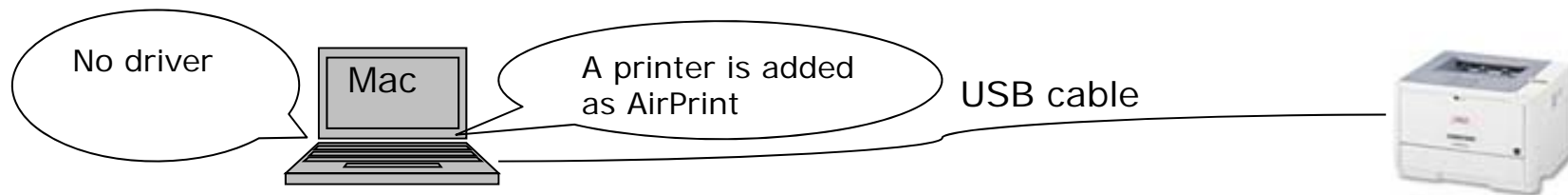
# Inclusion of IPP over USB

Rev.1.0 2015/Jan  
CS team

There are some limitations in the Windows environment by including a new function.

■ A new model includes the function of IPP over USB to run AirPrint 1.4.

- IPP over USB is a function to be used for running AirPrint on a USB printer.
  - ▶ For example, when connecting, by a USB cable, Mac OS X PC without a printer driver preinstalled and a printer with IPP over USB, the printer is added to Mac OS X as AirPrint.
  - ▶ Then, it can be printed on Mac OS X without a printer driver.



■ However, since a problem has occurred by USB printing in the Mac environment, the measures were implemented on the device side.

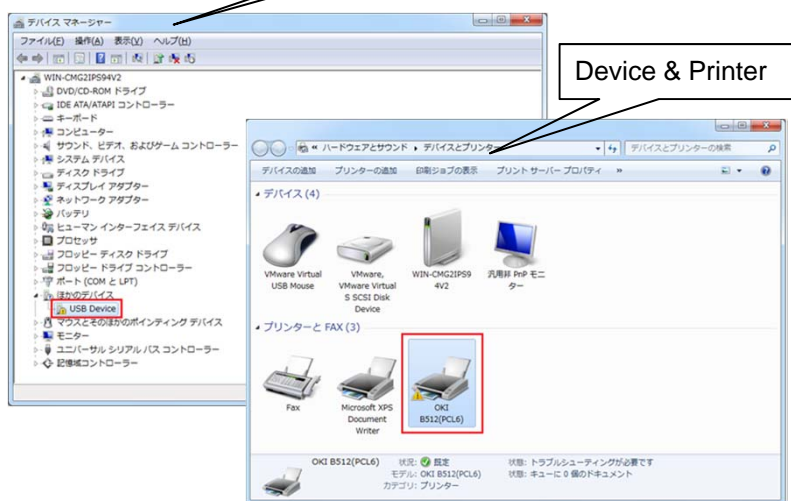
# Operations in the Windows environment -1/2

Rev.1.0 2015/Jan  
CS team

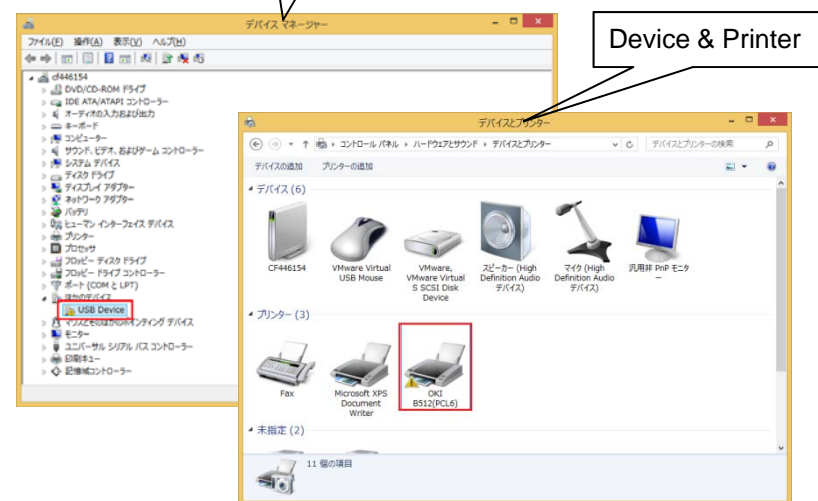
- An unspecified icon or a [!] mark was displayed in a [device and printer] folder by connecting a new model with a USB cable.

- Even though an unspecified icon is left, nothing will be happened but a [!] mark does not disappear.
- The problem does not occur by printing in the Mac environment.

Windows 7



Windows 8.1



- With a need of a special driver for resolving [!] mark, USB IPP driver is provided.
- ▶ The driver is only for an INF file.

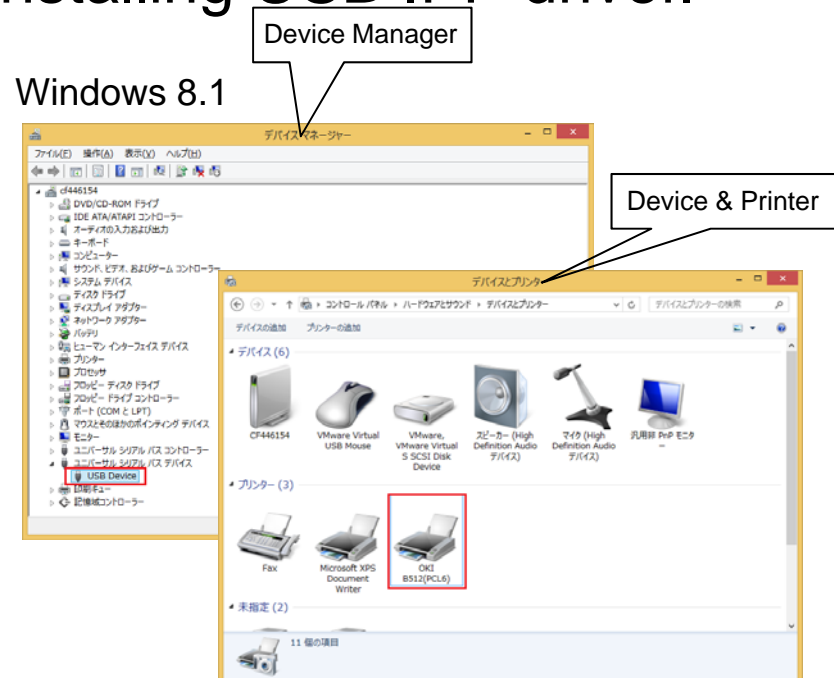
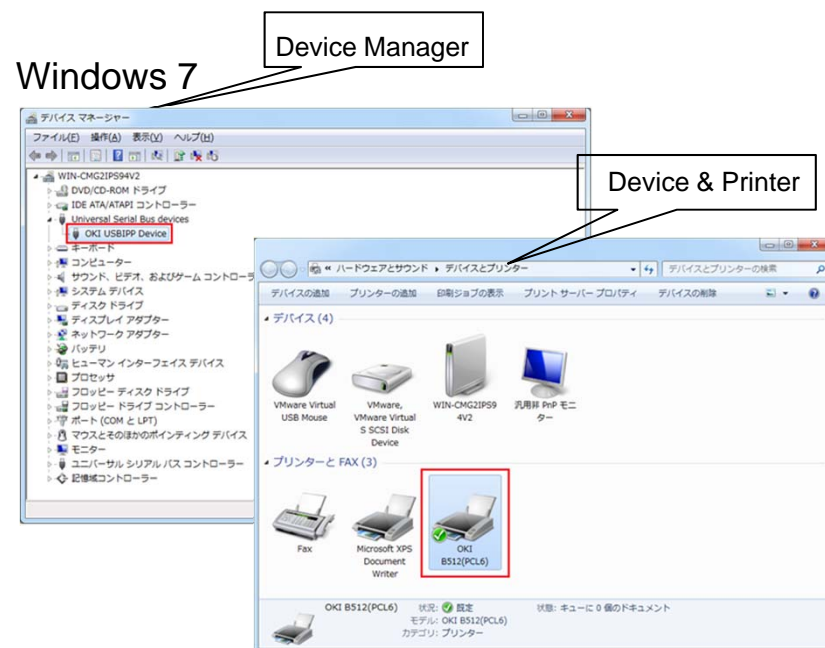
# Operations in the Windows environment -2/2

Rev.1.0 2015/Jan  
CS team

## ■ Target device

● B412, B432, B512, ES4132, ES5112

## ■ A [!] mark is not displayed by installing USB IPP driver.



## ■ Name (Device Manager)

● OKI USBIPP Device (~Win7)

● USB Device (Win8~)

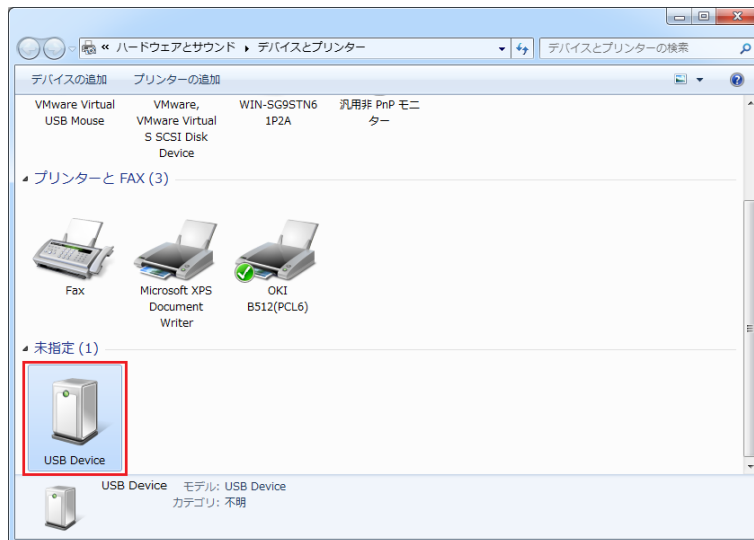
## ■ How to get USB IPP driver

- Case of using attached DVD or downloading from the website
  - ▶ Install USB IPP driver automatically through the setup.
  - ▶ After installing a printer driver and USB IPP driver, connect a PC and the device (model) by a USB cable.
- Case of using Universal driver or Inbox driver
  - ▶ USB IPP driver is available on the website.
  - ▶ Install USB IPP driver by hand.

# Limitations

Rev.1.0 2015/Jan  
CS team

- If Windows PC and a new model are connected by a USB cable without a printer driver and USB IPP driver preinstalled, the Windows recognizes it as [Unspecified].
- Even if a printer driver and USB IPP driver are installed after the above, an [Unspecified] icon may not be disappeared as shown below.



See the next page for the flow of problem occurrence.

