

# Sales Report

Select Year

2013

2014

118,73M

Total of Sales

1M

Units Sold

9,21M

Sum of Discounts

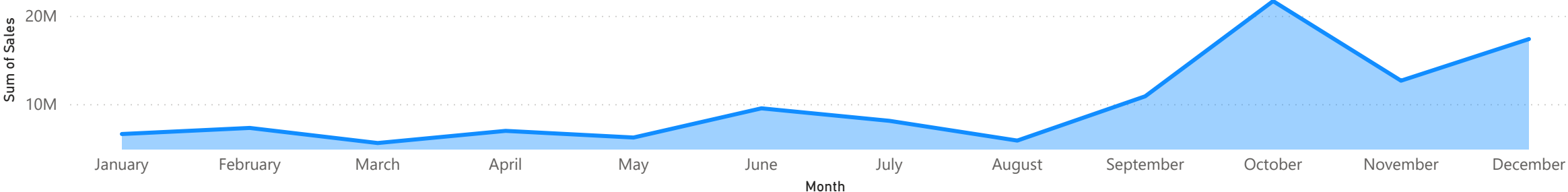
68K

Sum of Manufacturing Price

101,83M

Sum of COGS

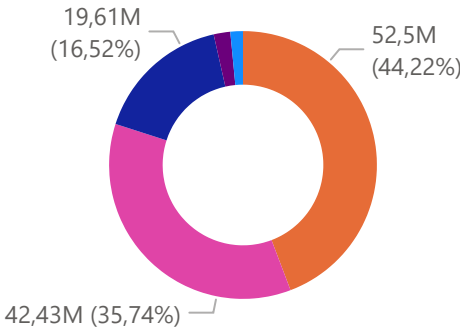
## Sum of Sales by Month



## Sale x Segment

Bar Chart

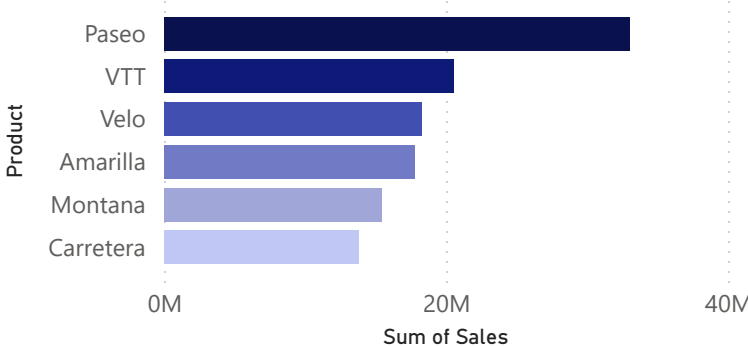
Pie Chart



### Segment

- GOVERNMENT
- SMALL BUSIN...
- ENTERPRISE
- MIDMARKET
- CHANNEL PA...

## Sum of Sales by Product



## Sale by Country

Treemap

Map Chart



Profit Report

2013

2014

Year

2013

Country

Sum of Profit  
3.878.464,51

2013  
3.878.464,51

Canada  
803.671,78

France  
811.332,17

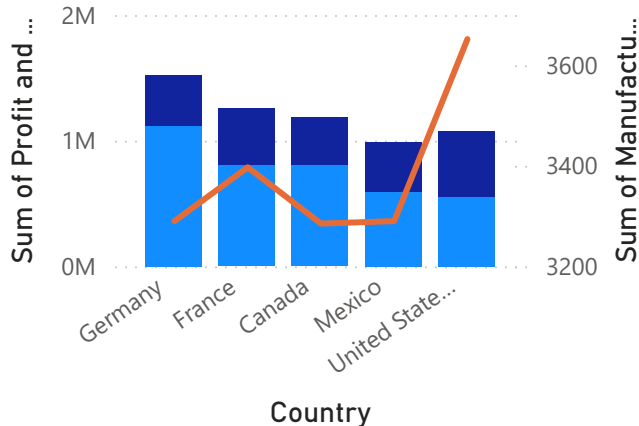
Germany  
1.118.219,47

Mexico  
592.670,26

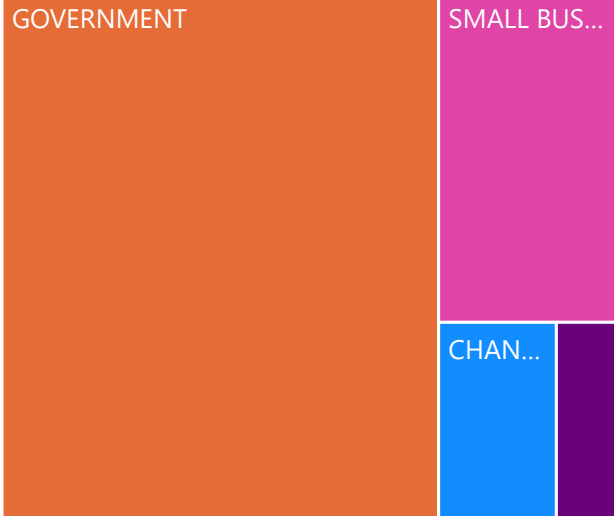
United States of Ameri...  
552.570,83

Sum of Profit, Sum of Discounts and Sum of Manufacturing Price by Country

Sum of Profit Sum of Discou... Sum of Man...



Sum of Profit by Segment



Sum of Profit by Product

Increase Decrease Total

