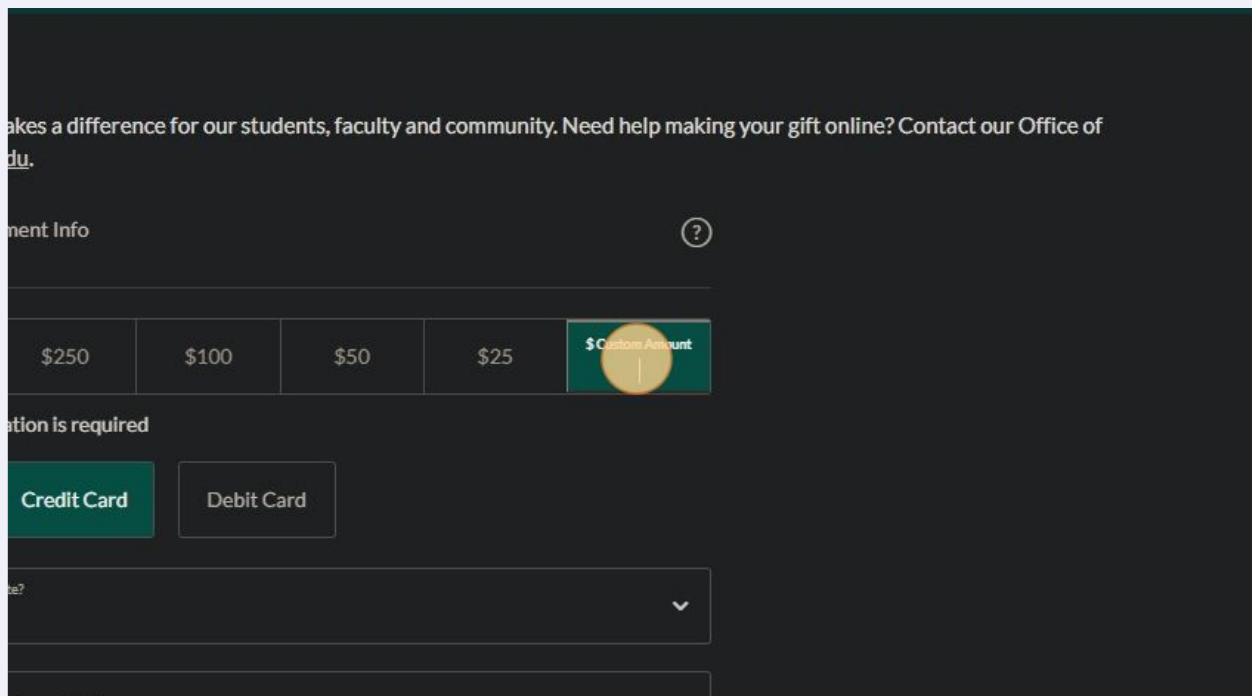


# SCD Donation Guide

- 1 Navigate to [giving.wayne.edu/donate](https://giving.wayne.edu/donate)

- 2 Click the "\$ Custom Amount" field.



The screenshot shows a donation page with a dark background. At the top, there is a text line: "makes a difference for our students, faculty and community. Need help making your gift online? Contact our Office of". Below this, there is a section titled "Payment Info" with a question mark icon. Underneath, there are five buttons for donation amounts: "\$250", "\$100", "\$50", "\$25", and "\$ Custom Amount". The "\$ Custom Amount" button is highlighted with a yellow circle. Below the buttons, there is a text line: "ation is required". Underneath, there are two buttons: "Credit Card" and "Debit Card". At the bottom, there is a dropdown menu with a downward arrow icon.

- ! Enter your desired amount. \$5 is the minimum.

- 3 Click "One-time" for a one-time donation

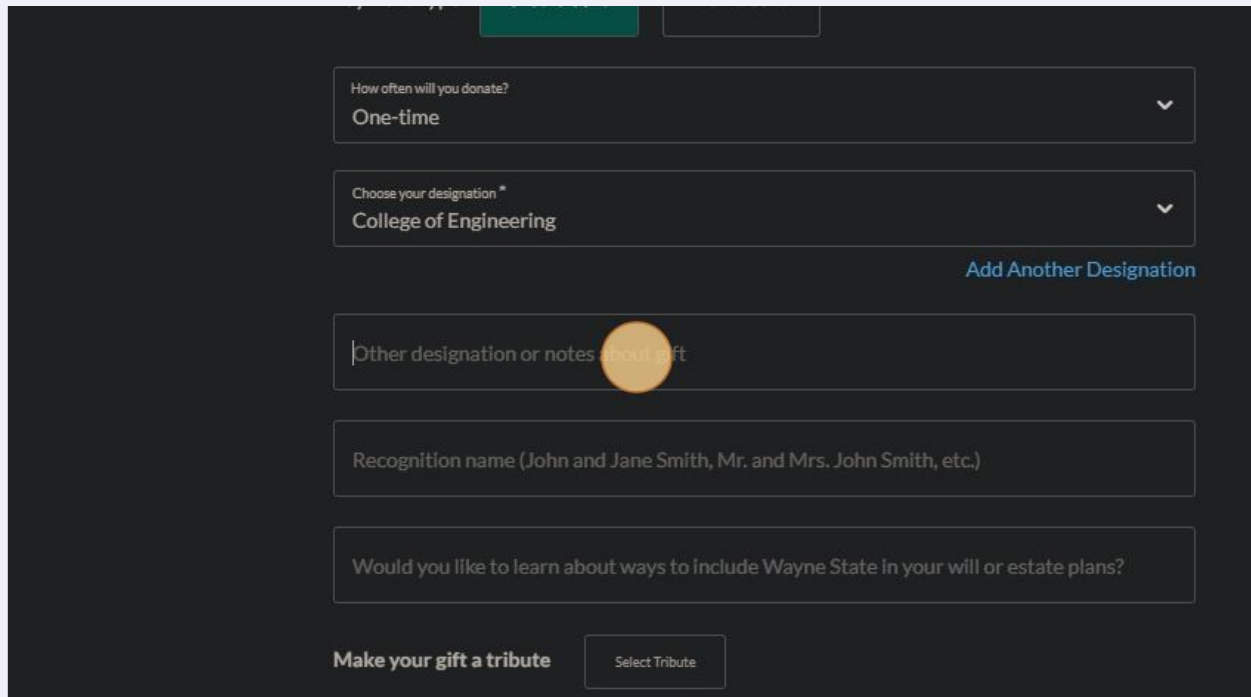
4 Click "Choose your designation \*"

The screenshot shows a donation form with a dark background. At the top, there is a row of buttons for donation amounts: \$500, \$250, \$100, \$50, \$25, and a green button labeled '\$Custom Amount \$5.00'. Below this is a 'Payment Type' section with two buttons: 'Credit Card' (highlighted in green) and 'Debit Card'. Underneath are several input fields: a dropdown for 'How often will you donate?' with 'One-time' selected; a dropdown for 'Choose your designation \*' which is highlighted with a yellow circle; a text field for 'Other designation or notes about gift'; a text field for 'Recognition name (John and Jane Smith, Mr. and Mrs. John Smith, etc.)'; and a text field for 'Would you like to learn about ways to include Wayne State in your will or estate plans?'.

5 Click "College of Engineering"

This screenshot shows the 'Choose your designation \*' dropdown menu from the previous form. The menu is open, displaying a list of options. A yellow circle highlights the 'College of Engineering' option. The other options in the list are: 'Black Student Union', 'Campus Beautification Maintenance and Endowment Fund', 'College of Education Annual Fund', 'College of Liberal Arts and Sciences Annual Support', 'College of Nursing', 'Damon J. Keith Center for Civil Rights', and 'DRIS (Detroit Radio Information Service)'. Below the dropdown, there is a section titled 'Make your gift a tribute' with a 'Select Tribute' button.

- 6 Click the "Other designation or notes about gift" field.

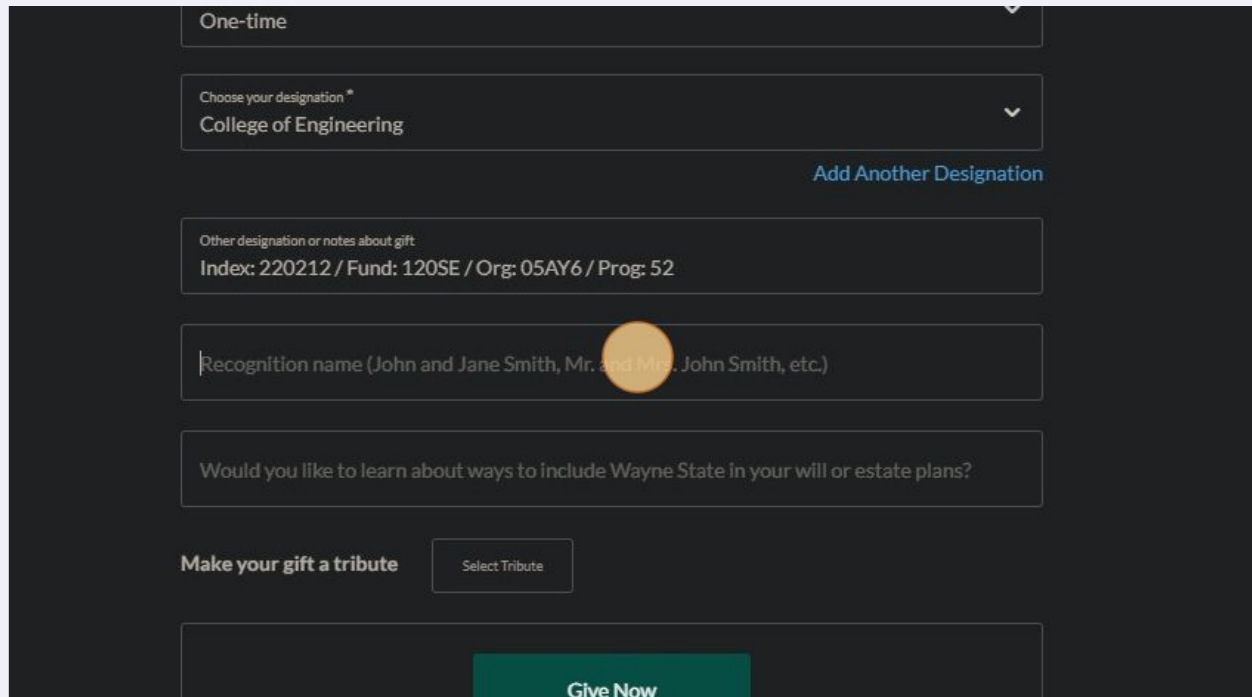


The screenshot shows a dark-themed donation form. At the top, there are two buttons: a green one and a grey one. Below them are two dropdown menus. The first dropdown is labeled "How often will you donate?" and has "One-time" selected. The second dropdown is labeled "Choose your designation \*" and has "College of Engineering" selected. To the right of the second dropdown is a blue link that says "Add Another Designation". Below these is a text input field labeled "Other designation or notes about gift", which is highlighted with a yellow circle. Underneath this field is another text input field labeled "Recognition name (John and Jane Smith, Mr. and Mrs. John Smith, etc.)". At the bottom of the form is a checkbox labeled "Would you like to learn about ways to include Wayne State in your will or estate plans?". At the very bottom, there are two buttons: "Make your gift a tribute" and "Select Tribute".

- 7 Enter "Index: 220212 / Fund: 120SE / Org: 05AY6 / Prog: 52" in the "Other designation or notes about gift" field.

8

Click the "Recognition name (John and Jane Smith, Mr. and Mrs. John Smith, etc.)" field.



The screenshot shows a dark-themed donation form. At the top, there is a dropdown menu with "One-time" selected. Below it is another dropdown menu labeled "Choose your designation \*" with "College of Engineering" selected. To the right of this dropdown is a link that says "Add Another Designation". Below that is a text input field with the placeholder "Other designation or notes about gift" and the text "Index: 220212 / Fund: 120SE / Org: 05AY6 / Prog: 52". The next field is the "Recognition name (John and Jane Smith, Mr. and Mrs. John Smith, etc.)" field, which is highlighted with a yellow circle. Below this is a checkbox labeled "Would you like to learn about ways to include Wayne State in your will or estate plans?". At the bottom left, there is a section titled "Make your gift a tribute" with a "Select Tribute" button. At the bottom right, there is a green "Give Now" button.

9

Enter "Society of Computer Developers" in the "Recognition name (John and Jane Smith, Mr. and Mrs. John Smith, etc.)" field.

10

Click "Give Now"

mac: 220212 / Fund: 12032 / Org: 037103 / Reg: 32

Recognition name (John and Jane Smith, Mr. and Mrs. John Smith, etc.)  
Society of Computer Developers

Would you like to learn about ways to include Wayne State in your will or estate plans?  
No

**Make your gift a tribute** [Select Tribute](#)

[Give Now](#)

Powered by [Donate](#)  
[Privacy Policy](#)