

Best & Worst Sellers

Best

Chicken pizzas are top revenue generators.

Worst

The Brie Carre is at the bottom in both orders and revenue.

Busiest Days & Times

DAYS

Orders are **highest** on **weekends, Friday/Saturday evenings**.

TIMES

There are **maximum** orders from **12-01pm & after 5-8pm**.

Sales by Category & Size

CATEGORY

Classic Category contributes to **maximum** sales & total orders.

Size

Large size pizza contribute to **maximum** sales.

Timeline Slicer

01-01-2015

31-12-2015

2.32

Avg. Pizzas per Order

21.35K

Total Orders

49.57K

Total Pizzas Sold

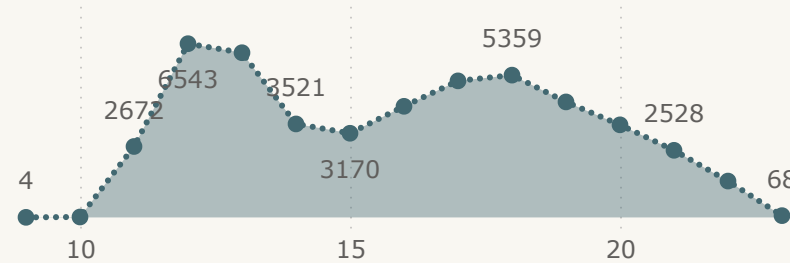
817.86K

Total Revenue

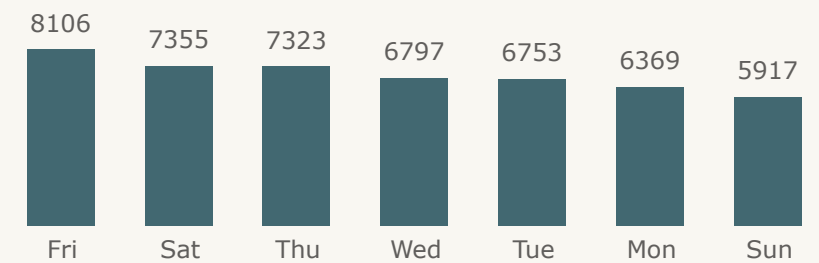
38.307

Average Order Value

Hourly Trend for Total Orders



Daily Trend for Total Orders



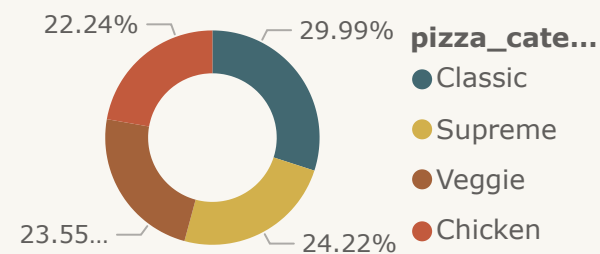
Bottom 5 best seller pizzas



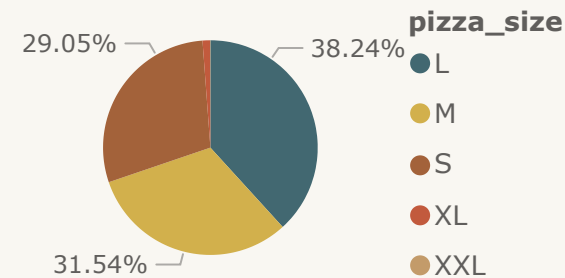
Top 5 best seller pizzas



Sales by Pizza Class



Sales by Pizza Size



Daily trends for Orders

