

# User Manual

Steps to play the game,

1. First player has to Register. Fill your details and Register. You must use at least 8 characters including lowercase, uppercase, symbol and a number as password. And passwords must be matched. If not, a message will be displayed. After successful registration player will be navigated to login page.

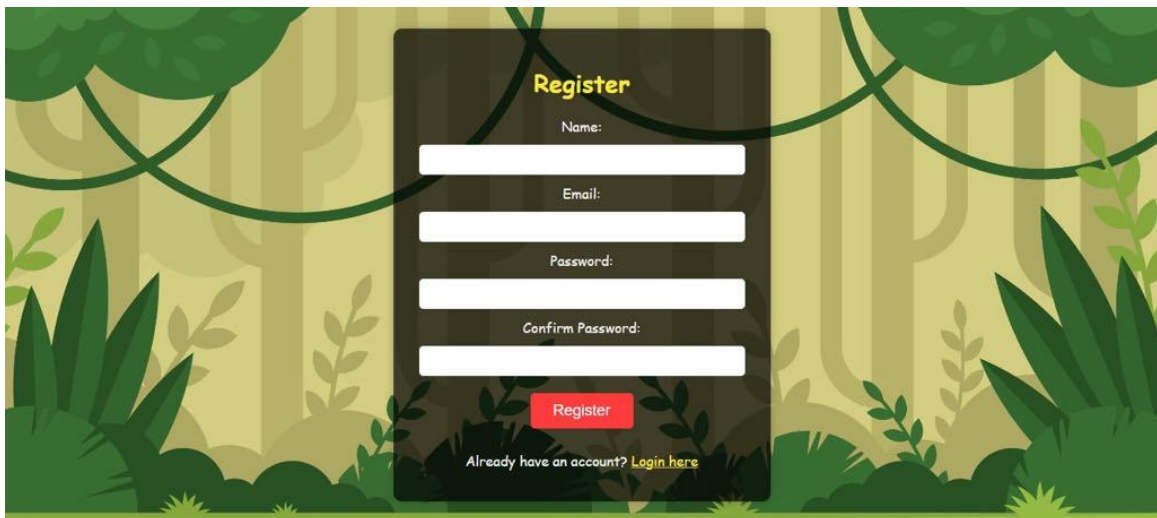
The image shows a registration form titled "Register" in yellow text. The form is set against a dark brown background and is surrounded by a vibrant jungle illustration with green foliage and hanging vines. It contains four white input fields labeled "Name:", "Email:", "Password:", and "Confirm Password:". Below these fields is a red "Register" button. At the bottom, there is a link that says "Already have an account? [Login here](#)".

Image 1 - Register Page

2. After Registration player can log in to account using your given Email address and Password.

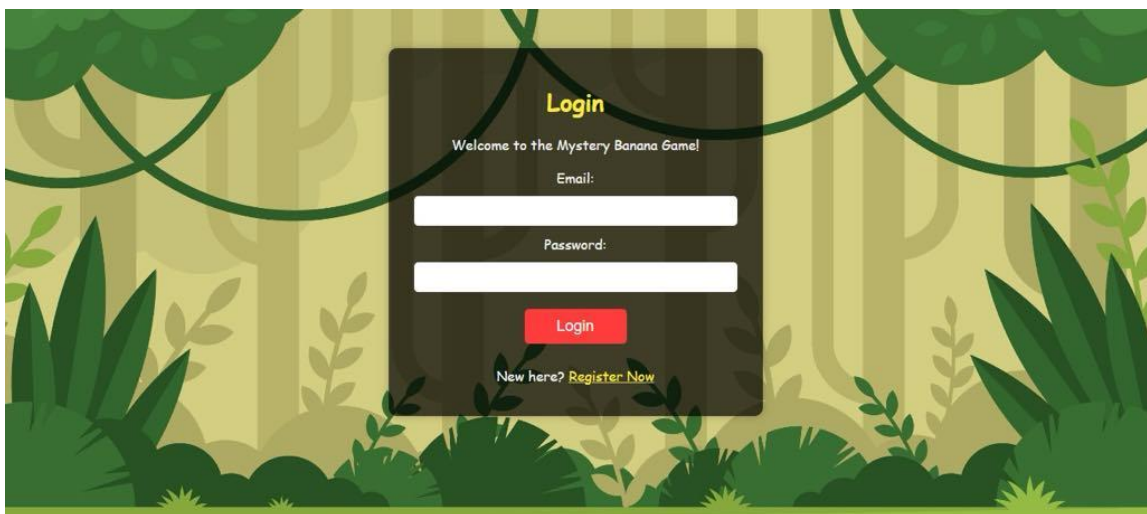
The image shows a login form titled "Login" in yellow text. It features a dark brown background with a jungle-themed illustration of green plants and vines. The form includes a welcome message "Welcome to the Mystery Banana Game!", followed by two white input fields for "Email:" and "Password:". A red "Login" button is positioned below the fields. At the bottom, there is a link for new users: "New here? [Register Now](#)".

Image 2 - Log in Page

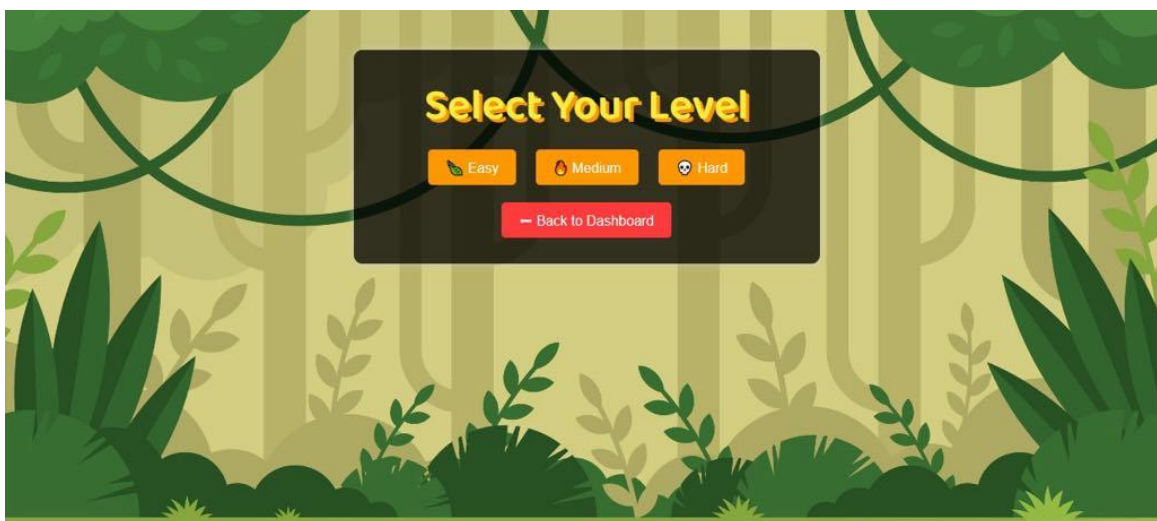
3. Then you can see the Welcome page of the game. You can Start the Game, View Leader board or Log out in this interface.



Image 3 - Welcome Page

- **Logout** button – if you click on logout you need to login again with authentications again.

4. After you click on start Game button you will be navigated to select level page. You can select the difficulty of the game like Easy, Medium and Hard.



5. This is **Level Easy**. In here you don't get any time limit and if you want, you can skip the game to the next mission. But you have only 3 lives. If your lives are over, that means Game is over.



Image 4 - Level Easy

6. In **Level Medium**, you have to finish the game within the given time. Player have only 30 seconds left to finish the mission. Also, you can skip the puzzle if need. Also in here you get 3 lives and if it is over, the game is over.



Image 5 - Level Medium

7. In **Level Hard** you do not get any chances to finish the game easily. You have 30 seconds time limit and also you cannot skip the puzzle to get forward of the game. In here also the same 3 lives as in easy and medium.



Image 6 - Level Hard

- The **Restart** button is only visible if your 3 lives are over. By clicking this button, you can start a new game. This option is available for all three difficulty levels.

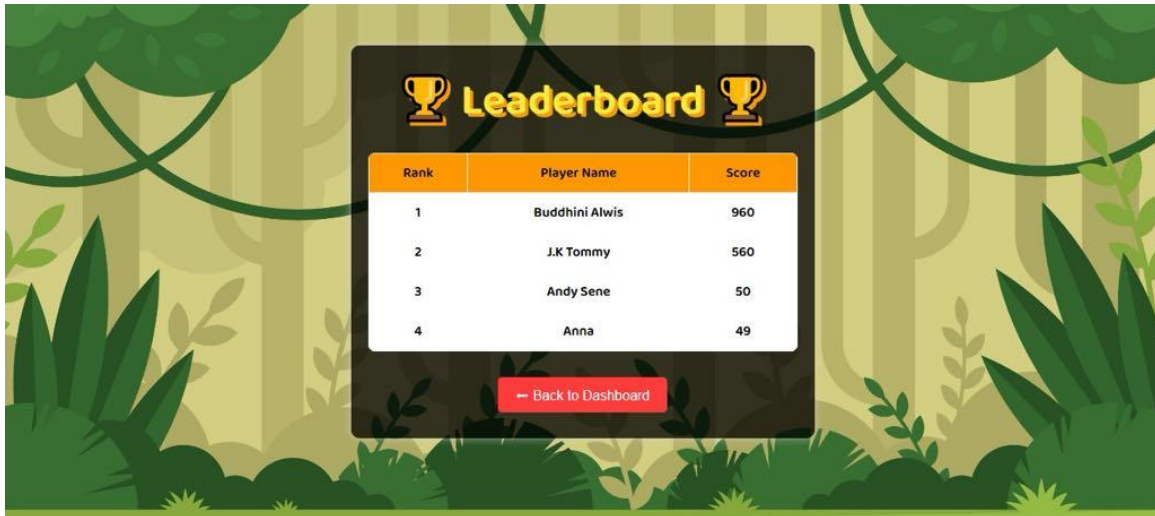


Image 7 – Restart button

- Player can leave game to dashboard during game by clicking on **back to home button**. In here current score earned by player will be saved and displayed in profile section.



8. In the Leader board you can see top 15 players with highest score of the Game.



Rank	Player Name	Score
1	Buddhini Alwis	960
2	J.K Tommy	560
3	Andy Sene	50
4	Anna	49

← Back to Dashboard

Image 8 – LeaderBoard

## Summary

1. Level Easy - No time limit, can skip the mission and only 3 lives and after Game over.
2. Level Medium - Have time limit, but still can Skip and only 3 lives and after Game over.
3. Level Hard - Have timer, Cannot Skip and only 3 lives and after Game over.