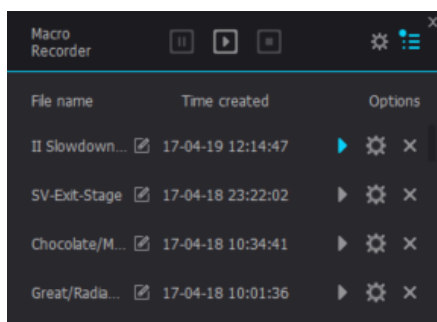


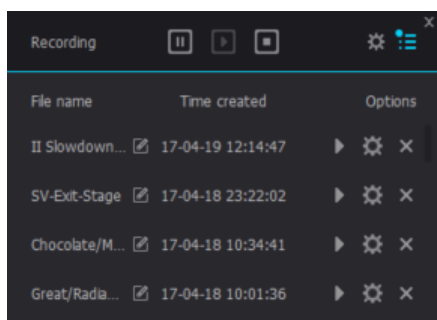
Open Nox (Nox Screen Relation is Irrelevant) and click on the Record Button



The Following Screen will pop-up:



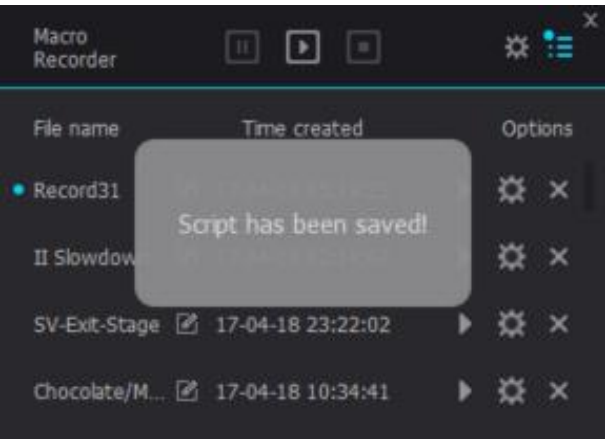
Press play and you'll see it says recording in the top left:



Click anywhere on nox screen



Click Stop:



Now browse to:

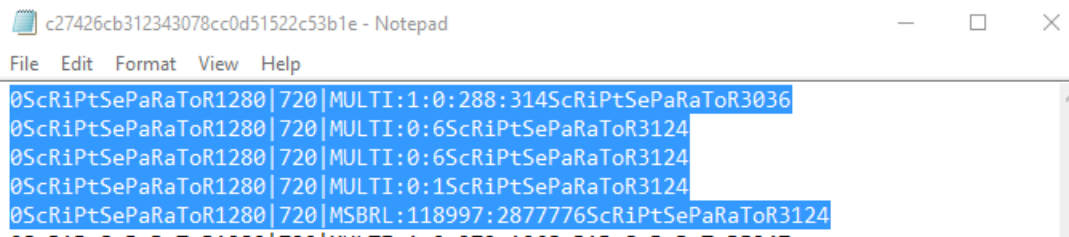
C:\Users\\*\*\*YourUsername\*\*\*\AppData\Local\Nox\record

(replacing \*\*\*YourUsername\*\*\* with your actual PC Username)

Sort by Date Created - you may have to right click columns to choose this field:

Name	Date modified	Type	Size	Date created
2cc0372c831d47c586c02a440479e7d8	19/04/2017 14:49	File	162 KB	19/04/2017 12:14
f330c48dbe4246ddb763e7f3338cd7b1	18/04/2017 23:22	File	39 KB	18/04/2017 23:22
05c5eff36fef4b1c89d819d4f4cc33dd	18/04/2017 10:34	File	9 KB	18/04/2017 10:34
8d5c36289f3a46829951ed8879fd4604	18/04/2017 10:01	File	3 KB	18/04/2017 10:01
785fd1d12e464c52b9b659d9a9de2aad	16/04/2017 22:08	File	209 KB	16/04/2017 20:58
c27426cb312343078cc0d51522c53b1e	16/04/2017 14:58	File	1 KB	16/04/2017 14:58
baa66ef6074b4465bb4472b9881f83b3	16/04/2017 01:13	File	36 KB	16/04/2017 01:13
83694078cf8a47a295bf5c27dc97df7f	16/04/2017 01:18	File	25 KB	16/04/2017 00:55
1c684c7d3f704b2baf701bef56bcad4e	16/04/2017 16:18	File	196 KB	15/04/2017 22:29
99f8105cde3742e6b308d4799bb873ac	15/04/2017 17:11	File	8 KB	15/04/2017 17:11
1421060fa74f463da16f6635a8017adf	14/04/2017 18:10	File	35 KB	14/04/2017 18:10
d07c178e0ac24799a2a8ae02bad9c4e5	14/04/2017 11:51	File	193 KB	13/04/2017 16:07
69dde03e3bde4fc1aa44b4d770b0e917	13/04/2017 14:08	File	3 KB	13/04/2017 14:08

Right click on the top line and choose "Edit with Notepad" - Delete all current lines (there should be 5 if doing this in Nox)



In your browser click the link of whatever script you want @ <https://macroteam.github.io/FFBE-Macros/>

Then CTRL+A to select all, then CTRL+C to copy

Paste the data into the notepad file and then save and close it.

You'll notice that the file size in windows explorer will increase when you hit save from 1kb to a much larger amount(See previous screenshot)

Size  
162 KB

Then in Nox it's worth renaming your script using the little icon next to Record1 (it looks like a box with a pencil in it).

Ensure you have your party Setup, then navigate to the relevant start location and hit Go!