

Manual iON / Candidato

Estimado Candidato,

Luego de cambiar tu contraseña en la plataforma ION, deberás de seguir los estos pasos.

Paso 1: Ingresar Usuario y Contraseña

Link de acceso a la plataforma: <https://www.tcsion.com/LX/login#lx>

TCS iON Digital Learning What's New
A collaborative learning platform on the cloud that powers improved learning outcomes

LEARNER
Collaborate with peers
Access study material
Get feedback

INSTRUCTOR
Create courses
Take tests
Give assignments

ADMINISTRATOR
Send notifications
Publish Events
Collaborate with communities

INSTITUTIONS
Create learning communities
Aggregate content
Connect with industry

To know more [Visit Our Website](#)

Are you interested to become our Content Partner? [Sign Up here](#)

Sign in to your account

janice.balseca@tcs.com

.....

☐ Remember Me [Forgot Your Password?](#)

LOGIN

Login using

TCS iON LifeLong Learning
Learn · Nurture · Shape

Begin your **Life Long Journey** today! **GET STARTED** ➔

Paso 2: Da click en la opcion My Courses

TCS iON Digital Learning Empowering Learning Outcomes

Home - iON Ecuador Agente B Call Center - Noviembre17

Last Login: 05 Feb 2020 01:29 Type: LX Privacy Notice Help

Janice Balseca

Courses where you are Participant

- My Courses**
- My Communities
- My Actions
- My Posts
- My Favorites
- My History

iON Ecuador Agente B Call Center - Noviembre17
Course Batch

**COURSE CONTENT IS NOW AVAILABLE
AT YOUR CONVENIENCE
PARTICIPATE AND LEARN TO ENHANCE YOUR SKILLS**

Be an active part of this course batch

+ Course Content & Activities

Course Type: **Regular**
Start 15 Mar 2018 - End 1 Apr 2018 **Expired**

0.0% Completed

Launch

+ View Course Discussion

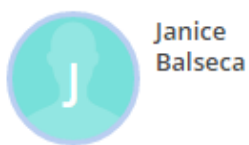
2 Members

M J
Mauricio Janice ...

[View All members](#)

Talk to iON SmartTask

Paso 3: My Courses – clic en la prueba asignada y luego clic en Launch



- My Courses
- My Communities
- My Actions
- My Posts
- My Favorites
- My History

Home » My Courses

Last Login: 15 Apr 2020 06:32 Type: LX [Privacy Notice](#) [Help](#)

My Courses

Current Courses

Upcoming Courses

Completed Courses

<div><div></div><div>iON Ecuador Agente B Call Center - Noviembre17</div><div>Start 13 Mar 2018 - End: 01 Apr 2018 Expired</div></div>	<div>1</div> <div>Assessments</div> <div>1 Incomplete</div>	<div>0</div> <div>Assignments</div> <div>0 Incomplete</div>	<div>0</div> <div>Hands-on</div> <div>0 Incomplete</div>	<div>0.0%</div> <div>Completed</div>	<div>Launch</div>
<div><div></div><div>iON Colombia Java EP</div><div>Start 15 Apr 2020 - End: 15 Apr 2021 12 months Left</div></div>	<div>1</div> <div>Assessments</div> <div>1 Incomplete</div>	<div>0</div> <div>Assignments</div> <div>0 Incomplete</div>	<div>0</div> <div>Hands-on</div> <div>0 Incomplete</div>	<div>0.0%</div> <div>Completed</div>	<div>Launch</div>
<div><div></div><div>iON Peru Prueba Logica 1</div><div>Start 02 Aug 2018 - End: 24 Apr 2021 1 year Left</div></div>	<div>1</div> <div>Assessments</div> <div>1 Incomplete</div>	<div>0</div> <div>Assignments</div> <div>0 Incomplete</div>	<div>0</div> <div>Hands-on</div> <div>0 Incomplete</div>	<div>0.0%</div> <div>Completed</div>	<div>Launch</div>

Paso 4: Inicio del examen: Launch Assessment

TCS iON

Digital Learning
Empowering Learning Outcomes

Janice Balseca

⌵ ⌶ ⌷

✕

+

TABLE OF CONTENTS

⌵

Java EP

Java EP

Java EP

0%

☰

Java EP

Total Marks
25.0

Pass Marks
NA

Attempts Available
2 of 2

Duration
60 Mins

Start Time
15 Apr 2020 12:00 AM
TO
15 Apr 2021 12:00 AM

View Assessment
Analysis
Never

Launch
Assessment

My Attempts

Attempted On	Attempted Duration (Submission Time)	Marks Obtained	Status	Action
15 Apr 2020 06:30 AM	Not Completed	NA	Started	-

Paso 5: Lee detenidamente las instrucciones – da clic en el cuadro de confirmacion y finalmente en “I am ready to Begin”







Instructions

Janice Balseca

Por favor, lea las instrucciones cuidadosamente

Instrucciones Generales:

1. La duración total del examen es 60 minutos.
2. El reloj se configurará en el servidor. El temporizador de cuenta regresiva en la esquina superior derecha de la pantalla mostrará el tiempo restante disponible para que usted complete el examen. Cuando el temporizador llegue a cero, el examen terminará por sí mismo. No se le pedirá que finalice o envíe su examen.
3. La paleta de preguntas que se muestra en el lado derecho de la pantalla mostrará el estado de cada pregunta usando uno de los siguientes símbolos:

- 1  Aún no has visto la pregunta.
- 2  No has contestado la pregunta
- 3  Has contestado la pregunta
- 4  NO ha contestado la pregunta, pero ha marcado la pregunta para su revisión.
- 5  La(s) pregunta(s) marcadas para revisión & quot; serán consideradas para la evaluación.
- 6  La(s) pregunta(s) marcada para revisión & quot; no serán consideradas para la evaluación. Por lo tanto, no se asignarán marcas para el mismo.

☒ He leído y comprendido las instrucciones y acepto adherirme a ellas

I am ready to begin

Paso 6: Completa todas las preguntas que se presentan en el cuestionario

Java EP

Question Paper

Instruction

Java EP

Section

Time Left :59:31

Java EP

Marks for correct answer 1 | Negative Marks 0

Question No. 1

[Redacted]

[Redacted]

[Redacted]

[Redacted]

[Redacted]

0

Answered

1

Not Answered

24

Not Visited

0

Marked for Review

0

Answered & Marked for Review (will not be considered for evaluation)

Java EP

Choose a Question

1

2

3

4

5

6

7

8

9

10

11

12

13

14

15

16

17

18

19

20

21

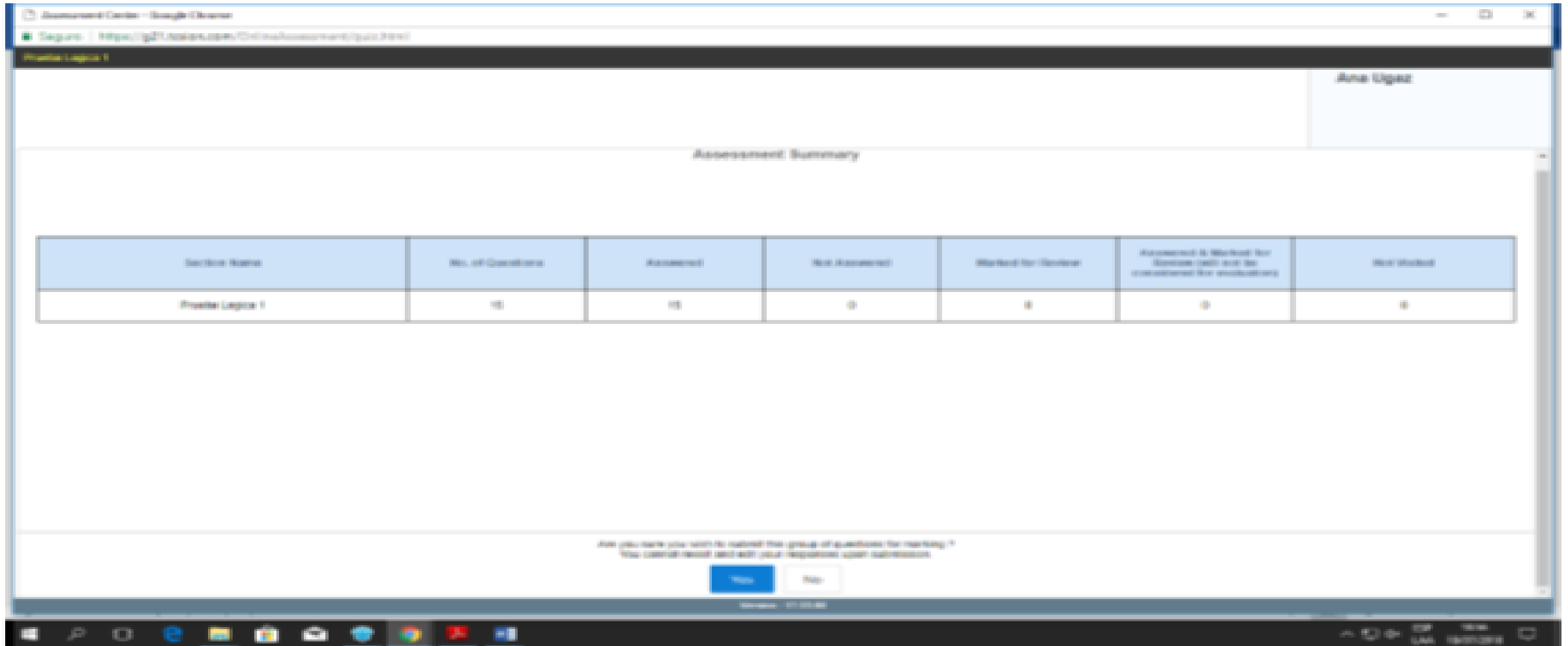
22

23

24

Waiting for g21.tcsion.com...

Paso 7: Una vez culminado, valida tus respuestas y confirma la sumision de las mismas



The screenshot displays a web browser window titled "Assessment Center - Google Chrome". The address bar shows a URL starting with "https://". The page header includes the text "Prueba Lógica II" and a user profile box for "Ana Ugas". The main content area is titled "Assessment Summary" and contains a table with the following data:

Section Name	No. of Questions	Answered	Not Answered	Marked for Review	Answered & Marked for Review (will not be considered for evaluation)	Not Marked
Prueba Lógica II	10	10	0	0	0	0

At the bottom of the page, there is a confirmation message: "Are you ready to submit this group of questions for marking?" with "Yes" and "No" buttons. The Windows taskbar is visible at the bottom of the screen.