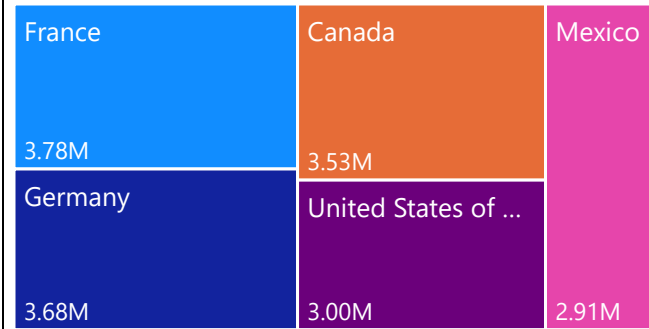


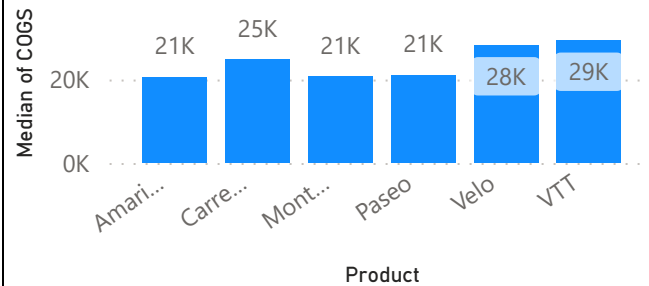
16.89M

Profit

Profit by Country

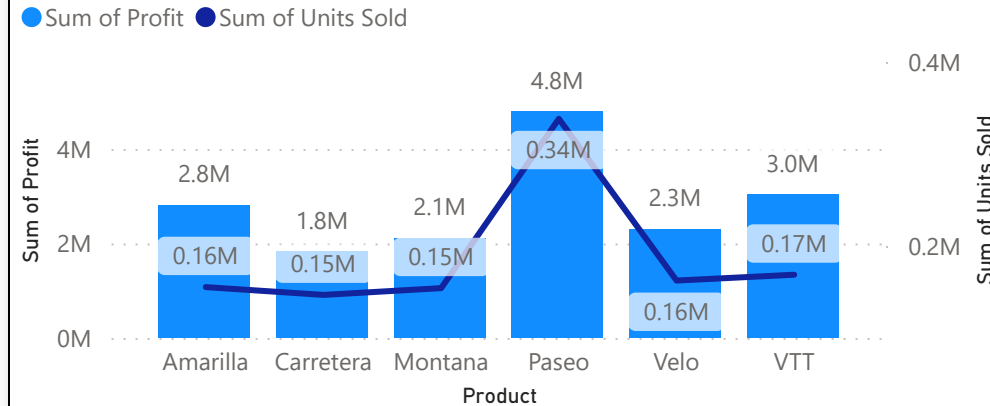


Median of COGS by Product

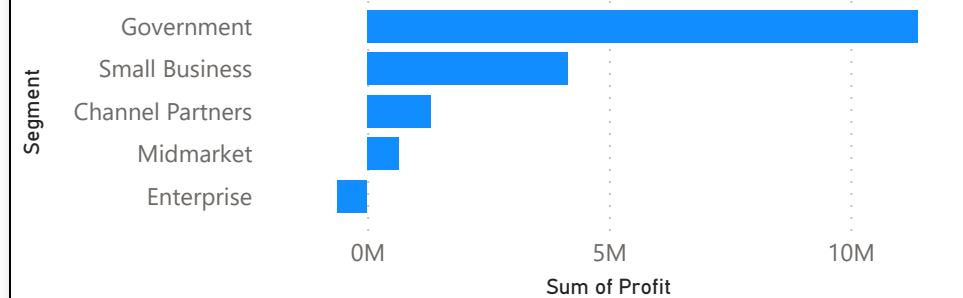


Power Bi for Financial Data analysis

Sum of Profit and Sum of Units Sold by Product



Sum of Profit by Segment



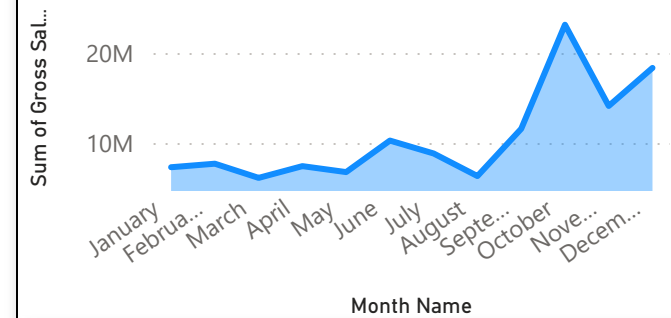
1.13M

Units Sold

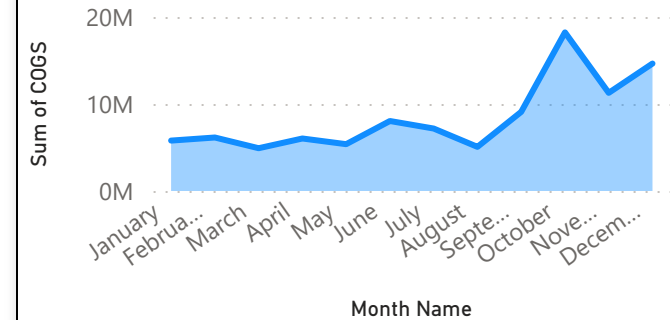
127.93M

Gross Sales

Sum of Gross Sales by Month Name



Sum of COGS by Month Name



Product	January	February	March	April	May	June	July	August	September	October	November	December	Total
Amarilla	-35,162.55	6,23,275.00	1,39,179.00	66,134.40	-32,255.50	1,26,849.03	26,787.54	1,06,916.40	6,35,721.23	6,82,620.89	75,846.75	3,98,191.87	28,14,104.06
Carretera	58,392.40	62,347.92	3,81,527.00	24,140.18	39,864.60	1,90,785.75	60,198.00	-46,515.31	53,872.32	3,15,991.72	49,675.27	6,36,525.04	18,26,804.89
Montana	2,93,968.40	7,220.82	35,667.90	3,37,205.50	3,53,733.16	1,15,545.32	44,378.65	1,62,685.90	3,64,726.62	2,66,049.36	55,395.43	78,177.82	21,14,754.88
Paseo	3,91,609.34	91,362.40	47,876.05	1,60,125.30	4,03,172.83	6,22,671.81	4,33,175.49	64,795.98	2,22,557.12	3,23,605.99	11,06,605.22	9,29,880.43	47,97,437.95
Velo	33,366.28	-20,943.75	55,917.36	89,802.30	23,387.31	3,85,862.35	3,33,606.00	71,311.45	11,556.90	10,79,709.31	85,740.28	1,56,676.68	23,05,992.47
VTT	71,854.82	3,85,285.00	9,699.56	2,52,576.90	40,737.66	32,039.56	25,720.00	4,31,872.00	4,98,301.08	7,71,803.75	-3,160.45	5,17,878.14	30,34,608.02
Total	8,14,028.68	11,48,547.39	6,69,866.87	9,29,984.57	8,28,640.06	14,73,753.82	9,23,865.68	7,91,066.42	17,86,735.27	34,39,781.02	13,70,102.50	27,17,329.98	1,68,93,702.26