

# Cucumber Report

Dec 29, 2025, 8:38:47 AM

Start : Dec 29, 8:37:31.350 AM

End : Dec 29, 8:38:47.219 AM

Duration : 1 m 15.869 s

Features

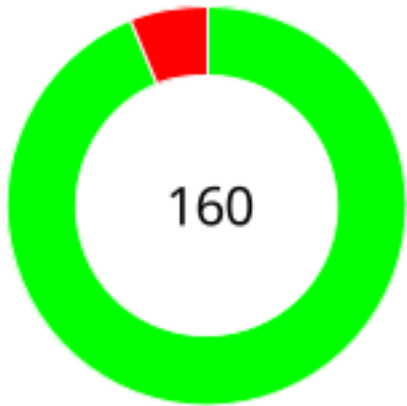
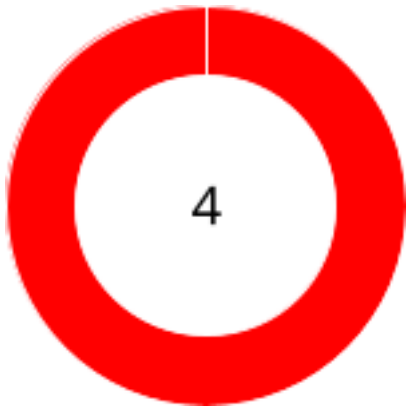
Scenarios

Steps

PASSED - 0  
FAILED - 4  
SKIPPED - 0

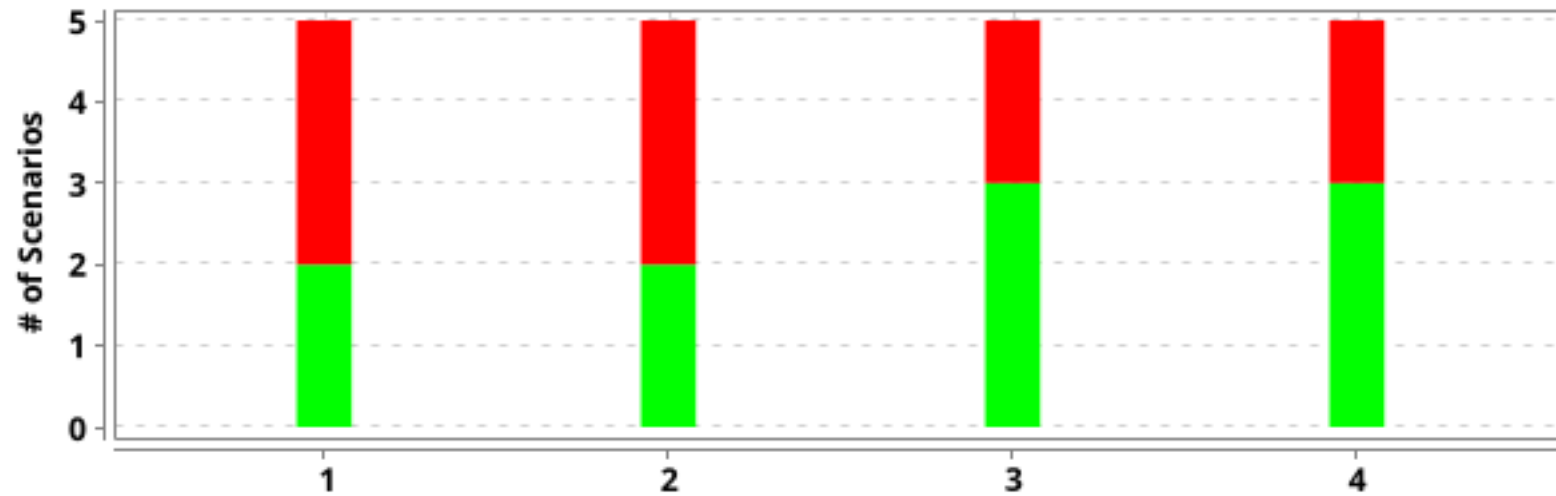
PASSED - 10  
FAILED - 10  
SKIPPED - 0

PASSED - 150  
FAILED - 10  
SKIPPED - 0

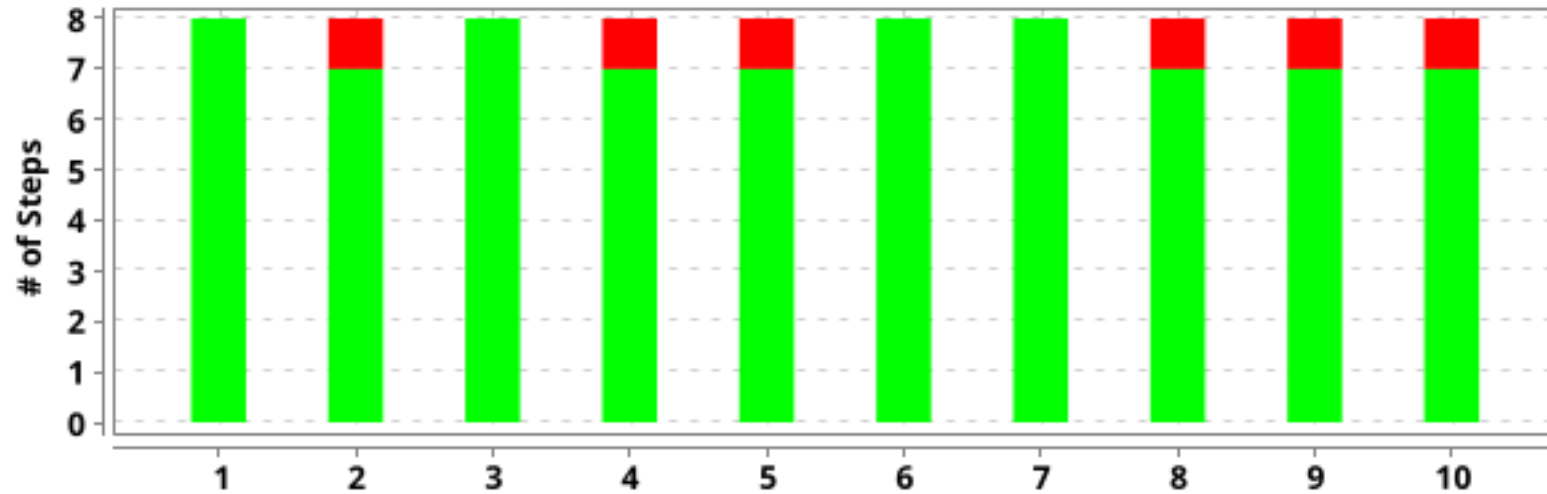


Feature		Scenario				Step			
Name	Duration	T	P	F	S	T	P	F	S
<u>Test Case Import Absen</u>	19.024 s	5	2	3	0	40	37	3	0
<u>Test Case Import Cuti</u>	18.126 s	5	2	3	0	40	37	3	0
<u>Test Case Import Status Aktif</u>	17.090 s	5	3	2	0	40	38	2	0
<u>Test Case Import Struktur User</u>	21.611 s	5	3	2	0	40	38	2	0

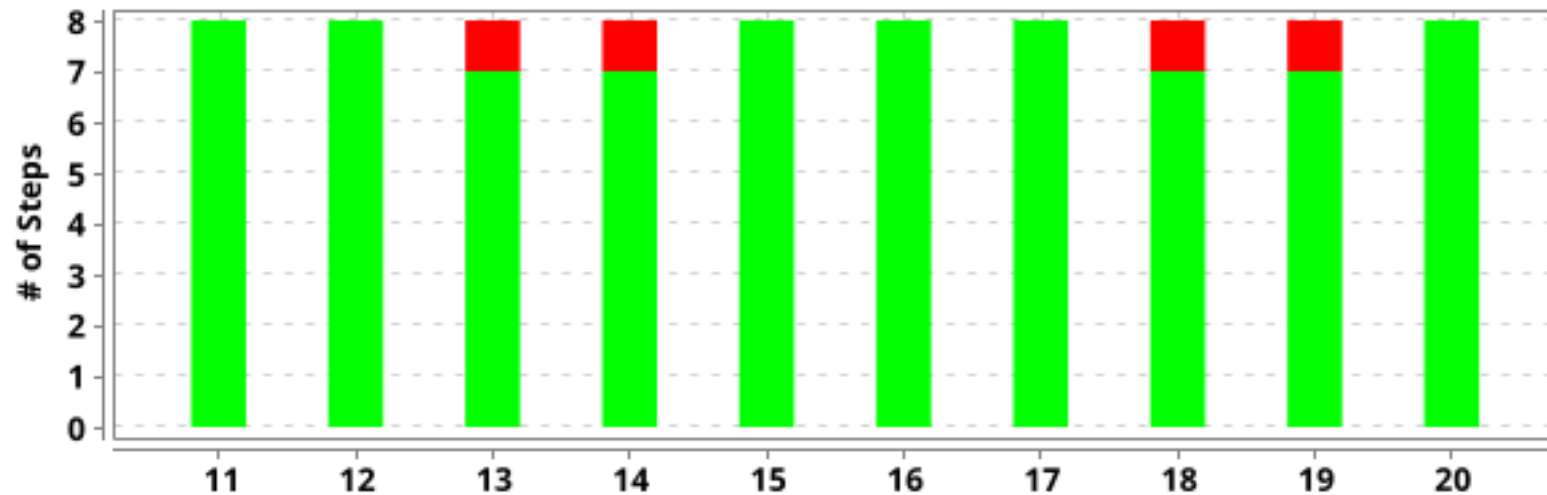
#	Feature Name	Scenario Name
1	<u>Test Case Import Absen</u>	<u>Import absen dengan berbagai value</u>
2		<u>Import absen dengan berbagai value</u>
3		<u>Import absen dengan berbagai value</u>
4	<u>Test Case Import Cuti</u>	<u>Import Import Cuti dengan berbagai value</u>
5		<u>Import Import Cuti dengan berbagai value</u>
6		<u>Import Import Cuti dengan berbagai value</u>
7	<u>Test Case Import Status Aktif</u>	<u>Import Status Aktif dengan berbagai value</u>
8		<u>Import Status Aktif dengan berbagai value</u>
9	<u>Test Case Import Struktur User</u>	<u>Import Struktur User dengan berbagai value</u>
10		<u>Import Struktur User dengan berbagai value</u>



#	Feature Name	<i>T</i>	<i>P</i>	<i>F</i>	<i>S</i>	Duration
1	<u>Test Case Import Absen</u>	5	2	3	0	19.024 s
2	<u>Test Case Import Cuti</u>	5	2	3	0	18.126 s
3	<u>Test Case Import Status Aktif</u>	5	3	2	0	17.090 s
4	<u>Test Case Import Struktur User</u>	5	3	2	0	21.611 s


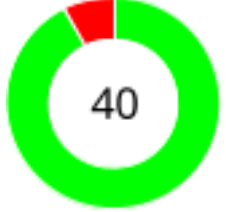


#	Feature Name	Scenario Name	T	P	F	S	Duration
1	<u>Test Case Import Absen</u>	<u>Import absen dengan berbagai value</u>	8	8	0	0	4.808 s
2		<u>Import absen dengan berbagai value</u>	8	7	1	0	3.144 s
3		<u>Import absen dengan berbagai value</u>	8	8	0	0	3.072 s
4		<u>Import absen dengan berbagai value</u>	8	7	1	0	4.084 s
5		<u>Import absen dengan berbagai value</u>	8	7	1	0	3.871 s
6	<u>Test Case Import Cuti</u>	<u>Import Import Cuti dengan berbagai value</u>	8	8	0	0	3.810 s
7		<u>Import Import Cuti dengan berbagai value</u>	8	8	0	0	3.602 s
8		<u>Import Import Cuti dengan berbagai value</u>	8	7	1	0	3.541 s
9		<u>Import Import Cuti dengan berbagai value</u>	8	7	1	0	3.607 s
10		<u>Import Import Cuti dengan berbagai value</u>	8	7	1	0	3.544 s

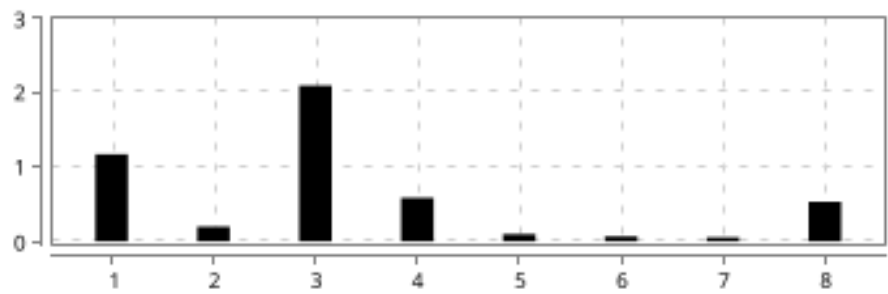



#	Feature Name	Scenario Name	T	P	F	S	Duration
11	<u>Test Case Import Status Aktif</u>	<u>Import Status Aktif dengan berbagai value</u>	8	8	0	0	3.165 s
12		<u>Import Status Aktif dengan berbagai value</u>	8	8	0	0	3.534 s
13		<u>Import Status Aktif dengan berbagai value</u>	8	7	1	0	3.572 s
14		<u>Import Status Aktif dengan berbagai value</u>	8	7	1	0	3.692 s
15		<u>Import Status Aktif dengan berbagai value</u>	8	8	0	0	3.108 s
16	<u>Test Case Import Struktur User</u>	<u>Import Struktur User dengan berbagai value</u>	8	8	0	0	3.140 s
17		<u>Import Struktur User dengan berbagai value</u>	8	8	0	0	8.597 s
18		<u>Import Struktur User dengan berbagai value</u>	8	7	1	0	3.125 s
19		<u>Import Struktur User dengan berbagai value</u>	8	7	1	0	3.641 s
20		<u>Import Struktur User dengan berbagai value</u>	8	8	0	0	3.095 s

## Test Case Import Absen

<b>FAILED</b>	DURATION - 19.024 s	Scenarios		Steps	
/ 8:37:31.350 AM // 8:37:50.374 AM /		Total - 5		Total - 40	
		Pass - 2		Pass - 37	
		Fail - 3		Fail - 3	
		Skip - 0		Skip - 0	

## Import absen dengan berbagai value

<div>PASSED</div> <div>DURATION - 4.808 s</div>		<div></div>	<div>Steps</div> <div>Total - 8</div> <div>Pass - 8</div> <div>Fail - 0</div> <div>Skip - 0</div>	<div></div>
/ 8:37:31.354 AM // 8:37:36.162 AM /				
Test Case Import Absen				

#	Step / Hook Details	Status	Duration
1	Given Saya membuka browser dan mengakses halaman login.	PASSED	1.168 s
2	When Saya memasukkan username "admin@hadir.com" dan password "MagangSQA_JC@123" login.	PASSED	0.199 s
3	And Masuk dashboard dan akses import di sidebar.	PASSED	2.095 s
4	And Pilih Import Absen.	PASSED	0.583 s
5	And Pilih Download Template.	PASSED	0.097 s
6	And Upload file "DATA_ABSEN_HADIR.xlsx" .	PASSED	0.068 s
7	And Tekan tombol import.	PASSED	0.054 s
8	Then Keluar pesan dengan "Berhasil import excel" jika status "sukses".	PASSED	0.533 s

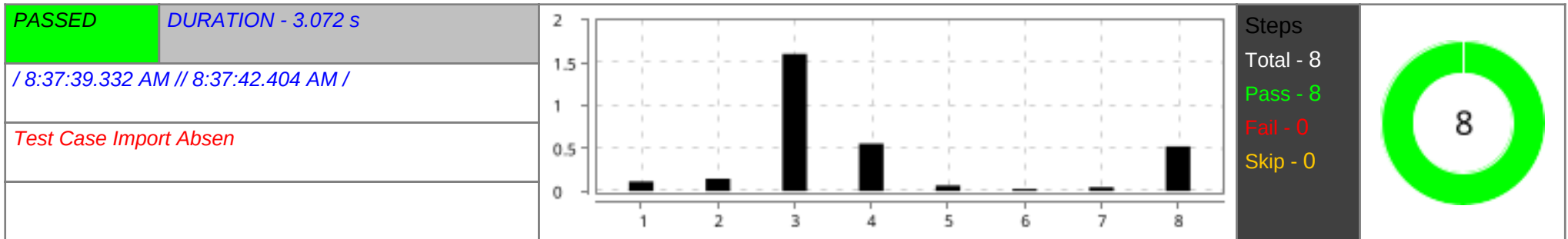
## Import absen dengan berbagai value

<b>FAILED</b>	<b>DURATION - 3.144 s</b>		<b>Steps</b> Total - 8 Pass - 7 Fail - 1 Skip - 0	
/ 8:37:36.178 AM // 8:37:39.322 AM /				
Test Case Import Absen				

#	Step / Hook Details	Status	Duration
1	Given Saya membuka browser dan mengakses halaman login.	PASSED	0.139 s
2	When Saya memasukkan username "admin@hadir.com" dan password "MagangSQA_JC@123" login.	PASSED	0.150 s
3	And Masuk dashboard dan akses import di sidebar.	PASSED	1.621 s
4	And Pilih Import Absen.	PASSED	0.557 s
5	And Pilih Download Template.	PASSED	0.073 s
6	And Upload file "DATA_ABSEN_HADIR_Tanpa_Nama.xlsx" .	PASSED	0.030 s
7	And Tekan tombol import.	PASSED	0.045 s
8	Then Keluar pesan dengan "Berhasil import excel" jika status "sukses".	FAILED	0.526 s
	java.lang.AssertionError: expected [Berhasil import excel] but found [] at org.testng.Assert.fail(Assert.java:111) at org.testng.Assert.failNotEquals(Assert.java:1578) at org.testng.Assert.assertEqualsImpl(Assert.java:150) at org.testng.Assert.assertEquals(Assert.java:132) at org.testng.Assert.assertEquals(Assert.java:656) at org.testng.Assert.assertEquals(Assert.java:666) at com.juaracoding.definition.ImportAbsenStepDefinition.getMessage(ImportAbsenStepDefinition.java:88) at ?.Keluar pesan dengan "Berhasil import excel" jika status "sukses".(file:///home/hendra/Documents/SQATest/import-hadir-test/src/test/resources/features/ImportAbsen.feature:11) * Not displayable characters are replaced by '?'.		

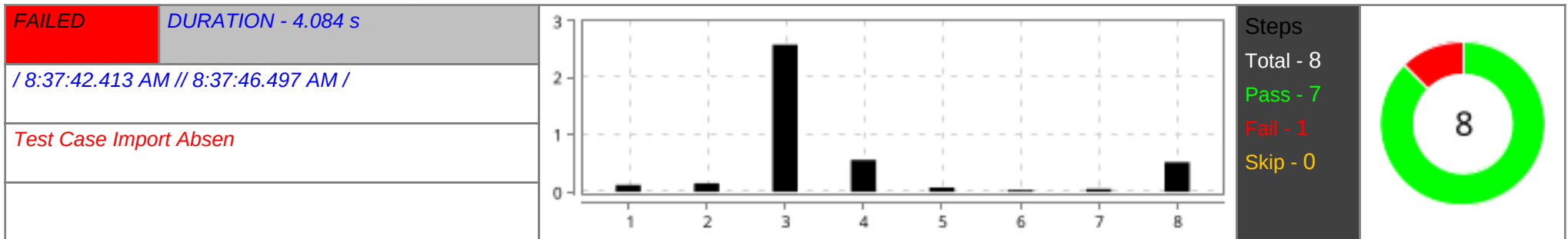
## Import absen dengan berbagai value





#	Step / Hook Details	Status	Duration
1	Given Saya membuka browser dan mengakses halaman login.	PASSED	0.111 s
2	When Saya memasukkan username "admin@hadir.com" dan password "MagangSQA_JC@123" login.	PASSED	0.143 s
3	And Masuk dashboard dan akses import di sidebar.	PASSED	1.603 s
4	And Pilih Import Absen.	PASSED	0.555 s
5	And Pilih Download Template.	PASSED	0.066 s
6	And Upload file "DATA_ABSEN_HADIR_Tanpa_Header_Kolom.xlsx" .	PASSED	0.025 s
7	And Tekan tombol import.	PASSED	0.044 s
8	Then Keluar pesan dengan "Berhasil import excel" jika status "sukses".	PASSED	0.522 s

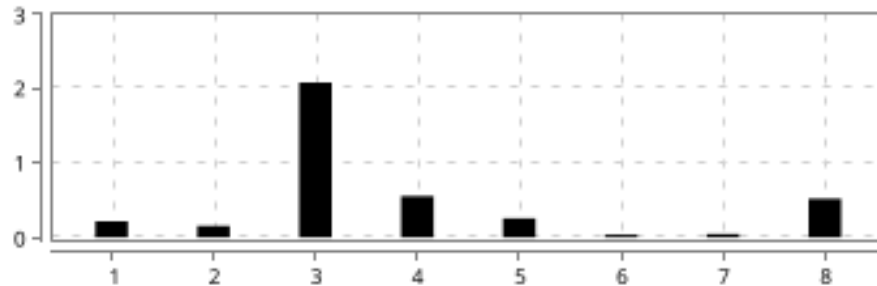

### Import absen dengan berbagai value



#	Step / Hook Details	Status	Duration
1	Given Saya membuka browser dan mengakses halaman login.	PASSED	0.118 s
2	When Saya memasukkan username "admin@hadir.com" dan password "MagangSQA_JC@123" login.	PASSED	0.149 s
3	And Masuk dashboard dan akses import di sidebar.	PASSED	2.581 s
4	And Pilih Import Absen.	PASSED	0.557 s
5	And Pilih Download Template.	PASSED	0.073 s

#	Step / Hook Details	Status	Duration
6	And Upload file "DATA_ABSEN_HADIR_Tanpa_NIK.xlsx" .	PASSED	0.029 s
7	And Tekan tombol import.	PASSED	0.047 s
8	Then Keluar pesan dengan "Gagal import excel" jika status "gagal".  java.lang.AssertionError: expected [Gagal import excel] but found [] at org.testng.Assert.fail(Assert.java:111) at org.testng.Assert.failNotEquals(Assert.java:1578) at org.testng.Assert.assertEqualsImpl(Assert.java:150) at org.testng.Assert.assertEquals(Assert.java:132) at org.testng.Assert.assertEquals(Assert.java:656) at org.testng.Assert.assertEquals(Assert.java:666) at com.juaracoding.definition.ImportAbsenStepDefinition.getMessage(ImportAbsenStepDefinition.java:90) at ?.Keluar pesan dengan "Gagal import excel" jika status "gagal".(file:///home/hendra/Documents/SQATest/import-hadir-test/src/test/resources/features/ImportAbsen.feature:11) * Not displayable characters are replaced by '?'.	FAILED	0.521 s


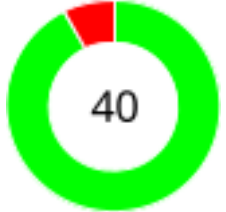
### Import absen dengan berbagai value

FAILED		DURATION - 3.871 s			<div>Steps</div> <div>Total - 8</div> <div>Pass - 7</div> <div>Fail - 1</div> <div>Skip - 0</div>	
/ 8:37:46.503 AM // 8:37:50.374 AM /						
Test Case Import Absen						

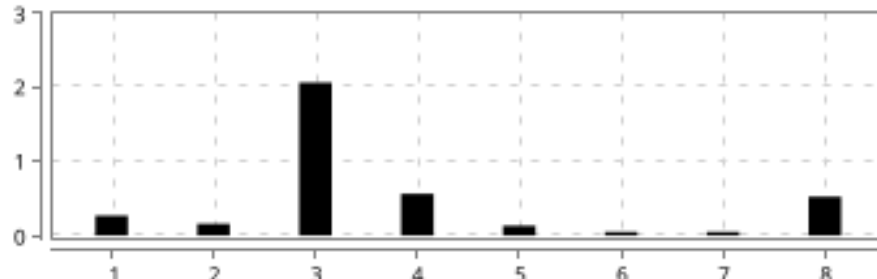

#	Step / Hook Details	Status	Duration
1	Given Saya membuka browser dan mengakses halaman login.	PASSED	0.215 s
2	When Saya memasukkan username "admin@hadir.com" dan password "MagangSQA_JC@123" login.	PASSED	0.154 s
3	And Masuk dashboard dan akses import di sidebar.	PASSED	2.082 s
4	And Pilih Import Absen.	PASSED	0.556 s
5	And Pilih Download Template.	PASSED	0.257 s
6	And Upload file "DATA_ABSEN_HADIR_blank.xlsx" .	PASSED	0.036 s
7	And Tekan tombol import.	PASSED	0.046 s
8	Then Keluar pesan dengan "Gagal import excel" jika status "gagal".  java.lang.AssertionError: expected [Gagal import excel] but found [Berhasil import excel] at org.testng.Assert.fail(Assert.java:111)	FAILED	0.521 s

#	Step / Hook Details	Status	Duration
	<pre> at org.testng.Assert.failNotEquals(Assert.java:1578) at org.testng.Assert.assertEqualsImpl(Assert.java:150) at org.testng.Assert.assertEquals(Assert.java:132) at org.testng.Assert.assertEquals(Assert.java:656) at org.testng.Assert.assertEquals(Assert.java:666) at com.juaracoding.definition.ImportAbsenStepDefinition.getMessage(ImportAbsenStepDefinition.java:90) at ?.Keluar pesan dengan "Gagal import excel" jika status "gagal".(file:///home/hendra/Documents/SQATest/import-hadir-test/src/test/resources/features/ImportAbsen.feature:11) * Not displayable characters are replaced by '?'. </pre>		

## Test Case Import Cuti

<b>FAILED</b>	DURATION - 18.126 s	Scenarios		Steps	
/ 8:37:50.383 AM // 8:38:08.509 AM /		Total - 5	5	Total - 40	40
		Pass - 2		Pass - 37	
		Fail - 3		Fail - 3	
		Skip - 0		Skip - 0	

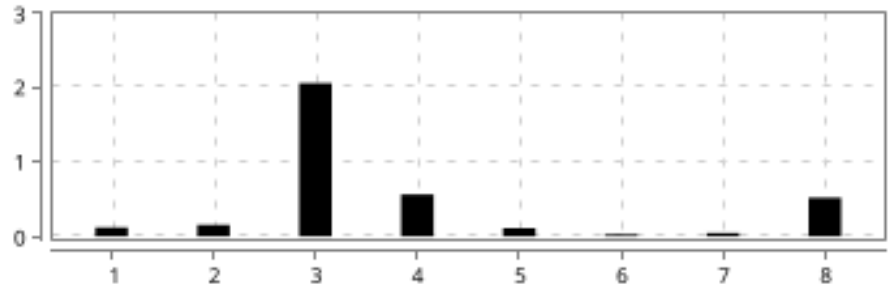

## Import Import Cuti dengan berbagai value

<div><div>PASSED</div><div>DURATION - 3.810 s</div></div>		<div></div>	<div>Steps</div> <div>Total - 8</div> <div>Pass - 8</div> <div>Fail - 0</div> <div>Skip - 0</div>	<div></div>
/ 8:37:50.383 AM // 8:37:54.193 AM /				
Test Case Import Cuti				

#	Step / Hook Details	Status	Duration
1	Given Saya membuka browser dan mengakses halaman login web.	PASSED	0.267 s
2	When menginput username "admin@hadir.com" dan password "MagangSQA_JC@123" login.	PASSED	0.158 s
3	And Masuk di dashboard dan mengakses import di sidebar.	PASSED	2.065 s
4	And Pilih Import Cuti.	PASSED	0.565 s
5	And Pilih Download Template Import Cuti.	PASSED	0.132 s
6	And Upload file "Template_Cuti_Hadir.xlsx" ke kolom Import Cuti.	PASSED	0.047 s

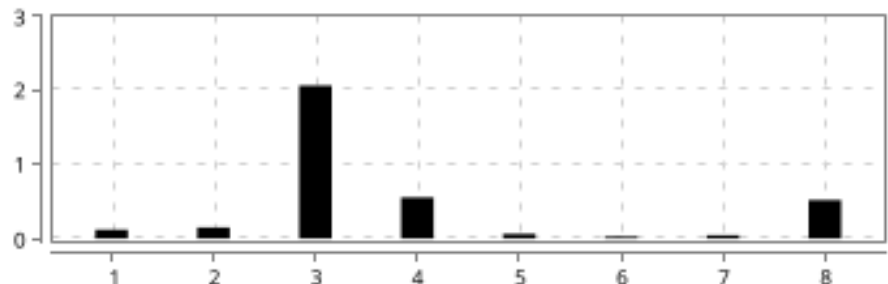

#	Step / Hook Details	Status	Duration
7	And Tekan tombol import untuk upload file ke Import Cuti.	PASSED	0.048 s
8	Then Keluar alert dengan isi "Berhasil import excel" jika status "sukses".	PASSED	0.523 s

### Import Import Cuti dengan berbagai value

<div>PASSED</div>	<div>DURATION - 3.602 s</div>	<div></div>	<div><div>Steps</div><div>Total - 8</div><div>Pass - 8</div><div>Fail - 0</div><div>Skip - 0</div></div> <div></div>
<div>/ 8:37:54.200 AM // 8:37:57.802 AM /</div>			
<div>Test Case Import Cuti</div>			



#	Step / Hook Details	Status	Duration
1	Given Saya membuka browser dan mengakses halaman login web.	PASSED	0.120 s
2	When menginput username "admin@hadir.com" dan password "MagangSQA_JC@123" login.	PASSED	0.153 s
3	And Masuk di dashboard dan mengakses import di sidebar.	PASSED	2.060 s
4	And Pilih Import Cuti.	PASSED	0.564 s
5	And Pilih Download Template Import Cuti.	PASSED	0.110 s
6	And Upload file "Template_Cuti_Hadir_Tanpa_Nama.xlsx" ke kolom Import Cuti.	PASSED	0.025 s
7	And Tekan tombol import untuk upload file ke Import Cuti.	PASSED	0.042 s
8	Then Keluar alert dengan isi "Berhasil import excel" jika status "sukses".	PASSED	0.521 s

### Import Import Cuti dengan berbagai value

<div>FAILED</div> <div>DURATION - 3.541 s</div>		<div></div>	<div>Steps</div> <div>Total - 8</div> <div>Pass - 7</div> <div>Fail - 1</div> <div>Skip - 0</div>	<div></div>
/ 8:37:57.807 AM // 8:38:01.348 AM /				
Test Case Import Cuti				

#	Step / Hook Details	Status	Duration
1	Given Saya membuka browser dan mengakses halaman login web.	PASSED	0.117 s
2	When menginput username "admin@hadir.com" dan password "MagangSQA_JC@123" login.	PASSED	0.149 s
3	And Masuk di dashboard dan mengakses import di sidebar.	PASSED	2.063 s
4	And Pilih Import Cuti.	PASSED	0.556 s
5	And Pilih Download Template Import Cuti.	PASSED	0.063 s
6	And Upload file "Template_Cuti_Hadir_Tanpa_NIK.xlsx" ke kolom Import Cuti.	PASSED	0.027 s
7	And Tekan tombol import untuk upload file ke Import Cuti.	PASSED	0.043 s
8	Then Keluar alert dengan isi "Gagal import excel" jika status "gagal".  java.lang.AssertionError: expected [Gagal import excel] but found [Berhasil import excel] at org.testng.Assert.fail(Assert.java:111) at org.testng.Assert.failNotEquals(Assert.java:1578) at org.testng.Assert.assertEqualsImpl(Assert.java:150) at org.testng.Assert.assertEquals(Assert.java:132) at org.testng.Assert.assertEquals(Assert.java:656) at org.testng.Assert.assertEquals(Assert.java:666) at com.juaracoding.definition.ImportCutiStepDefinition.getMessage(ImportCutiStepDefinition.java:90) at ?.Keluar alert dengan isi "Gagal import excel" jika status "gagal".(file:///home/hendra/Documents/SQATest/import-hadir-test/src/test/resources/features/ImportCuti.feature:11) * Not displayable characters are replaced by '?'.	FAILED	0.521 s

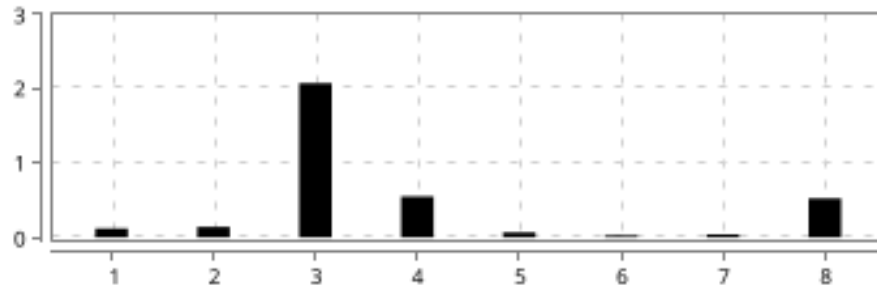

### Import Import Cuti dengan berbagai value

<div>FAILED</div> <div>DURATION - 3.607 s</div>		<div><table><caption>Bar Chart Data</caption><thead><tr><th>Step</th><th>Frequency</th></tr></thead><tbody><tr><td>1</td><td>0</td></tr><tr><td>2</td><td>0</td></tr><tr><td>3</td><td>2</td></tr><tr><td>4</td><td>1</td></tr><tr><td>5</td><td>0</td></tr><tr><td>6</td><td>0</td></tr><tr><td>7</td><td>0</td></tr><tr><td>8</td><td>1</td></tr></tbody></table></div>	Step	Frequency	1	0	2	0	3	2	4	1	5	0	6	0	7	0	8	1	<div>Steps</div> <div>Total - 8</div> <div>Pass - 7</div> <div>Fail - 1</div> <div>Skip - 0</div>	<div></div>
Step	Frequency																					
1	0																					
2	0																					
3	2																					
4	1																					
5	0																					
6	0																					
7	0																					
8	1																					
<div>/ 8:38:01.354 AM // 8:38:04.961 AM /</div>																						
<div>Test Case Import Cuti</div>																						

#	Step / Hook Details	Status	Duration
1	Given Saya membuka browser dan mengakses halaman login web.	PASSED	0.119 s
2	When menginput username "admin@hadir.com" dan password "MagangSQA_JC@123" login.	PASSED	0.146 s
3	And Masuk di dashboard dan mengakses import di sidebar.	PASSED	2.060 s
4	And Pilih Import Cuti.	PASSED	0.556 s
5	And Pilih Download Template Import Cuti.	PASSED	0.120 s

#	Step / Hook Details	Status	Duration
6	And Upload file "Template_Cuti_Hadir_Tanpa_Tanggal.xlsx" ke kolom Import Cuti.	PASSED	0.034 s
7	And Tekan tombol import untuk upload file ke Import Cuti.	PASSED	0.046 s
8	Then Keluar alert dengan isi "Gagal import excel" jika status "gagal".  <pre>java.lang.AssertionError: expected [Gagal import excel] but found [Berhasil import excel]     at org.testng.Assert.fail(Assert.java:111)     at org.testng.Assert.failNotEquals(Assert.java:1578)     at org.testng.Assert.assertEqualsImpl(Assert.java:150)     at org.testng.Assert.assertEquals(Assert.java:132)     at org.testng.Assert.assertEquals(Assert.java:656)     at org.testng.Assert.assertEquals(Assert.java:666)     at com.juaracoding.definition.ImportCutiStepDefinition.getMessage(ImportCutiStepDefinition.java:90)     at ?.Keluar alert dengan isi "Gagal import excel" jika status "gagal".(file:///home/hendra/Documents/SQATest/import-hadir-test/src/test/resources/features/ImportCuti.feature:11)     * Not displayable characters are replaced by '?'. </pre>	FAILED	0.521 s


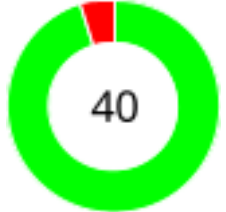
### Import Import Cuti dengan berbagai value

FAILED		DURATION - 3.544 s			<div>Steps</div> <div>Total - 8</div> <div>Pass - 7</div> <div>Fail - 1</div> <div>Skip - 0</div>	
/ 8:38:04.965 AM // 8:38:08.509 AM /						
Test Case Import Cuti						

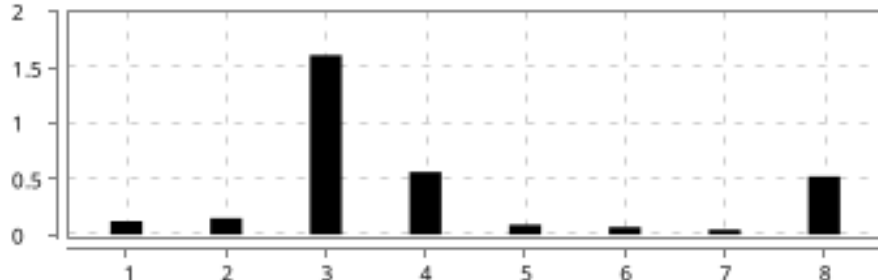

#	Step / Hook Details	Status	Duration
1	Given Saya membuka browser dan mengakses halaman login web.	PASSED	0.118 s
2	When menginput username "admin@hadir.com" dan password "MagangSQA_JC@123" login.	PASSED	0.143 s
3	And Masuk di dashboard dan mengakses import di sidebar.	PASSED	2.072 s
4	And Pilih Import Cuti.	PASSED	0.552 s
5	And Pilih Download Template Import Cuti.	PASSED	0.065 s
6	And Upload file "Template_Cuti_Hadir.pdf" ke kolom Import Cuti.	PASSED	0.027 s
7	And Tekan tombol import untuk upload file ke Import Cuti.	PASSED	0.040 s
8	Then Keluar alert dengan isi "*File harus berupa file Excel (.xls atau .xlsx)" jika status "gagal".  <pre>java.lang.AssertionError: expected [*File harus berupa file Excel (.xls atau .xlsx)] but found []     at org.testng.Assert.fail(Assert.java:111) </pre>	FAILED	0.522 s

#	Step / Hook Details	Status	Duration
	<pre> at org.testng.Assert.failNotEquals(Assert.java:1578) at org.testng.Assert.assertEqualsImpl(Assert.java:150) at org.testng.Assert.assertEquals(Assert.java:132) at org.testng.Assert.assertEquals(Assert.java:656) at org.testng.Assert.assertEquals(Assert.java:666) at com.juaracoding.definition.ImportCutiStepDefinition.getMessage(ImportCutiStepDefinition.java:90) at ?.Keluar alert dengan isi "**File harus berupa file Excel (.xls atau .xlsx)" jika status "gagal".(file:///home/hendra/Documents/SQATest/import-hadir-test/src/test/resources/features/ImportCuti.feature:11) * Not displayable characters are replaced by '?'. </pre>		

## Test Case Import Status Aktif

<b>FAILED</b>	DURATION - 17.090 s	Scenarios Total - 5 Pass - 3 Fail - 2 Skip - 0		Steps Total - 40 Pass - 38 Fail - 2 Skip - 0	
/ 8:38:08.514 AM // 8:38:25.604 AM /					

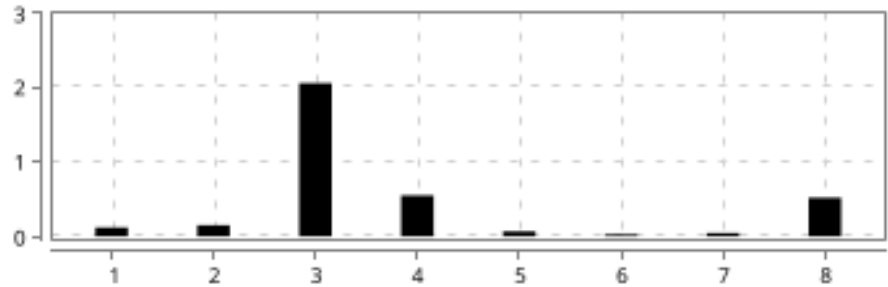

## Import Status Aktif dengan berbagai value

<b>PASSED</b>	DURATION - 3.165 s		Steps Total - 8 Pass - 8 Fail - 0 Skip - 0	
/ 8:38:08.514 AM // 8:38:11.679 AM /				
Test Case Import Status Aktif				

#	Step / Hook Details	Status	Duration
1	Given Saya buka browser dan mengakses halaman login.	PASSED	0.121 s
2	When memasukkan username "admin@hadir.com" dan password "MagangSQA_JC@123" login.	PASSED	0.146 s
3	And Masuk menu dashboard dan akses import di sidebar.	PASSED	1.612 s
4	And Pilih Import Status Aktif.	PASSED	0.562 s
5	And Pilih Download Template Status Aktif.	PASSED	0.088 s
6	And Upload file "DATA_STATUS_USER.xlsx" ke kolom Status Aktif .	PASSED	0.067 s

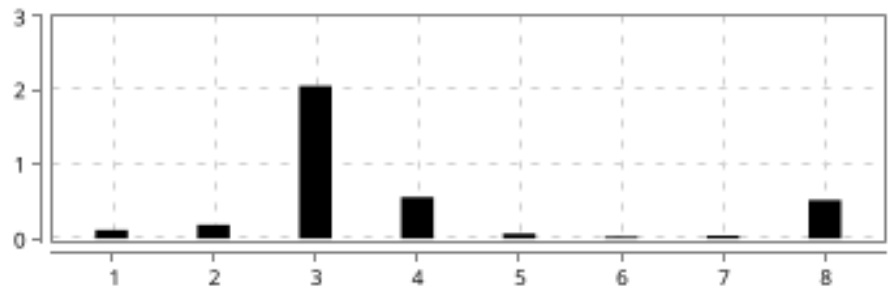

#	Step / Hook Details	Status	Duration
7	And Tekan tombol import untuk upload file ke Status Aktif.	PASSED	0.045 s
8	Then Keluar pesan status aktif dengan "Berhasil import excel" jika status "sukses".	PASSED	0.521 s

### Import Status Aktif dengan berbagai value

<b>PASSED</b>		DURATION - 3.534 s			<b>Steps</b> Total - 8 Pass - 8 Fail - 0 Skip - 0		
/ 8:38:11.683 AM // 8:38:15.217 AM /							
Test Case Import Status Aktif							

#	Step / Hook Details	Status	Duration
1	Given Saya buka browser dan mengakses halaman login.	PASSED	0.118 s
2	When memasukkan username "admin@hadir.com" dan password "MagangSQA_JC@123" login.	PASSED	0.149 s
3	And Masuk menu dashboard dan akses import di sidebar.	PASSED	2.060 s
4	And Pilih Import Status Aktif.	PASSED	0.552 s
5	And Pilih Download Template Status Aktif.	PASSED	0.065 s
6	And Upload file "DATA_STATUS_USER_Tanpa_Nama.xlsx" ke kolom Status Aktif .	PASSED	0.026 s
7	And Tekan tombol import untuk upload file ke Status Aktif.	PASSED	0.044 s
8	Then Keluar pesan status aktif dengan "Berhasil import excel" jika status "sukses".	PASSED	0.518 s

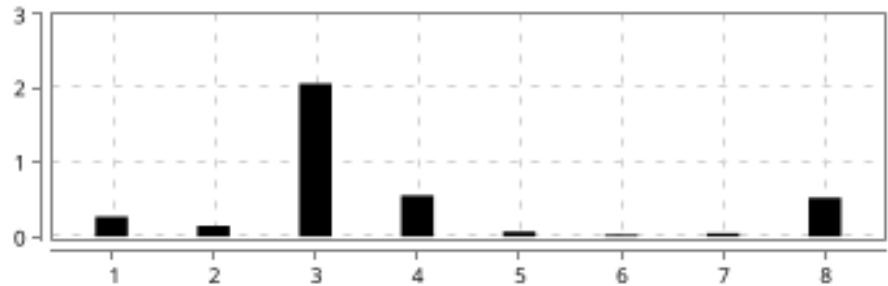

### Import Status Aktif dengan berbagai value

<div>FAILED</div> <div>DURATION - 3.572 s</div>		<div></div>	<div>Steps</div> <div>Total - 8</div> <div>Pass - 7</div> <div>Fail - 1</div> <div>Skip - 0</div>	<div></div>
/ 8:38:15.221 AM // 8:38:18.793 AM /				
Test Case Import Status Aktif				



#	Step / Hook Details	Status	Duration
1	Given Saya buka browser dan mengakses halaman login.	PASSED	0.115 s
2	When memasukkan username "admin@hadir.com" dan password "MagangSQA_JC@123" login.	PASSED	0.185 s
3	And Masuk menu dashboard dan akses import di sidebar.	PASSED	2.059 s
4	And Pilih Import Status Aktif.	PASSED	0.559 s
5	And Pilih Download Template Status Aktif.	PASSED	0.064 s
6	And Upload file "DATA_STATUS_USER_Blank.xlsx" ke kolom Status Aktif .	PASSED	0.027 s
7	And Tekan tombol import untuk upload file ke Status Aktif.	PASSED	0.041 s
8	Then Keluar pesan status aktif dengan "Gagal import excel" jika status "gagal".	FAILED	0.520 s
	<pre>java.lang.AssertionError: expected [Gagal import excel] but found [Berhasil import excel]     at org.testng.Assert.fail(Assert.java:111)     at org.testng.Assert.failNotEquals(Assert.java:1578)     at org.testng.Assert.assertEqualsImpl(Assert.java:150)     at org.testng.Assert.assertEquals(Assert.java:132)     at org.testng.Assert.assertEquals(Assert.java:656)     at org.testng.Assert.assertEquals(Assert.java:666)     at com.juaracoding.definition.ImportStatusAktifStepDefinition.getMessage(ImportStatusAktifStepDefinition.java:89)     at ?.Keluar pesan status aktif dengan "Gagal import excel" jika status "gagal".(file:///home/hendra/Documents/SQATest/import-hadir-test/src/test/resources/features/ImportStatusAktif.feature:11)     * Not displayable characters are replaced by '?'. </pre>		

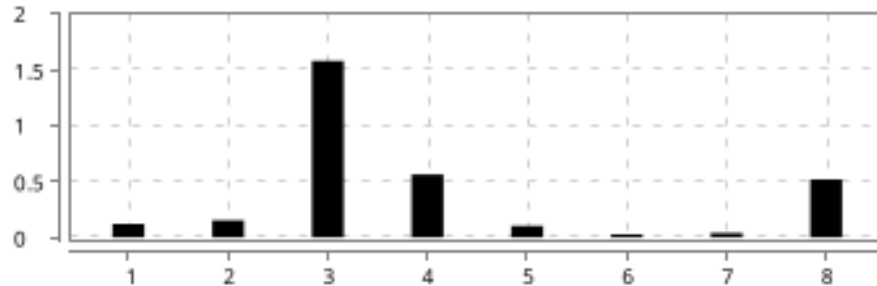

### Import Status Aktif dengan berbagai value

FAILED		DURATION - 3.692 s			Steps Total - 8 Pass - 7 Fail - 1 Skip - 0	
/ 8:38:18.799 AM // 8:38:22.491 AM /						
Test Case Import Status Aktif						

#	Step / Hook Details	Status	Duration
1	Given Saya buka browser dan mengakses halaman login.	PASSED	0.268 s
2	When memasukkan username "admin@hadir.com" dan password "MagangSQA_JC@123" login.	PASSED	0.147 s
3	And Masuk menu dashboard dan akses import di sidebar.	PASSED	2.061 s
4	And Pilih Import Status Aktif.	PASSED	0.555 s
5	And Pilih Download Template Status Aktif.	PASSED	0.065 s


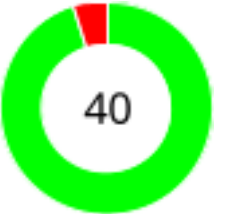
#	Step / Hook Details	Status	Duration
6	And Upload file "DATA_STATUS_USER_Tanpa_NIK.xlsx" ke kolom Status Aktif .	PASSED	0.028 s
7	And Tekan tombol import untuk upload file ke Status Aktif.	PASSED	0.043 s
8	Then Keluar pesan status aktif dengan "Gagal import excel" jika status "gagal".  <pre>java.lang.AssertionError: expected [Gagal import excel] but found [Berhasil import excel]     at org.testng.Assert.fail(Assert.java:111)     at org.testng.Assert.failNotEquals(Assert.java:1578)     at org.testng.Assert.assertEqualsImpl(Assert.java:150)     at org.testng.Assert.assertEquals(Assert.java:132)     at org.testng.Assert.assertEquals(Assert.java:656)     at org.testng.Assert.assertEquals(Assert.java:666)     at com.juaracoding.definition.ImportStatusAktifStepDefinition.getMessage(ImportStatusAktifStepDefinition.java:89)     at ?.Keluar pesan status aktif dengan "Gagal import excel" jika status "gagal".(file:///home/hendra/Documents/SQATest/import-hadir-test/src/test/resources/features/ImportStatusAktif.feature:11)     * Not displayable characters are replaced by '?'. </pre>	FAILED	0.523 s

### Import Status Aktif dengan berbagai value

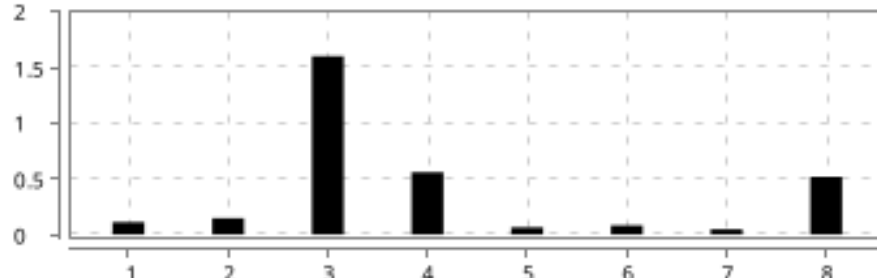

PASSED		DURATION - 3.108 s			<div>Steps</div> <div>Total - 8</div> <div>Pass - 8</div> <div>Fail - 0</div> <div>Skip - 0</div>	
/ 8:38:22.496 AM // 8:38:25.604 AM /						
Test Case Import Status Aktif						

#	Step / Hook Details	Status	Duration
1	Given Saya buka browser dan mengakses halaman login.	PASSED	0.121 s
2	When memasukkan username "admin@hadir.com" dan password "MagangSQA_JC@123" login.	PASSED	0.152 s
3	And Masuk menu dashboard dan akses import di sidebar.	PASSED	1.581 s
4	And Pilih Import Status Aktif.	PASSED	0.562 s
5	And Pilih Download Template Status Aktif.	PASSED	0.104 s
6	And Upload file "DATA_STATUS_USER_Tanpa_Status.xlsx" ke kolom Status Aktif .	PASSED	0.026 s
7	And Tekan tombol import untuk upload file ke Status Aktif.	PASSED	0.039 s
8	Then Keluar pesan status aktif dengan "*File harus berupa file Excel (.xls atau .xlsx)" jika status "gagal".	PASSED	0.520 s

## Test Case Import Struktur User

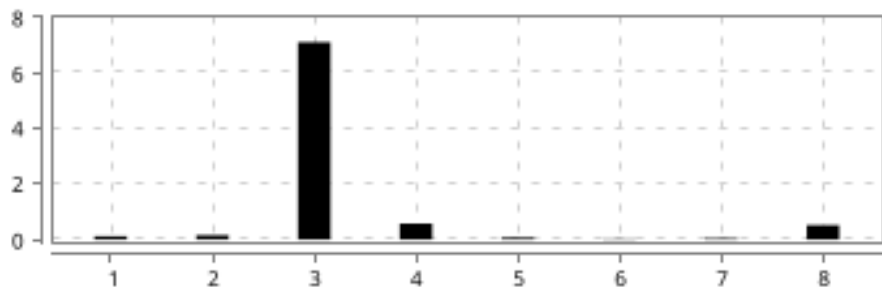

<b>FAILED</b>	DURATION - 21.611 s	Scenarios Total - 5 Pass - 3 Fail - 2 Skip - 0		Steps Total - 40 Pass - 38 Fail - 2 Skip - 0	
/ 8:38:25.608 AM // 8:38:47.219 AM /					

## Import Struktur User dengan berbagai value

<div>PASSED</div>	<div>DURATION - 3.140 s</div>	<div></div>	<div>Steps</div> <div>Total - 8</div> <div>Pass - 8</div> <div>Fail - 0</div> <div>Skip - 0</div>	<div></div>
<div>/ 8:38:25.608 AM // 8:38:28.748 AM /</div>				
<div>Test Case Import Struktur User</div>				

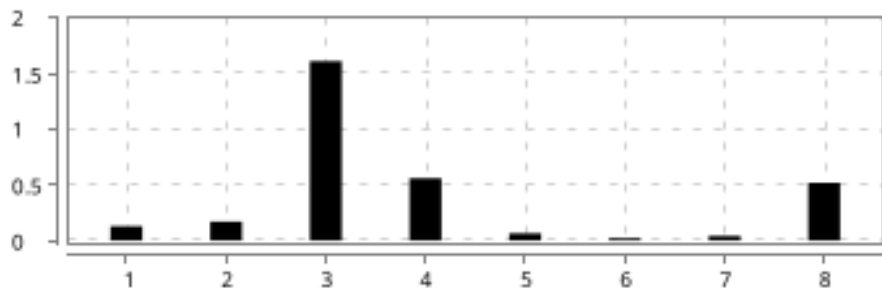

#	Step / Hook Details	Status	Duration
1	Given Saya buka browser dan mengakses halaman login web.	PASSED	0.112 s
2	When input username "admin@hadir.com" dan password "MagangSQA_JC@123" login.	PASSED	0.148 s
3	And Masuk di dashboard dan akses import di sidebar.	PASSED	1.603 s
4	And Pilih Import Struktur User.	PASSED	0.561 s
5	And Pilih Download Template Struktur User.	PASSED	0.065 s
6	And Upload file "DATA_STRUKTUR_USER.xlsx" ke kolom Struktur User.	PASSED	0.081 s
7	And Tekan tombol import untuk upload file ke Struktur User.	PASSED	0.047 s
8	Then Keluar pesan dengan isi "Berhasil import excel" jika status "sukses".	PASSED	0.520 s

## Import Struktur User dengan berbagai value

<div>PASSED</div>	<div>DURATION - 8.597 s</div>	<div></div>	<div>Steps</div> <div>Total - 8</div> <div>Pass - 8</div> <div>Fail - 0</div> <div>Skip - 0</div>	<div></div>
<div>/ 8:38:28.752 AM // 8:38:37.349 AM /</div>				
<div>Test Case Import Struktur User</div>				

#	Step / Hook Details	Status	Duration
1	Given Saya buka browser dan mengakses halaman login web.	PASSED	0.120 s
2	When input username "admin@hadir.com" dan password "MagangSQA_JC@123" login.	PASSED	0.151 s
3	And Masuk di dashboard dan akses import di sidebar.	PASSED	7.097 s
4	And Pilih Import Struktur User.	PASSED	0.570 s
5	And Pilih Download Template Struktur User.	PASSED	0.068 s
6	And Upload file "DATA_STRUKTUR_USER_Tanpa_Nama.xlsx" ke kolom Struktur User.	PASSED	0.026 s
7	And Tekan tombol import untuk upload file ke Struktur User.	PASSED	0.042 s
8	Then Keluar pesan dengan isi "Berhasil import excel" jika status "sukses".	PASSED	0.521 s

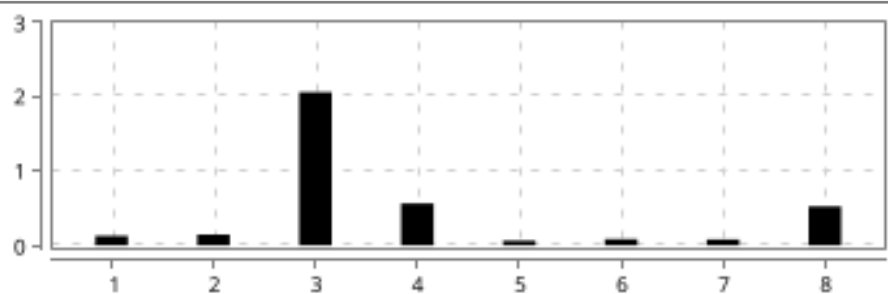

### Import Struktur User dengan berbagai value

<div>FAILED</div> <div>DURATION - 3.125 s</div>		<div></div>	<div>Steps</div> <div>Total - 8</div> <div>Pass - 7</div> <div>Fail - 1</div> <div>Skip - 0</div>	<div></div>
<div>/ 8:38:37.352 AM // 8:38:40.477 AM /</div>				
<div>Test Case Import Struktur User</div>				

#	Step / Hook Details	Status	Duration
1	Given Saya buka browser dan mengakses halaman login web.	PASSED	0.130 s
2	When input username "admin@hadir.com" dan password "MagangSQA_JC@123" login.	PASSED	0.171 s
3	And Masuk di dashboard dan akses import di sidebar.	PASSED	1.613 s
4	And Pilih Import Struktur User.	PASSED	0.560 s
5	And Pilih Download Template Struktur User.	PASSED	0.065 s

#	Step / Hook Details	Status	Duration
6	And Upload file "DATA_STRUKTUR_USER_Blank.xlsx" ke kolom Struktur User.	PASSED	0.022 s
7	And Tekan tombol import untuk upload file ke Struktur User.	PASSED	0.042 s
8	Then Keluar pesan dengan isi "Gagal import excel" jika status "gagal".  <pre>java.lang.AssertionError: expected [Gagal import excel] but found [Berhasil import excel]     at org.testng.Assert.fail(Assert.java:111)     at org.testng.Assert.failNotEquals(Assert.java:1578)     at org.testng.Assert.assertEqualsImpl(Assert.java:150)     at org.testng.Assert.assertEquals(Assert.java:132)     at org.testng.Assert.assertEquals(Assert.java:656)     at org.testng.Assert.assertEquals(Assert.java:666)     at com.juaracoding.definition.ImportStrukturUserStepDefinition.getMessage(ImportStrukturUserStepDefinition.java:90)     at ?.Keluar pesan dengan isi "Gagal import excel" jika status "gagal".(file:///home/hendra/Documents/SQATest/import-hadir-test/src/test/resources/features/ImportStrukturUser.feature:11)     * Not displayable characters are replaced by '?'. </pre>	FAILED	0.518 s

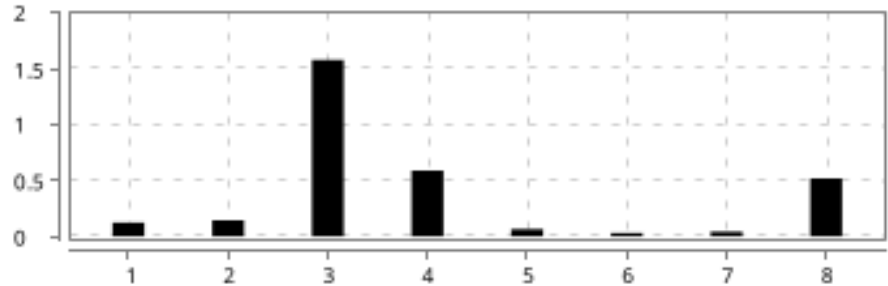

### Import Struktur User dengan berbagai value

FAILED		DURATION - 3.641 s			<div>Steps</div> <div>Total - 8</div> <div>Pass - 7</div> <div>Fail - 1</div> <div>Skip - 0</div>	
/ 8:38:40.480 AM // 8:38:44.121 AM /						
Test Case Import Struktur User						

#	Step / Hook Details	Status	Duration
1	Given Saya buka browser dan mengakses halaman login web.	PASSED	0.126 s
2	When input username "admin@hadir.com" dan password "MagangSQA_JC@123" login.	PASSED	0.145 s
3	And Masuk di dashboard dan akses import di sidebar.	PASSED	2.058 s
4	And Pilih Import Struktur User.	PASSED	0.561 s
5	And Pilih Download Template Struktur User.	PASSED	0.062 s
6	And Upload file "DATA_STRUKTUR_USER_Tanpa_NIK.xlsx" ke kolom Struktur User.	PASSED	0.085 s
7	And Tekan tombol import untuk upload file ke Struktur User.	PASSED	0.079 s
8	Then Keluar pesan dengan isi "Gagal import excel" jika status "gagal".  <pre>java.lang.AssertionError: expected [Gagal import excel] but found [Berhasil import excel]     at org.testng.Assert.fail(Assert.java:111) </pre>	FAILED	0.522 s

#	Step / Hook Details	Status	Duration
	<pre> at org.testng.Assert.failNotEquals(Assert.java:1578) at org.testng.Assert.assertEqualsImpl(Assert.java:150) at org.testng.Assert.assertEquals(Assert.java:132) at org.testng.Assert.assertEquals(Assert.java:656) at org.testng.Assert.assertEquals(Assert.java:666) at com.juaracoding.definition.ImportStrukturUserStepDefinition.getMessage(ImportStrukturUserStepDefinition.java:90) at ?.Keluar pesan dengan isi "Gagal import excel" jika status "gagal".(file:///home/hendra/Documents/SQATest/import-hadir-test/src/test/resources/features/ImportStrukturUser.feature:11) * Not displayable characters are replaced by '?'. </pre>		

### Import Struktur User dengan berbagai value

<div>PASSED</div> <div>DURATION - 3.095 s</div>	<div></div>	<div>Steps</div> <div>Total - 8</div> <div>Pass - 8</div> <div>Fail - 0</div> <div>Skip - 0</div>	<div></div>
<div>/ 8:38:44.124 AM // 8:38:47.219 AM /</div>			
<div>Test Case Import Struktur User</div>			

#	Step / Hook Details	Status	Duration
1	Given Saya buka browser dan mengakses halaman login web.	PASSED	0.123 s
2	When input username "admin@hadir.com" dan password "MagangSQA_JC@123" login.	PASSED	0.145 s
3	And Masuk di dashboard dan akses import di sidebar.	PASSED	1.581 s
4	And Pilih Import Struktur User.	PASSED	0.589 s
5	And Pilih Download Template Struktur User.	PASSED	0.065 s
6	And Upload file "Testing.txt" ke kolom Struktur User.	PASSED	0.029 s
7	And Tekan tombol import untuk upload file ke Struktur User.	PASSED	0.041 s
8	Then Keluar pesan dengan isi "*File harus berupa file Excel (.xls atau .xlsx)" jika status "gagal".	PASSED	0.520 s