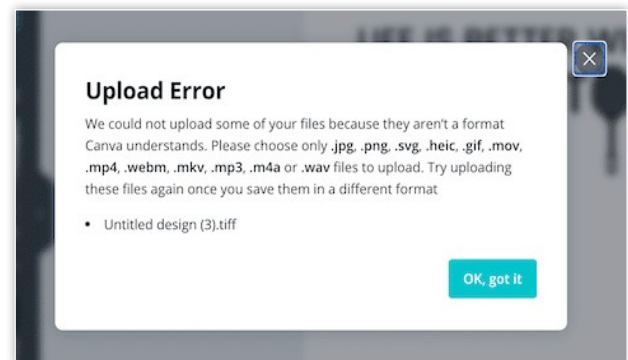
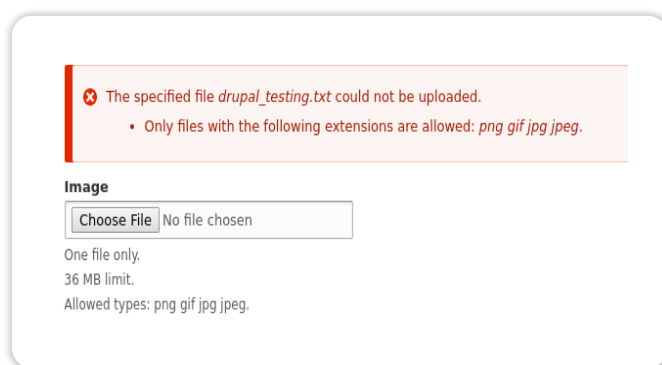


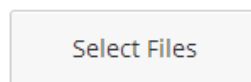
Introduction

As we explore any topic, we get a better understanding of it. I have tried my best to provide clear and simple content for others. This report talks about **MIME (Multipurpose Internet Mail Extensions)** and different types of files it handles. It focuses mainly on the "finfo" class in PHP, which helps identify file types and ensure they are correct. This should help readers understand why MIME is important in **web development** and keeping data secure.

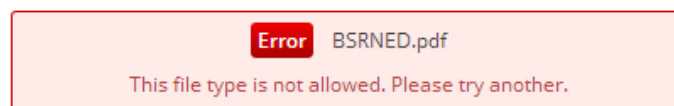
As the internet grows, we encounter/find a variety of file extensions essential for managing data—whether securely storing information or effectively displaying it. MIME plays a crucial role in basic activities such as sending and receiving files over the internet and primarily storing them in databases.
(Below are links for reference to explore various file extensions used on the internet.)



Drop files anywhere to upload



Dismiss Errors



Maximum upload file size: 2MB.

Source: <https://github.com/pods-framework/pods/issues/2090>

So, What exactly is MIME?

MIME (Multipurpose Internet Mail Extensions) is crucial for internet communication by defining how different types of files can be exchanged universally. It ensures that applications interpret and handle files uniformly, regardless of their operating systems or software. This standard uses MIME types, such as "image/jpeg" for JPEG images and "application/pdf" for PDF documents, to accurately identify file formats.

These standards facilitate:

- **Transmission of Non-Textual Content:** MIME enables the exchange of images, audio clips, and other binary files over the internet, supporting diverse media formats seamlessly.
- **Use of Non-US-ASCII Character Sets:** It allows messages to be transmitted in character sets beyond the basic US-ASCII, accommodating international languages and diverse textual content.
- **Batch Transmission of Multiple Files:** MIME supports bundling multiple files into a single transmission, enhancing efficiency in data transfers and communications.

By adhering to MIME standards, internet protocols and applications can ensure files are correctly identified, processed, and transmitted securely, enhancing compatibility and facilitating seamless communication across global networks.

[**US-ASCII** stands for "American Standard Code for Information Interchange," defining a 7-bit character encoding scheme for representing text in computers, **encompassing** English alphabet letters, digits, punctuation, and control characters.]

text/html: HTML files
text/plain: Plain text
application/json: JSON data
application/xml: XML data
image/jpeg: JPEG images
image/png: PNG images
application/pdf: PDF files
application/zip: ZIP files



**Common
MIME Types**

Understanding MIME types with http communication.

In a typical interaction, the client initiates communication by sending an HTTP request to the server, which then responds accordingly using the HTTP protocol.

We can consider below classifications when a file upload process takes place:

1) Request:

When a client uploads a file, it includes the file within an HTTP POST request to the server. This request contains crucial metadata, such as the file's MIME type (e.g., image/jpeg, application/pdf).

2) Server Validation:

Upon receiving the file, the server identifies its MIME type using tools like PHP's `fileinfo_file` function. This ensures that the file's declared type matches its actual content. The server then compares this MIME type against a predefined list of acceptable types to verify its legitimacy.

3) Response:

If the MIME type is approved, the server proceeds to handle the file, such as storing it in a designated directory, and sends a success response to the client. If the MIME type is unrecognized or not permitted, the server rejects the file upload and sends an error response back to the client, thereby maintaining security and data integrity.

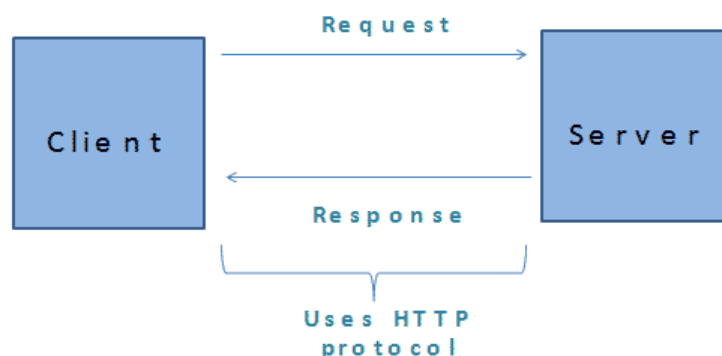


Image02: http request/response

Technical Implementation (An example would make better)

As we've learned about MIME and its role in HTTP requests and responses, let's consider an example that demonstrates this concept.

Below is a small program that illustrates how the `finfo` class in PHP, along with MySQL, plays a crucial role in file validation.

```
<?php
$file = 'path/to/your/file.jpg';

$finfo = finfo_open(FILEINFO_MIME_TYPE);// return mime type
$mimeType = finfo_file($finfo, $file);

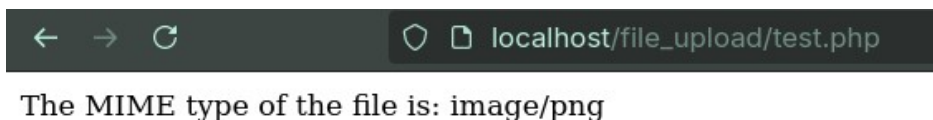
finfo_close($finfo);

echo $mimeType; // Output : image/jpeg
?>
```

The above program does these steps below:

1. Define the file path(**\$file**).
2. a file info resource to get the MIME type(**\$finfo**).
3. Use `finfo_file` to get the MIME type of the file(**\$mimeType**).
4. Close the file info resource(**finfo_close()**).
5. Output the MIME type(**echo**).

As program been executed, we'll get a output similar like this:



```
← → ↻ localhost/file_upload/test.php
The MIME type of the file is: image/png
```

How can this be incorporated into a webpage?

Let us take a simple webpage connecting to database, using php and with some essential credentials.

```
<!DOCTYPE html>
<html lang="en">
<head>
  <meta charset="UTF-8">
  <meta name="viewport" content="width=device-width, initial-scale=1.0">
  <title>File Upload Example</title>
  <style>
    body {
      font-family: Arial, sans-serif;
      background-color: #f0f0f0;
      display: flex;
      justify-content: center;
      align-items: center;
      height: 100vh;
    }
    .upload-container {
      background: #fff;
      padding: 20px;
      border-radius: 5px;
      box-shadow: 0 0 10px rgba(0, 0, 0, 0.1);
    }
    .upload-container h2 {
      margin-top: 0;
    }
    .upload-container input[type="file"] {
      margin: 10px 0;
    }
  </style>
</head>
<body>
  <div class="upload-container">
    <h2>Upload a File</h2>
    <form action="example01.php" method="POST" enctype="multipart/form-data">
      <input type="file" name="uploaded_file" required>
      <button type="submit">Upload</button>
    </form>
  </div>
</body>
</html>
```

example01.html

```

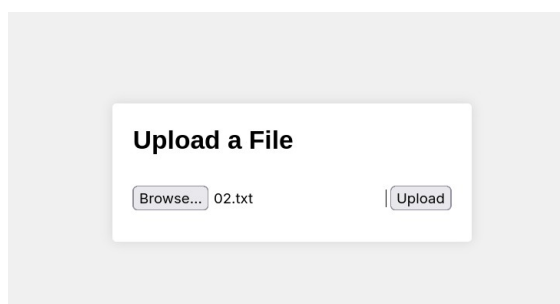
<?php
if ($_SERVER['REQUEST_METHOD'] == 'POST') {
    // Check if file was uploaded without errors
    if (isset($_FILES['uploaded_file']) && $_FILES['uploaded_file']['error'] === UPLOAD_ERR_OK) {
        $file = $_FILES['uploaded_file'];
        // Check MIME type
        $allowedTypes = ['image/jpeg', 'image/png', 'application/pdf'];
        $fileType = mime_content_type($file['tmp_name']);
        if (in_array($fileType, $allowedTypes)) {
            // Read file content
            @var $fileContent = file_get_contents($file['tmp_name']);
            $fileContent = addslashes($fileContent); // Escape special characters
            // Database connection details
            $dbHost = 'localhost';
            $dbUser = 'phpmyadmin';
            $dbPass = 'your_password';
            $dbName = 'database01';
            // Connect to database
            $conn = new mysqli($dbHost, $dbUser, $dbPass, $dbName);
            if ($conn->connect_error) {
                die("Connection failed: " . $conn->connect_error);
            }
            $fileName = $conn->real_escape_string($file['name']);
            $sql = "INSERT INTO uploaded_files (filename, filedata) VALUES ('$fileName', '$fileContent')";
            if ($conn->query($sql) === TRUE) {
                echo "File uploaded successfully.";
            } else {
                echo "Error: " . $sql . "<br>" . $conn->error;
            }
            // Close connection
            $conn->close();
        } else {
            echo "Invalid file type. Allowed types are JPEG, PNG, and PDF.";
        }
    } else {
        echo "Error uploading file.";
    }
} else {
    echo "Invalid request method.";
}
?>

```

example01.php

Output:

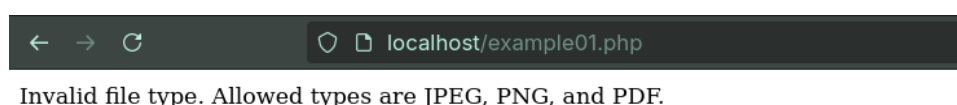
a)



here:

- text file been uploaded
- output by validating file is below.

b)



Conclusion

In summary, MIME (Multipurpose Internet Mail Extensions) plays a vital role in modern internet communication by enabling the seamless transmission of various types of content, including text, images, audio, and video, across email systems and web browsers. By understanding MIME types and implementing MIME type validation, developers can ensure that files are handled correctly and securely, preventing potential security vulnerabilities. The use of tools like the `finfo` class in PHP exemplifies how MIME can be integrated into web applications for effective file type management. As the internet continues to evolve, the importance of MIME in maintaining secure and efficient data exchange will only grow, highlighting its significance in the future of web development and online communication.



**MIME LIST
WEBPAGES**
(SCAN AND VIEW
LIST OF FILE TYPES)

