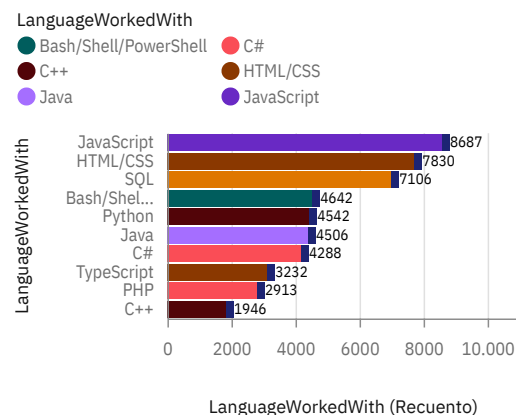
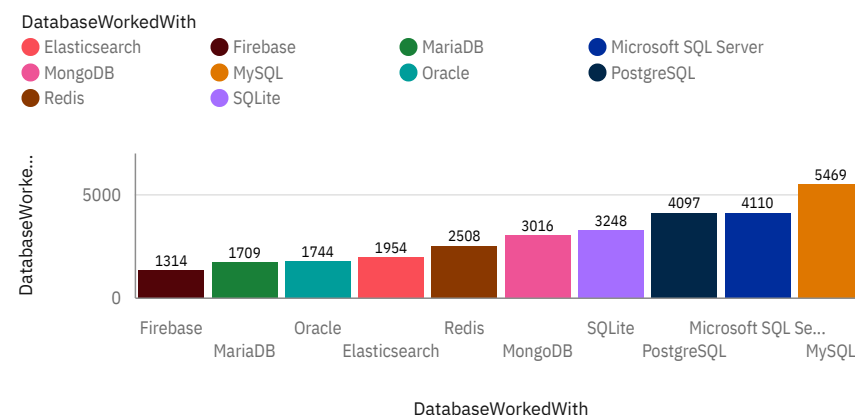


Current Technology


Top 10 LanguageWorkedWith



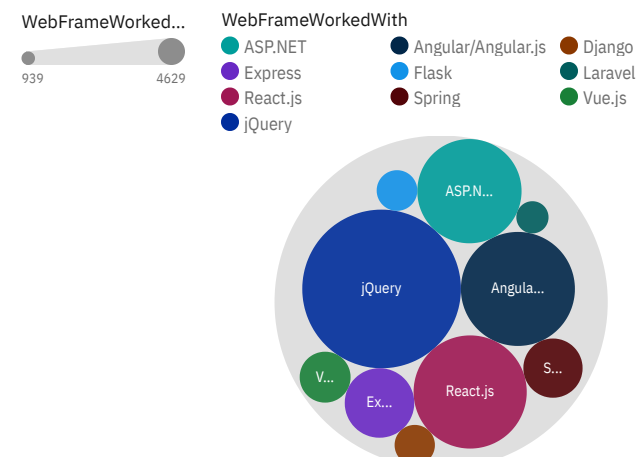
Top 10 DatabaseWorkedWith



PlatformWorkedWith



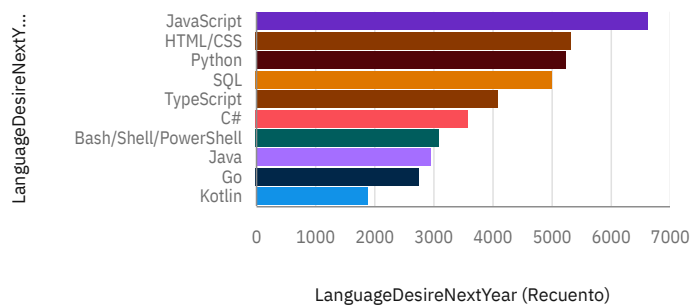
Top 10 WebFrameWorkedWith



Future Technology Trend


Top 10 LanguageDesireNextYear

LanguageDesireNextYear



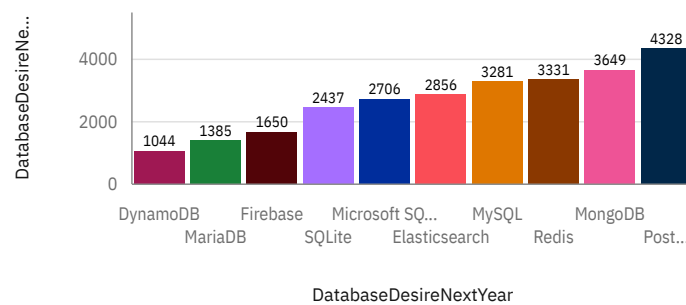

PlatformDesireNextYear

PlatformDesireNe...



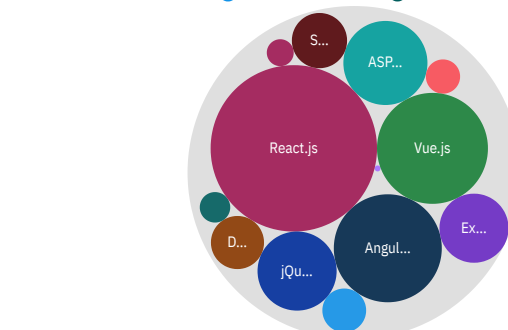

Top 10 DatabaseDesireNextYear

DatabaseDesireNextYear



Top 10 WebFrameDesireNextYear

WebFrameDesire...

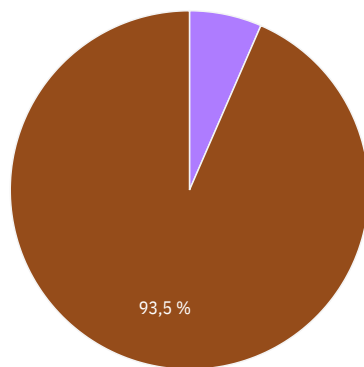


Demographics

Respondent classified by Gender

Gender

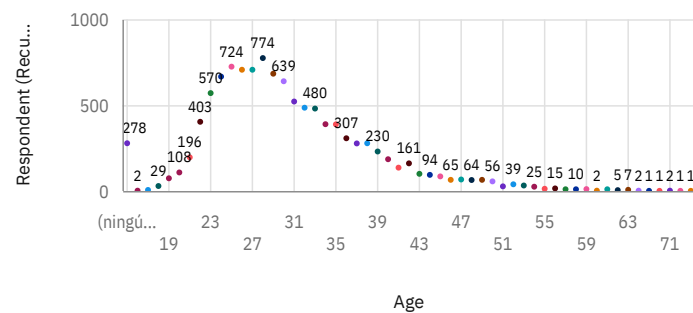
Woman Man



Respondent Count by Age

Age

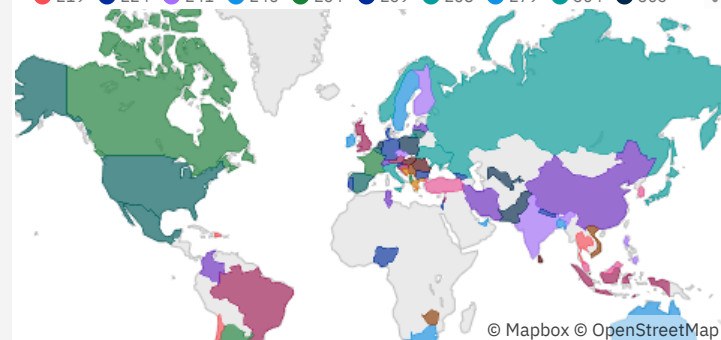
(ningún valor) 16 17 18
19 20 21 22
23 24 25 26
27 28 29 30



Respondent Count for Countries

Respondent

16 17 19 24 49 50 53 57 62 67
68 86 87 92 109 111 114 117 118 119
140 144 163 174 176 188 201 211 213 217
219 224 241 246 254 259 268 279 304 305



Respondent Count by Gender, classified by Formal Education Level

Gender

Man Woman

