



MIRA BHAYANDER MUNICIPAL CORPORATION

PUBLIC RELATION OFFICE

Date : 13/06/2020

COVID-19 REPORT

1	Total Swab Sent	4488
2	Cumulative Positive	1514
3	Negative Reports	2767
4	Awaited Reports	207
5	Today's Death	6
6	Total Death	81
7	Recovered Today	14
8	Cumulative Recovered	766
9	Active Positive Patients	667
10	Today's Positive Patients	106
11	New Patients	36
12	Contacts of Positive Patients	70

Area	Positive Patients
Mira Road	44
Bhayander East	34
Bhayander West	28

मिरा भाईंदर महानगरपालिका

स्व.इंदिरा गांधी भवन, छत्रपती शिवाजी महाराज मार्ग, मुख्य कार्यालय, भाईंदर (प.)

www.mbmcm.gov.in

mbmcm.pro2012@gmail.com

Covid-19 हेल्पलाईन कक्ष क्र. 022-28117102

दि.13/06/2020

//आरोग्य वार्ता//

आज दिनांक 13/06/2020 रोजी प्राप्त झालेल्या माहितीनुसार मिरा भाईंदर महानगरपालिका क्षेत्रात आढळून आलेल्या कोरोना बाधित रुग्णांची माहिती खालील प्रमाणे :-

- 1) एकूण पाठविण्यात आलेले नमुने : 4488
- 2) एकूण कोरोना बाधित रुग्ण : 1514
- 3) एकूण कोरोना बाधित नसलेले रुग्ण : 2767
- 4) प्रतिक्षेत : 207
- 5) आज मृत्यू पावलेल्या रुग्णांची संख्या : 6
- 6) आता पर्यंत मृत्यू पावलेल्या रुग्णांची संख्या : 81
- 7) आज डिसचार्ज झालेले रुग्ण : 14
- 8) आता पर्यंत डिसचार्ज झालेले रुग्ण : 766
- 9) आज पर्यंत Active Positive रुग्णसंख्या : 667
- 10) आजचे बाधित रुग्ण : 106
- 11) नवीन रुग्ण : 36
- 12) संपर्कातील रुग्ण : 70

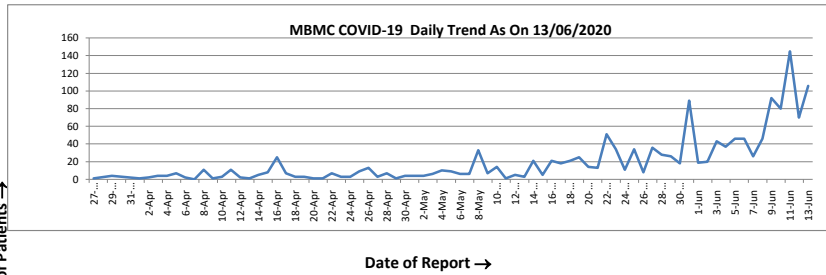
क्षेत्र	बाधित रुग्ण
मिरारोड पूर्व	44
भाईंदर पूर्व	34
भाईंदर पश्चिम	28

जनसंपर्क अधिकारी
मिरा भाईंदर महानगरपालिका

MBMC COVID-19 Daily Trend As On 13/06/2020

Date	No. of COVID 19 Positive
27-Mar	1
29-Mar	4
1-Apr	1
2-Apr	2
3-Apr	4
4-Apr	4
5-Apr	7
6-Apr	2
7-Apr	0
8-Apr	11
9-Apr	1
10-Apr	3
11-Apr	11
12-Apr	2
13-Apr	1
14-Apr	5
15-Apr	8
16-Apr	25
17-Apr	7
18-Apr	3
19-Apr	3
20-Apr	1
21-Apr	1
22-Apr	7
23-Apr	3
24-Apr	3
25-Apr	9
26-Apr	13
27-Apr	3
28-Apr	7
29-Apr	1
30-Apr	4
1-May	4
2-May	4
3-May	6
4-May	10
5-May	9
6-May	6
7-May	6
8-May	33
9-May	7
10-May	14
11-May	1
12-May	5
13-May	3
14-May	21
15-May	5
16-May	21
17-May	18
18-May	21
19-May	25
20-May	14
21-May	13
22-May	51
23-May	34
24-May	11
25-May	34
26-May	8
27-May	36
28-May	28
29-May	26
30-May	18
31-May	89
1-Jun	19
2-Jun	20
3-Jun	43
4-Jun	37
5-Jun	46
6-Jun	46
7-Jun	26
8-Jun	46
9-Jun	92
10-Jun	80
11-Jun	145
12-Jun	70
13-Jun	106
Total	1514

Number of Patients →

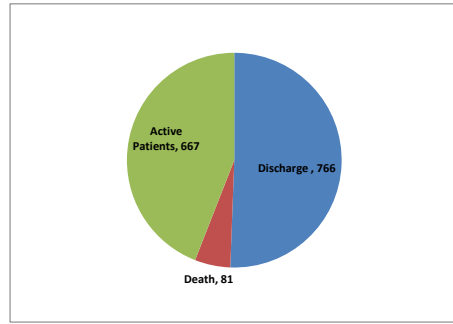


Date of Report →

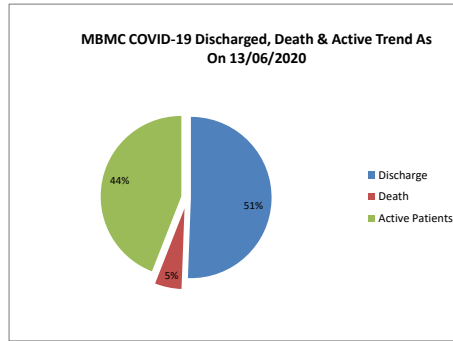
MBMC COVID-19 DAILY REPORT AS ON 13/06/2020

Date	No. of COVID 19 Positive Patients	Discharge	Death	Active Patients
27-Mar	1	0	0	1
29-Mar	4	0	0	5
1-Apr	1	0	0	6
2-Apr	2	0	0	8
3-Apr	4	0	0	12
4-Apr	4	0	0	16
5-Apr	7	0	0	23
6-Apr	2	1	0	24
7-Apr	0	1	1	22
8-Apr	11	0	1	32
9-Apr	1	0	0	33
10-Apr	3	0	0	36
11-Apr	11	0	0	47
12-Apr	2	0	0	49
13-Apr	1	0	0	50
14-Apr	5	0	0	55
15-Apr	8	0	0	63
16-Apr	25	3	0	85
17-Apr	7	0	0	92
18-Apr	3	1	0	94
19-Apr	3	2	0	95
20-Apr	1	2	0	94
21-Apr	1	1	0	94
22-Apr	7	0	0	101
23-Apr	3	4	0	100
24-Apr	3	9	0	94
25-Apr	9	0	0	103
26-Apr	13	2	0	114
27-Apr	3	15	0	102
28-Apr	7	3	0	106
29-Apr	1	0	0	107
30-Apr	4	0	0	111
1-May	4	1	1	113
2-May	4	53	0	64
3-May	6	2	0	68
4-May	10	2	1	75
5-May	9	12	1	71
6-May	6	11	2	64
7-May	6	2	0	68
8-May	33	0	0	101
9-May	7	0	0	108
10-May	14	16	0	106
11-May	1	4	0	103
12-May	5	3	0	105
13-May	3	12	0	96
14-May	21	10	0	107
15-May	5	30	1	81
16-May	21	11	1	90
17-May	18	10	1	97
18-May	21	5	1	112
19-May	25	3	0	134
20-May	14	6	0	142
21-May	13	15	1	139
22-May	51	11	0	179
23-May	34	34	2	177
24-May	11	6	1	181
25-May	34	15	2	198
26-May	8	25	1	180
27-May	36	11	2	203
28-May	28	24	0	207
29-May	26	7	2	224
30-May	18	20	2	220
31-May	89	19	5	285
1-Jun	19	39	2	263
2-Jun	20	9	2	272
3-Jun	43	22	8	285
4-Jun	37	34	3	285
5-Jun	46	40	4	287
6-Jun	46	43	3	287
7-Jun	26	5	4	304
8-Jun	46	18	4	328
9-Jun	92	20	3	397
10-Jun	80	22	5	450
11-Jun	145	23	4	568
12-Jun	70	53	4	581
13-Jun	106	14	6	667
Total	1514	766	81	667

Number of Patients ↑



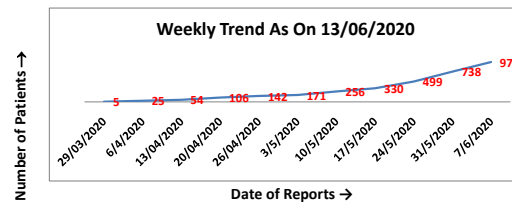
Date of Report →



MBMC COVID-19 WEEKLY REPORT AS ON 13/06/2020

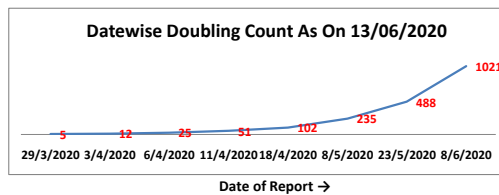
Sr. No.	Date	No. of COVID 19 Positive Patients	Weekly Cumulative
1	27/03/2020	1	
2	29/03/2020	4	5
3	1/4/2020	1	
4	2/4/2020	2	
5	3/4/2020	4	
6	4/4/2020	4	
7	5/4/2020	7	
8	6/4/2020	2	25
9	8/4/2020	11	
10	9/4/2020	1	
11	10/4/2020	3	
12	11/4/2020	11	
13	12/4/2020	2	
14	13/04/2020	1	54
15	14/04/2020	5	
16	15/04/2020	8	
17	16/04/2020	25	
18	17/04/2020	7	
19	18/04/2020	3	
20	19/04/2020	3	
21	20/04/2020	1	106
22	21/04/2020	1	
23	22/04/2020	7	
24	23/04/2020	3	
25	24/04/2020	3	
26	25/04/2020	9	
27	26/04/2020	13	142
28	27/04/2020	3	
29	28/04/2020	7	
30	29/04/2020	1	
31	30/04/2020	4	
32	1/5/2020	4	
33	2/5/2020	4	
34	3/5/2020	6	171
35	4/5/2020	10	
36	5/5/2020	9	
37	6/5/2020	6	
38	7/5/2020	6	
39	8/5/2020	33	
40	9/5/2020	7	
41	10/5/2020	14	256
42	11/5/2020	1	
43	12/5/2020	5	
44	13/5/2020	3	
45	14/5/2020	21	
46	15/5/2020	5	
47	16/5/2020	21	
48	17/5/2020	18	330
49	18/5/2020	21	
50	19/5/2020	25	
51	20/5/2020	14	
52	21/5/2020	13	
53	22/5/2020	51	
54	23/5/2020	34	
55	24/5/2020	11	499
56	25/5/2020	34	
57	26/5/2020	8	
58	27/5/2020	36	
59	28/5/2020	28	
60	29/5/2020	26	
61	30/5/2020	18	
62	31/5/2020	89	738
63	1/6/2020	19	
64	2/6/2020	20	
65	3/6/2020	43	
66	4/6/2020	37	
67	5/6/2020	46	
68	6/6/2020	46	
69	7/6/2020	26	975
70	8/6/2020	46	
71	9/6/2020	92	
72	10/6/2020	80	
73	11/6/2020	145	
74	12/6/2020	70	
75	13/6/2021	106	
Total		1514	

Date	Weekly Cumulative
29/03/2020	5
6/4/2020	25
13/04/2020	54
20/04/2020	106
26/04/2020	142
3/5/2020	171
10/5/2020	256
17/5/2020	330
24/5/2020	499
31/5/2020	738
7/6/2020	975



MBMC COVID-19 DOUBLING REPORT AS ON 13/06/2020

Sr. No.	Date	No. of COVID 19 Positive Patients	Cumulative	Date	Cumulative Count
1	27/03/2020	1	1	29/3/2020	5
2	29/03/2020	4	5	3/4/2020	12
3	1/4/2020	1	6	6/4/2020	25
4	2/4/2020	2	8	11/4/2020	51
5	3/4/2020	4	12	18/4/2020	102
6	4/4/2020	4	16	8/5/2020	235
7	5/4/2020	7	23	23/5/2020	488
8	6/4/2020	2	25	8/6/2020	1021
9	8/4/2020	11	36		
10	9/4/2020	1	37		
11	10/4/2020	3	40		
12	11/4/2020	11	51		
13	12/4/2020	2	53		
14	13/04/2020	1	54		
15	14/04/2020	5	59		
16	15/04/2020	8	67		
17	16/04/2020	25	92		
18	17/04/2020	7	99		
19	18/04/2020	3	102		
20	19/04/2020	3	105		
21	20/04/2020	1	106		
22	21/04/2020	1	107		
23	22/04/2020	7	114		
24	23/04/2020	3	117		
25	24/04/2020	3	120		
26	25/04/2020	9	129		
27	26/04/2020	13	142		
28	27/04/2020	3	145		
29	28/04/2020	7	152		
30	29/04/2020	1	153		
31	30/04/2020	4	157		
32	1/5/2020	4	161		
33	2/5/2020	4	165		
34	3/5/2020	6	171		
35	4/5/2020	10	181		
36	5/5/2020	9	190		
37	6/5/2020	6	196		
38	7/5/2020	6	202		
39	8/5/2020	33	235		
40	9/5/2020	7	242		
41	10/5/2020	14	256		
42	11/5/2020	1	257		
43	12/5/2020	5	262		
44	13/5/2020	3	265		
45	14/5/2020	21	286		
46	15/5/2020	5	291		
47	16/5/2020	21	312		
48	17/5/2020	18	330		
49	18/5/2020	21	351		
50	19/5/2020	25	376		
51	20/5/2020	14	390		
52	21/5/2020	13	403		
53	22/5/2020	51	454		
54	23/5/2020	34	488		
55	24/5/2020	11	499		
56	25/5/2020	34	533		
57	26/5/2020	8	541		
58	27/5/2020	36	577		
59	28/5/2020	28	605		
60	29/5/2020	26	631		
61	30/5/2020	18	649		
62	31/5/2020	89	738		
63	1/6/2020	19	757		
64	2/6/2020	20	777		
65	3/6/2020	43	820		
66	4/6/2020	37	857		
67	5/6/2020	46	903		
68	6/6/2020	46	949		
69	7/6/2020	26	975		
70	8/6/2020	46	1021		
71	9/6/2020	92	1113		
72	10/6/2020	80	1193		
73	11/6/2020	145	1338		
74	12/6/2020	70	1408		
75	13/6/2021	106	1514		
Total		1514			

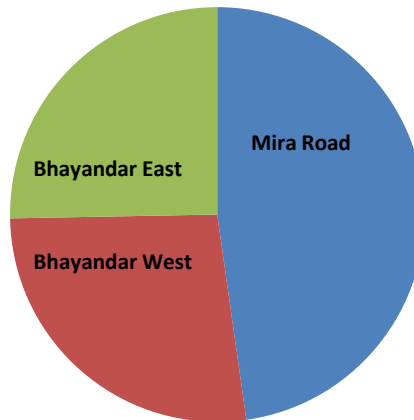


MBMC COVID-19 DAILY REPORT AS ON 13/06/2020

Areawise Positive Patients Count

Areawise List	Positive Patient	Percentage
Mira Road	723	47.75
Bhayandar West	408	26.95
Bhayandar East	383	25.30
Total	1514	100.00

Positive Patients Count Details As On 13/06/2020



Positive Patients Percentage Details As On 13/06/2020

