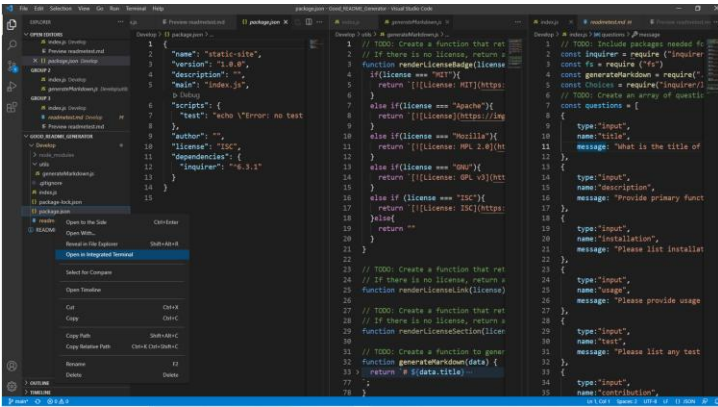
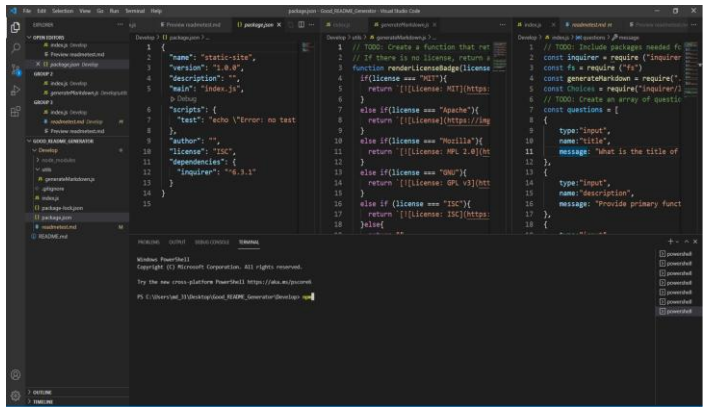


## VISUAL OF LAUNCHING AND RUNNING THE GOOD README GENERATOR

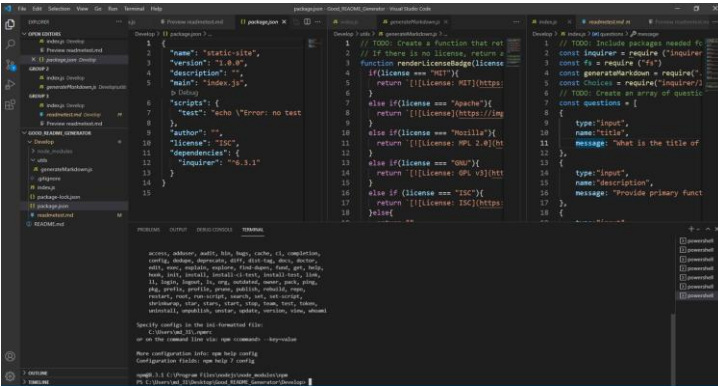
Open terminal by right clicking on the package.json, Select Open in Integrated Terminal



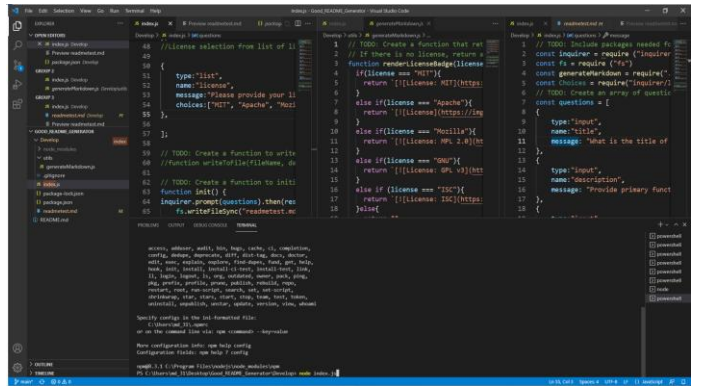
Type npm on command line to load packages and launch the application



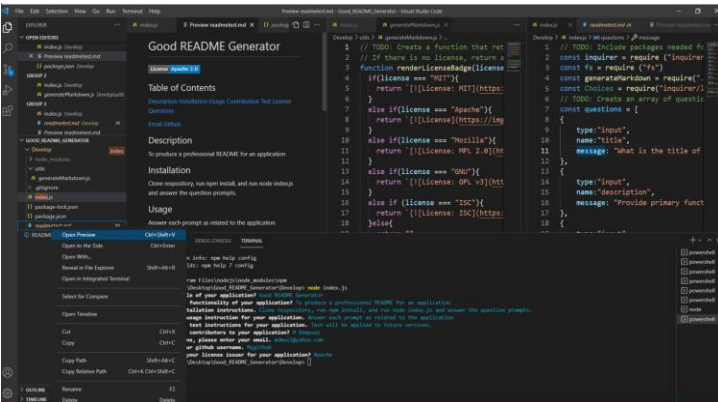
Right click on index.js and type command node index.js



Application launches and input prompt questions appears



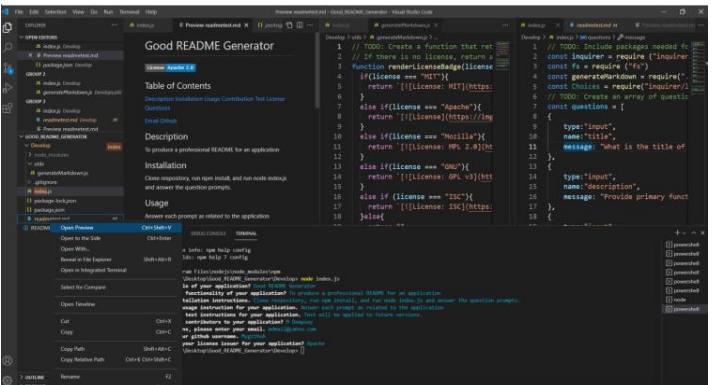
Answer each question, as shown in example on the right



Example of entering answers to questions

- ? What is the title of your application? Good Read Me Generator
- ? Provide primary functionality of your application? To produce a professional readme for an application
- ? Please list installation instructions. Clone repository, run npm install, and run node index.js
- ? Please provide usage instruction for your application. Answer each prompts as related to the application.
- ? Please list any test instructions for your application. Test will be applied to future versions.
- ? Please list any contributors to your application? M Dempsey
- ? For any questions, please enter your email. mdmail@yahoo.com
- ? Please enter your github username. Mygithub
- ? Please provide your license issuer for your application? Apache

Right click on readmetest.md, select Open Preview to view README



README Document

