

E. coli Concentration
(CFU / 100ml, MPN)

1000 -

100 -

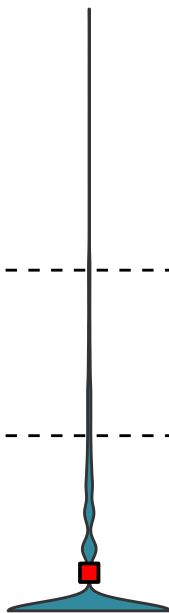
10 -

88 mpn

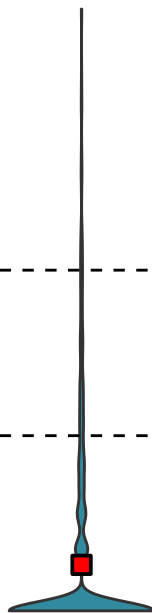
14 mpn



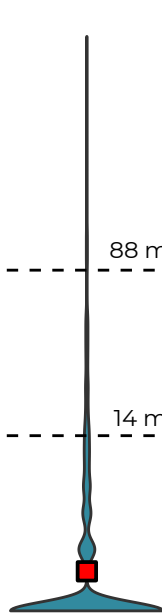
WI



WJ



WK



WL

DMR Growing Area