



## HR DASHBOARD

Full Insights

Total Employees


1470



Male

882

60%



FeMale

588

40%

Due For Promotion

72

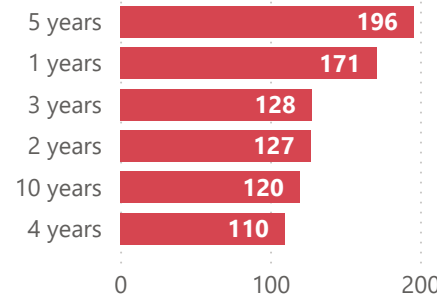
5%

Not Due For Promotion

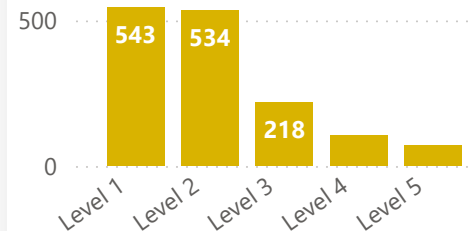
1398

95%

Service Year



Total Emp by Job Levels



On Service

1353

92%

Retreanchment

117

8%

Total Emp by Distance Status

