

NAME- KHUSHBU
UID- 22BCS15830
SECTION- FL_IOT_603

1. Calculate the sum of all natural numbers from 1 to n, where n is a positive integer. Use the formula:

$$\text{Sum} = n \times (n+1) / 2 .$$

Take n as input and output the sum of natural numbers from 1 to n .

CODE –

```
#include <iostream>
using namespace std;
```

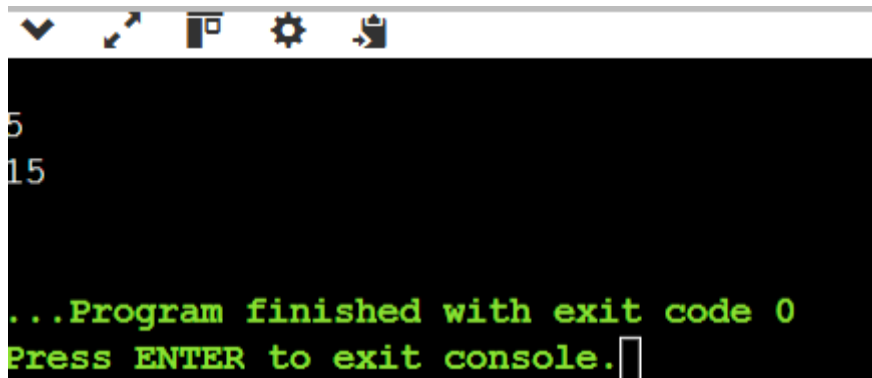
```
int main() {
    int n;
    cin >> n;
```

```
    int sum = n * (n + 1) / 2;
```

```
    cout << sum << endl;
```

```
    return 0;
```

NAME- KHUSHBU
UID- 22BCS15830
SECTION- FL_IOT_603



```
5
15

...Program finished with exit code 0
Press ENTER to exit console.
```

2. Check if a given number n is a prime number. A prime number is a natural number greater than 1 that has no positive divisors other than 1 and itself.

To determine if a number is prime, iterate from 2 to \sqrt{n} and check n is divisible by any number in this range. If it is divisible, it is not a prime number; otherwise, it is a prime.

CODE-

```
#include <iostream>

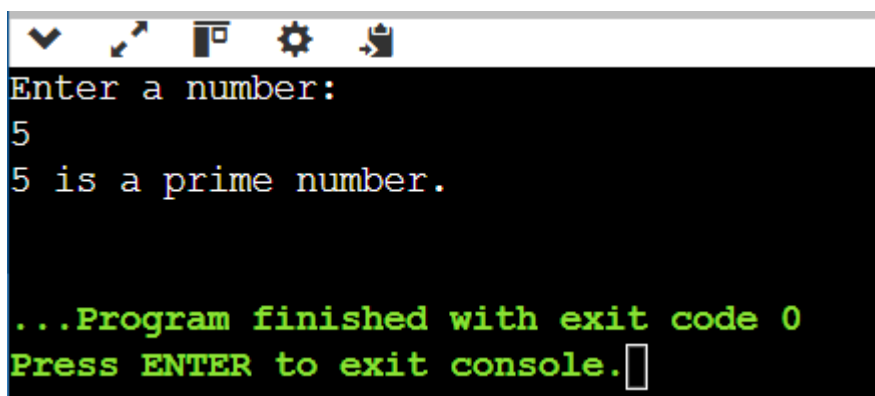
using namespace std;

bool isPrime(int n) {
    if (n <= 1) return false;

    for (int i = 2; i * i <= n; i++) {
        if (n % i == 0) {
            return false;
        }
    }
}
```

NAME- KHUSHBU
UID- 22BCS15830
SECTION- FL_IOT_603

```
    }  
    return true;  
}  
  
int main() {  
    int n;  
    cout << "Enter a number: ";  
    cin >> n;  
  
    if (isPrime(n)) {  
        cout << n << " is a prime number." << endl;  
    } else {  
        cout << n << " is not a prime number." << endl;  
    }  
  
    return 0;  
}
```



```
Enter a number:  
5  
5 is a prime number.  
  
...Program finished with exit code 0  
Press ENTER to exit console.
```

3. Print all odd numbers between 1 and n, inclusive. Odd numbers are integers that are not divisible by 2. These numbers should be printed in ascending order, separated by spaces.

NAME- KHUSHBU
UID- 22BCS15830
SECTION- FL_IOT_603

This problem is a simple introduction to loops and conditional checks. The goal is to use a loop to iterate over the numbers and check if they are odd using the condition $i \% 2 \neq 0$.

CODE-

```
#include <iostream>

using namespace std;

int main() {
    int n;
    cin >> n; // Input the value of n

    for (int i = 1; i <= n; i++) { // Loop from 1 to n
        if (i % 2 != 0) { // Check if the number is odd
            cout << i << " "; // Print the odd number
        }
    }

    return 0;
}
```

NAME- KHUSHBU
UID- 22BCS15830
SECTION- FL_IOT_603



```
5
1 3 5

...Program finished with exit code 0
Press ENTER to exit console.
```

4. Calculate the sum of all odd numbers from 1 to n. An odd number is an integer that is not divisible by 2. The sum of odd numbers, iterate through all the numbers from 1 to n, check if each number is odd, and accumulate the sum.

CODE -

```
#include <iostream>
```

```
using namespace std;
```

```
int main() {
```

```
    int n, sum = 0;
```

```
    cin >> n;
```

```
    for (int i = 1; i <= n; i++) { // Loop from 1 to n
```

```
        if (i % 2 != 0) { // Check if the number is odd
```

```
            sum += i; // Add the odd number to the sum
```

```
        }
```

NAME- KHUSHBU
UID- 22BCS15830
SECTION- FL_IOT_603

```
}

cout << sum << endl; // Output the total sum

return 0;

}
```



```
5
9

...Program finished with exit code 0
Press ENTER to exit console.
```

5. Print the multiplication table of a given number n. A multiplication table for a number n is a list of products of n with integers from 1 to 10. For example, the multiplication table for 3 is:
 $3 \times 1 = 3, 3 \times 2 = 6, \dots, 3 \times 10 = 30$.

CODE –

```
#include <iostream>

using namespace std;

int main() {

    int n;

    cin >> n; // Input the number for which the multiplication table is needed
```

NAME- KHUSHBU
UID- 22BCS15830
SECTION- FL_IOT_603

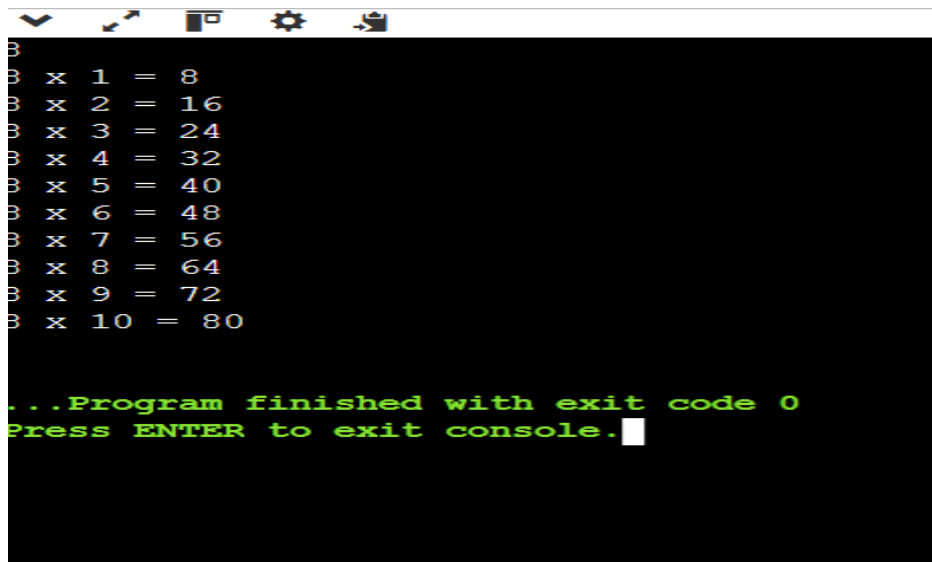
```
for (int i = 1; i <= 10; i++) { // Loop from 1 to 10

    cout << n << " x " << i << " = " << n * i << endl; // Print the product

}

return 0;

}
```



```
8
8 x 1 = 8
8 x 2 = 16
8 x 3 = 24
8 x 4 = 32
8 x 5 = 40
8 x 6 = 48
8 x 7 = 56
8 x 8 = 64
8 x 9 = 72
8 x 10 = 80

...Program finished with exit code 0
Press ENTER to exit console.
```

6. Count the total number of digits in a given number n . The number can be a positive integer. For example, for the number 12345, the count of digits is 5. For a number like 900000, the count of digits is 6. Given an integer n , your task is to determine how many digits are present in n . This task will help you practice working with loops, number manipulation, and conditional logic.

CODE –

```
#include <iostream>
```

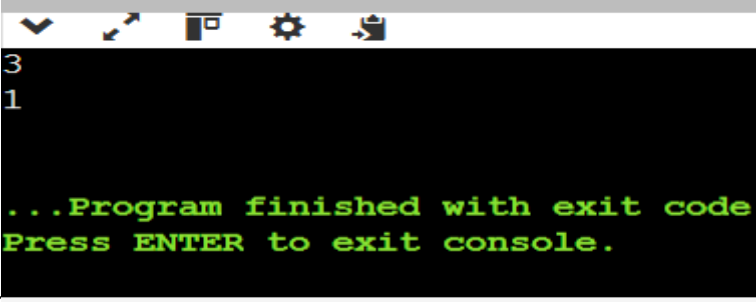
```
using namespace std;
```

```

int main() {
    int n, count = 0;
    cin >> n; // Input the number

    if (n == 0) {
        count = 1; // Special case: 0 has 1 digit
    } else {
        while (n != 0) {
            n = n / 10; // Remove the last digit
            count++;    // Increment the count
        }
    }
    cout << count << endl; // Output the total number of digits
    return 0;
}

```



```

3
1

...Program finished with exit code
Press ENTER to exit console.

```

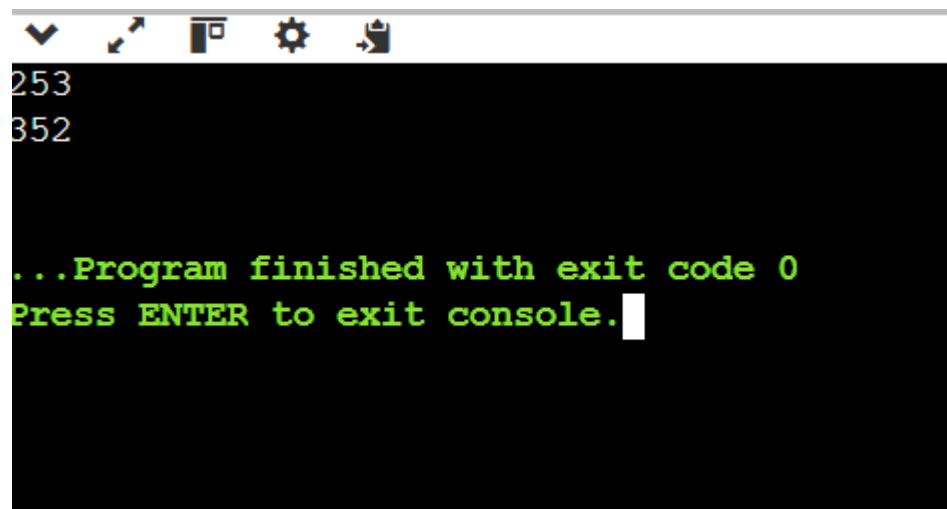
- Reverse the digits of a given number n. For example, if the input number is 12345, the output should be 54321. The task involves using loops and modulus operators to extract the digits and construct the reversed number.

CODE –

```
#include <iostream>
```



```
int main() {  
    int n, reversed = 0;  
    cin >> n; // Input the number  
  
    while (n != 0) {  
        int digit = n % 10;    // Extract the last digit  
        reversed = reversed * 10 + digit; // Append the digit to the reversed number  
        n = n / 10;           // Remove the last digit from the number  
    }  
  
    cout << reversed << endl; // Output the reversed number  
    return 0;  
}
```



```
253  
352  
  
...Program finished with exit code 0  
Press ENTER to exit console.
```

8. Find the largest digit in a given number n. For example, for the number 2734, the largest digit is 7. You need to extract each digit from the number and determine the largest one. The task will involve using loops and modulus operations to isolate the digits.

CODE –

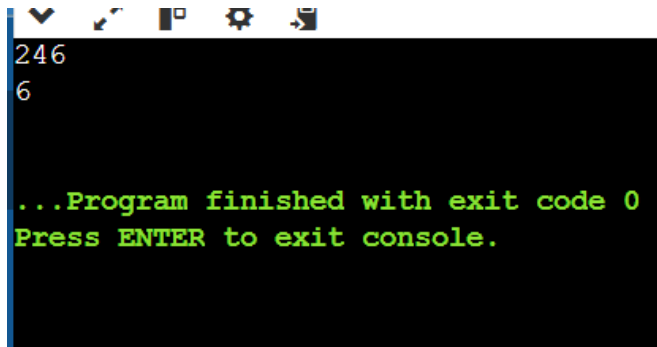
```
#include <iostream>

using namespace std;

int main() {
    int n, largest = 0;
    cin >> n; // Input the number

    while (n > 0) {
        int digit = n % 10; // Extract the last digit
        if (digit > largest) {
            largest = digit; // Update largest if the current digit is greater
        }
        n = n / 10; // Remove the last digit from the number
    }

    cout << largest << endl; // Output the largest digit
    return 0;
}
```

A screenshot of a C++ console application. The window has a standard Windows title bar with minimize, maximize, and close buttons. The console output shows the number '246' on the first line and '6' on the second line. Below these, a green message states: '...Program finished with exit code 0' and 'Press ENTER to exit console.'

```
246
6

...Program finished with exit code 0
Press ENTER to exit console.
```

9. Check whether a given number is a palindrome or not. A number is called a palindrome if it reads the same backward as forward. For example, 121 is a palindrome because reading it from left to right is the same as reading it from right to left. Similarly, 12321 is also a palindrome, but 12345 is not.

CODE –

```
#include <iostream>

using namespace std;

int main() {

    int n, reversed = 0, original, digit;

    cin >> n; // Input the number

    original = n; // Store the original number

    while (n > 0) {

        digit = n % 10;      // Extract the last digit

        reversed = reversed * 10 + digit; // Build the reversed number

        n = n / 10;          // Remove the last digit from the number

    }

    if (original == reversed) {

        cout << "Palindrome" << endl; // If the original number is equal to the reversed one, it
is a palindrome

    } else {
```

```

        cout << "Not Palindrome" << endl; // If the numbers are not equal, it's not a
palindrome
    }
return 0;

```

```

787
Palindrome
...Program finished with exit code 0
Press ENTER to exit console.

```

- Calculate the sum of the digits of a given number n .
For example, for the number 12345, the sum of the digits is
 $1+2+3+4+5=15$. To solve this, you will need to extract each digit from the number and calculate the total sum.

CODE -

```

#include <iostream>

using namespace std;

int main() {
    int n, sum = 0, digit;
    cin >> n; // Input the number

    while (n > 0) {
        digit = n % 10; // Extract the last digit
        sum += digit;    // Add the digit to the sum
        n = n / 10;      // Remove the last digit from the number
    }
}

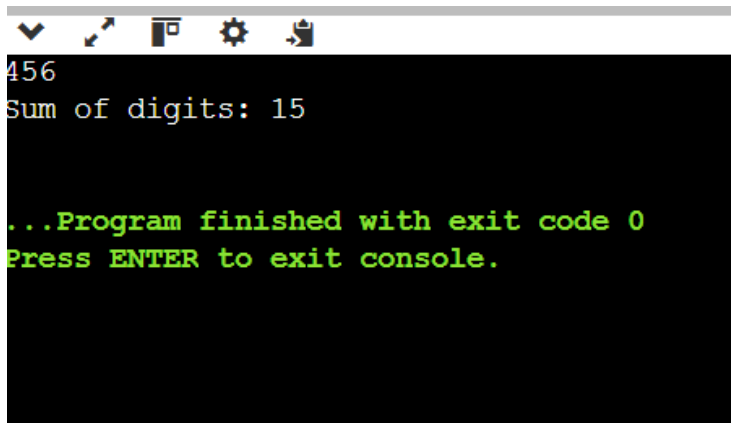
```

```

cout << "Sum of digits: " << sum << endl; // Output the sum of digits

return 0;
}

```



```

456
Sum of digits: 15

...Program finished with exit code 0
Press ENTER to exit console.

```

11. Write a program to calculate the area of different shapes using function overloading. Implement overloaded functions to compute the area of a circle, a rectangle, and a triangle.

CODE –

```

#include <iostream>

using namespace std;

// Function to calculate the area of a circle
float area(float radius) {
    return 3.14159 * radius * radius; // Area of circle =  $\pi$  * radius^2
}

// Function to calculate the area of a rectangle
float area(float length, float width) {

```

```

    return length * width; // Area of rectangle = length * width
}

// Function to calculate the area of a triangle
float area(float base, float height) {
    return 0.5 * base * height; // Area of triangle = 0.5 * base * height
}

int main() {
    float radius, length, width, base, height;

    // Calculate area of circle
    cout << "Enter radius of circle: ";
    cin >> radius;
    cout << "Area of the circle: " << area(radius) << endl;

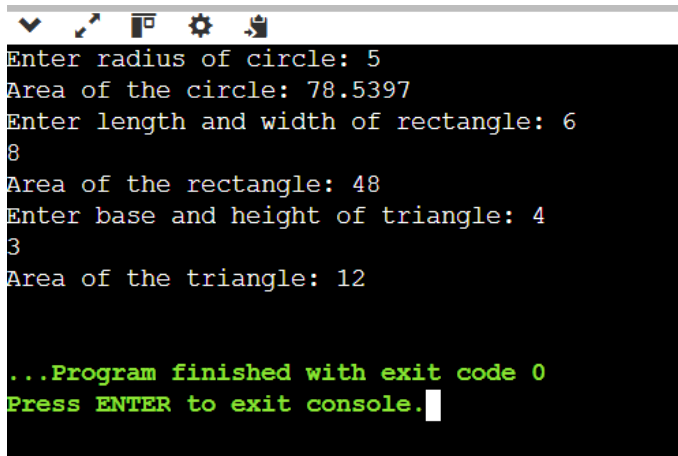
    // Calculate area of rectangle
    cout << "Enter length and width of rectangle: ";
    cin >> length >> width;
    cout << "Area of the rectangle: " << area(length, width) << endl;

    // Calculate area of triangle
    cout << "Enter base and height of triangle: ";
    cin >> base >> height;
    cout << "Area of the triangle: " << area(base, height) << endl;

    return 0;
}

```

}



```
Enter radius of circle: 5
Area of the circle: 78.5397
Enter length and width of rectangle: 6
8
Area of the rectangle: 48
Enter base and height of triangle: 4
3
Area of the triangle: 12

...Program finished with exit code 0
Press ENTER to exit console.
```

12. Write a program that demonstrates function overloading to calculate the salary of employees at different levels in a company hierarchy. Implement overloaded functions to compute salary for:

Intern (basic stipend).

Regular employee (base salary + bonuses).

Manager (base salary + bonuses + performance incentives).

CODE –

```
#include <iostream>
```

```
using namespace std;
```

```
// Function to calculate salary for an intern (basic stipend)
```

```
float calculateSalary(float stipend) {
```

```
    return stipend; // Intern gets a basic stipend
```

```
}
```

```
// Function to calculate salary for a regular employee (base salary + bonuses)
```

```
float calculateSalary(float baseSalary, float bonuses) {  
    return baseSalary + bonuses; // Regular employee gets base salary + bonuses  
}  
  
// Function to calculate salary for a manager (base salary + bonuses + performance  
incentives)  
float calculateSalary(float baseSalary, float bonuses, float performanceIncentives) {  
    return baseSalary + bonuses + performanceIncentives; // Manager gets base salary +  
bonuses + performance incentives  
}  
  
int main() {  
    float stipend, baseSalary, bonuses, performanceIncentives;  
  
    // Calculate salary for Intern  
    cout << "Enter stipend for Intern: ";  
    cin >> stipend;  
    cout << "Intern's salary: " << calculateSalary(stipend) << endl;  
  
    // Calculate salary for Regular Employee  
    cout << "Enter base salary for Regular Employee: ";  
    cin >> baseSalary;  
    cout << "Enter bonuses for Regular Employee: ";  
    cin >> bonuses;  
    cout << "Regular Employee's salary: " << calculateSalary(baseSalary, bonuses) << endl;  
  
    // Calculate salary for Manager
```



```

    cout << "Enter base salary for Manager: ";

    cin >> baseSalary;

    cout << "Enter bonuses for Manager: ";

    cin >> bonuses;

    cout << "Enter performance incentives for Manager: ";

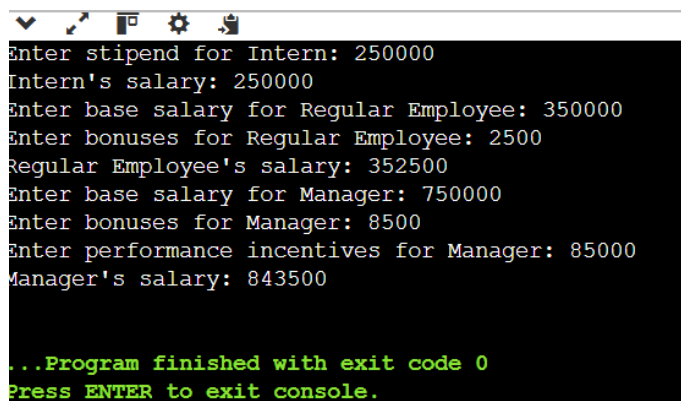
    cin >> performanceIncentives;

    cout << "Manager's salary: " << calculateSalary(baseSalary, bonuses,
performanceIncentives) << endl;

    return 0;

}

```



```

Enter stipend for Intern: 250000
Intern's salary: 250000
Enter base salary for Regular Employee: 350000
Enter bonuses for Regular Employee: 2500
Regular Employee's salary: 352500
Enter base salary for Manager: 750000
Enter bonuses for Manager: 8500
Enter performance incentives for Manager: 85000
Manager's salary: 843500

...Program finished with exit code 0
Press ENTER to exit console.

```

13. Create a program that demonstrates inheritance by defining:

A base class Student to store details like Roll Number and Name.

A derived class Result to store marks for three subjects and calculate the total and percentage.

CODE –

```

#include <iostream>

#include <string>

using namespace std;

```

```
// Base class: Student

class Student {

protected:

    int rollNumber;

    string name;


public:

    // Constructor to initialize roll number and name
    Student(int r, string n) {

        rollNumber = r;

        name = n;

    }


    // Function to display student details
    void displayDetails() {

        cout << "Roll Number: " << rollNumber << endl;

        cout << "Name: " << name << endl;

    }

};


// Derived class: Result (inherits from Student)
class Result : public Student {

private:

    float marks1, marks2, marks3; // Marks for three subjects

    float total, percentage;


public:
```

```

// Constructor to initialize marks for the subjects, and base class constructor
Result(int r, string n, float m1, float m2, float m3) : Student(r, n) {
    marks1 = m1;
    marks2 = m2;
    marks3 = m3;
    total = 0;
    percentage = 0.0;
}

// Function to calculate total and percentage
void calculateResult() {
    total = marks1 + marks2 + marks3;
    percentage = (total / 300) * 100; // Assuming 300 is the maximum marks
}

// Function to display result (total and percentage)
void displayResult() {
    calculateResult();
    cout << "Total Marks: " << total << "/300" << endl;
    cout << "Percentage: " << percentage << "%" << endl;
}

};

int main() {
    int rollNumber;
    string name;
    float marks1, marks2, marks3;

```

```
// Input student details
cout << "Enter Roll Number: ";
cin >> rollNumber;
cin.ignore(); // To clear the input buffer
cout << "Enter Name: ";
getline(cin, name);
cout << "Enter Marks for Subject 1: ";
cin >> marks1;
cout << "Enter Marks for Subject 2: ";
cin >> marks2;
cout << "Enter Marks for Subject 3: ";
cin >> marks3;

// Create an object of Result (which also calls Student class constructor)
Result studentResult(rollNumber, name, marks1, marks2, marks3);

// Display student details and result
cout << endl;
studentResult.displayDetails();
studentResult.displayResult();

return 0;
}
```

```
Enter Name: AKSHITA
Enter Marks for Subject 1: 95
Enter Marks for Subject 2: 92
Enter Marks for Subject 3: 90

Roll Number: 15
Name: AKSHITA
Total Marks: 277/300
Percentage: 92.3333%

...Program finished with exit code 0
Press ENTER to exit console.
```

14. Create a program that demonstrates polymorphism by calculating the area of different shapes using a base class Shape and derived classes for Circle, Rectangle, and Triangle. Each derived class should override a virtual function to compute the area of the respective shape.

CODE –

```
#include <iostream>

#include <cmath>

using namespace std;

// Base class: Shape
class Shape {
public:
    // Virtual function to calculate area, will be overridden by derived classes
    virtual double area() const = 0;

    // Virtual destructor
    virtual ~Shape() {}
};
```

```
// Derived class: Circle
class Circle : public Shape {
private:
    double radius;

public:
    Circle(double r) : radius(r) {}

    // Override the area function for Circle
    double area() const override {
        return 3.14159 * radius * radius; //  $\pi r^2$ 
    }
};
```

```
// Derived class: Rectangle
class Rectangle : public Shape {
private:
    double length, width;

public:
    Rectangle(double l, double w) : length(l), width(w) {}

    // Override the area function for Rectangle
    double area() const override {
        return length * width; // length * width
    }
};
```

```

// Derived class: Triangle
class Triangle : public Shape {
private:
    double base, height;

public:
    Triangle(double b, double h) : base(b), height(h) {}

    // Override the area function for Triangle
    double area() const override {
        return 0.5 * base * height; // (base * height) / 2
    }
};

int main() {
    // Create objects for each shape
    Shape* shapes[3];
    shapes[0] = new Circle(5); // Circle with radius 5
    shapes[1] = new Rectangle(4, 6); // Rectangle with length 4 and width 6
    shapes[2] = new Triangle(4, 3); // Triangle with base 4 and height 3

    // Output the areas of the shapes
    for (int i = 0; i < 3; ++i) {
        cout << "Area of shape " << i + 1 << ": " << shapes[i]->area() << endl;
    }
}

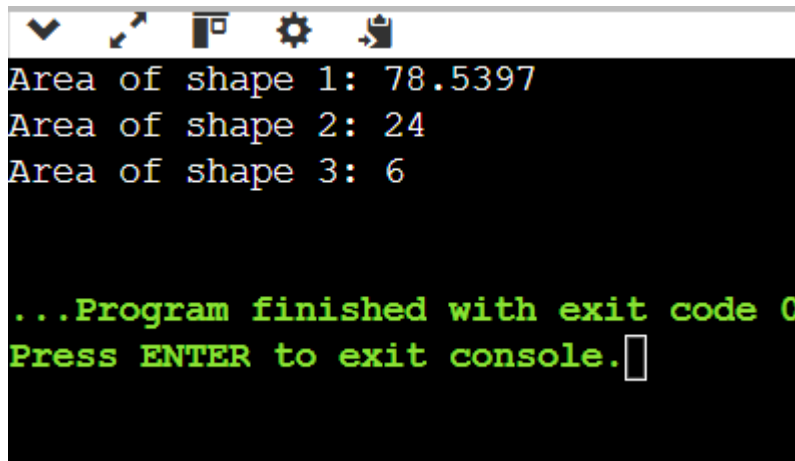
```

```

// Clean up dynamic memory
for (int i = 0; i < 3; ++i) {
    delete shapes[i];
}

return 0;
}

```



```

Area of shape 1: 78.5397
Area of shape 2: 24
Area of shape 3: 6

...Program finished with exit code 0
Press ENTER to exit console.

```

15. Write a program to demonstrate runtime polymorphism in C++ using a base class Shape and derived classes Circle, Rectangle, and Triangle. The program should use virtual functions to calculate and print the area of each shape based on user input.

CODE-

```

#include <iostream>

#include <cmath>

using namespace std;

// Base class: Shape
class Shape {

```


public:

// Virtual function to calculate area

virtual double area() const = 0;

// Virtual destructor

virtual ~Shape() {}

};

// Derived class: Circle

class Circle : public Shape {

private:

double radius;

public:

Circle(double r) : radius(r) {}

// Override the area function for Circle

double area() const override {

return 3.14159 * radius * radius; // πr^2

}

};

// Derived class: Rectangle

class Rectangle : public Shape {

private:

double length, width;

public:

```
Rectangle(double l, double w) : length(l), width(w) {}
```

```
// Override the area function for Rectangle
```

```
double area() const override {
```

```
    return length * width; // length * width
```

```
}
```

```
};
```

```
// Derived class: Triangle
```

```
class Triangle : public Shape {
```

```
private:
```

```
    double base, height;
```

```
public:
```

```
Triangle(double b, double h) : base(b), height(h) {}
```

```
// Override the area function for Triangle
```

```
double area() const override {
```

```
    return 0.5 * base * height; // (base * height) / 2
```

```
}
```

```
};
```

```
int main() {
```

```
    int choice;
```

```
// Get user input to choose a shape
```

```
cout << "Choose a shape to calculate the area:" << endl;
cout << "1. Circle" << endl;
cout << "2. Rectangle" << endl;
cout << "3. Triangle" << endl;
cout << "Enter your choice (1/2/3): ";
cin >> choice;
```

```
Shape* shape = nullptr;
```

```
// Based on user's choice, create the appropriate shape
```

```
if (choice == 1) {
```

```
    double radius;
```

```
    cout << "Enter the radius of the circle: ";
```

```
    cin >> radius;
```

```
    shape = new Circle(radius); // Create a Circle object
```

```
}
```

```
else if (choice == 2) {
```

```
    double length, width;
```

```
    cout << "Enter the length and width of the rectangle: ";
```

```
    cin >> length >> width;
```

```
    shape = new Rectangle(length, width); // Create a Rectangle object
```

```
}
```

```
else if (choice == 3) {
```

```
    double base, height;
```

```
    cout << "Enter the base and height of the triangle: ";
```

```
    cin >> base >> height;
```

```
    shape = new Triangle(base, height); // Create a Triangle object
```

```

    }

    else {

        cout << "Invalid choice!" << endl;

        return 1;

    }

    // Output the area of the selected shape

    cout << "The area of the shape is: " << shape->area() << endl;

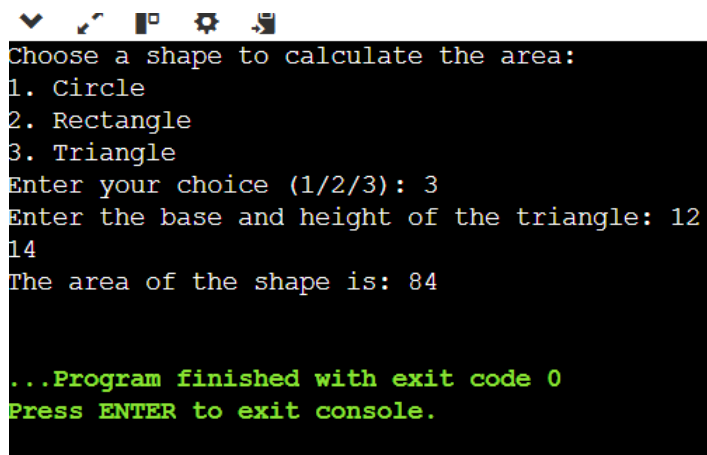
    // Clean up dynamically allocated memory

    delete shape;

    return 0;

}

```



```

Choose a shape to calculate the area:
1. Circle
2. Rectangle
3. Triangle
Enter your choice (1/2/3): 3
Enter the base and height of the triangle: 12
14
The area of the shape is: 84

...Program finished with exit code 0
Press ENTER to exit console.

```

16. Implement matrix operations in C++ using function overloading. Write a function `operate()` that can perform:
 - Matrix Addition** for matrices of the same dimensions.
 - Matrix Multiplication** where the number of columns of the first matrix equals the number of rows of the second matrix.

CODE –

```
#include <iostream>
```

```
using namespace std;
```

```
// Function to perform matrix addition
```

```
void operate(int mat1[10][10], int mat2[10][10], int result[10][10], int rows, int cols) {
```

```
    for (int i = 0; i < rows; i++) {
```

```
        for (int j = 0; j < cols; j++) {
```

```
            result[i][j] = mat1[i][j] + mat2[i][j];
```

```
        }
```

```
    }
```

```
}
```

```
// Function to perform matrix multiplication
```

```
void operate(int mat1[10][10], int mat2[10][10], int result[10][10], int rows1, int cols1, int  
rows2, int cols2) {
```

```
    // Check if multiplication is possible
```

```
    if (cols1 != rows2) {
```

```
        cout << "Matrix multiplication is not possible!" << endl;
```

```
        return;
```

```
    }
```

```
// Perform matrix multiplication
```

```
for (int i = 0; i < rows1; i++) {
```

```
    for (int j = 0; j < cols2; j++) {
```

```
        result[i][j] = 0;
```

```
        for (int k = 0; k < cols1; k++) {
```

```

        result[i][j] += mat1[i][k] * mat2[k][j];
    }
}
}
}

```

// Function to display a matrix

```

void displayMatrix(int mat[10][10], int rows, int cols) {
    for (int i = 0; i < rows; i++) {
        for (int j = 0; j < cols; j++) {
            cout << mat[i][j] << " ";
        }
        cout << endl;
    }
}

```

```

int main() {
    int choice;

    cout << "Choose Matrix Operation:\n";
    cout << "1. Matrix Addition\n";
    cout << "2. Matrix Multiplication\n";
    cout << "Enter your choice (1/2): ";
    cin >> choice;

    int mat1[10][10], mat2[10][10], result[10][10];
    int rows1, cols1, rows2, cols2;

```

```
switch (choice) {  
    case 1:  
        // Matrix Addition  
        cout << "Enter the number of rows and columns for matrix 1: ";  
        cin >> rows1 >> cols1;  
        cout << "Enter the elements of matrix 1:\n";  
        for (int i = 0; i < rows1; i++) {  
            for (int j = 0; j < cols1; j++) {  
                cin >> mat1[i][j];  
            }  
        }  
  
        cout << "Enter the number of rows and columns for matrix 2: ";  
        cin >> rows2 >> cols2;  
        cout << "Enter the elements of matrix 2:\n";  
        for (int i = 0; i < rows2; i++) {  
            for (int j = 0; j < cols2; j++) {  
                cin >> mat2[i][j];  
            }  
        }  
  
        if (rows1 == rows2 && cols1 == cols2) {  
            operate(mat1, mat2, result, rows1, cols1); // Matrix addition  
            cout << "Result of Matrix Addition:\n";  
            displayMatrix(result, rows1, cols1);  
        } else {  
            cout << "Matrix addition is not possible due to mismatched dimensions.\n";  
        }  
    }  
}
```

```
}  
break;
```

case 2:

```
// Matrix Multiplication  
cout << "Enter the number of rows and columns for matrix 1: ";  
cin >> rows1 >> cols1;  
cout << "Enter the elements of matrix 1:\n";  
for (int i = 0; i < rows1; i++) {  
    for (int j = 0; j < cols1; j++) {  
        cin >> mat1[i][j];  
    }  
}
```

```
cout << "Enter the number of rows and columns for matrix 2: ";  
cin >> rows2 >> cols2;  
cout << "Enter the elements of matrix 2:\n";  
for (int i = 0; i < rows2; i++) {  
    for (int j = 0; j < cols2; j++) {  
        cin >> mat2[i][j];  
    }  
}
```

```
operate(mat1, mat2, result, rows1, cols1, rows2, cols2); // Matrix multiplication  
cout << "Result of Matrix Multiplication:\n";  
displayMatrix(result, rows1, cols2);  
break;
```



```

        default:

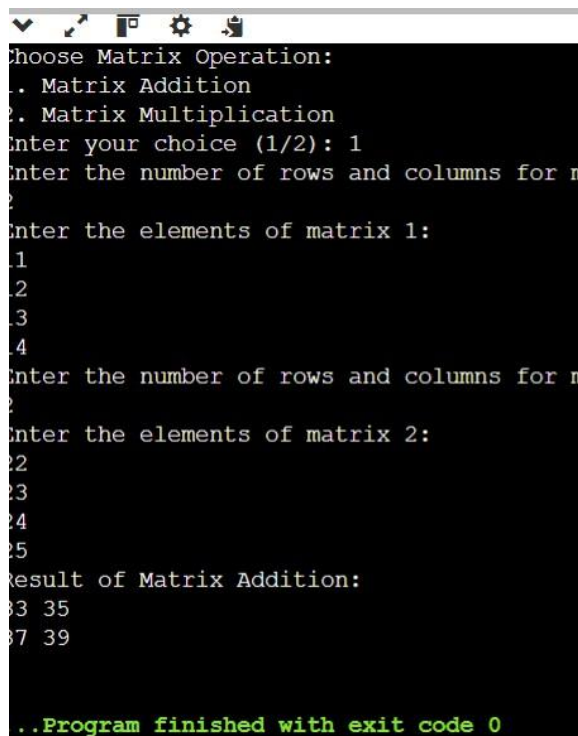
            cout << "Invalid choice.\n";

            break;

    }

    return 0;
}

```



```

Choose Matrix Operation:
1. Matrix Addition
2. Matrix Multiplication
Enter your choice (1/2): 1
Enter the number of rows and columns for matrix 1:
2
4
Enter the elements of matrix 1:
1
2
3
4
Enter the number of rows and columns for matrix 2:
2
4
Enter the elements of matrix 2:
2
3
4
5
Result of Matrix Addition:
3 35
7 39

..Program finished with exit code 0

```

17. Create a C++ program using multiple inheritance to simulate a library system. Design two base classes:

Book to store book details (title, author, and ISBN).

Borrower to store borrower details (name, ID, and borrowed book).

Create a derived class Library that inherits from both Book and Borrower. Use this class to track the borrowing and returning of books.

CODE –

```
#include <iostream>

#include <string>

using namespace std;

// Base class for storing book details
class Book {
protected:
    string title;
    string author;
    string ISBN;
public:
    // Constructor to initialize book details
    Book(string t, string a, string isbn) {
        title = t;
        author = a;
        ISBN = isbn;
    }

    // Function to display book details
    void displayBookDetails() {
        cout << "Book Title: " << title << endl;
        cout << "Author: " << author << endl;
        cout << "ISBN: " << ISBN << endl;
    }
};
```

```
    }  
};
```

```
// Base class for storing borrower details
```

```
class Borrower {
```

```
protected:
```

```
    string name;
```

```
    int id;
```

```
    string borrowedBook;
```

```
public:
```

```
    // Constructor to initialize borrower details
```

```
    Borrower(string n, int i) {
```

```
        name = n;
```

```
        id = i;
```

```
        borrowedBook = "";
```

```
    }
```

```
// Function to borrow a book
```

```
void borrowBook(string bookTitle) {
```

```
    borrowedBook = bookTitle;
```

```
}
```

```
// Function to return a book
```

```
void returnBook() {
```

```
    borrowedBook = "";
```

```
}
```

```

// Function to display borrower details
void displayBorrowerDetails() {
    cout << "Borrower Name: " << name << endl;
    cout << "Borrower ID: " << id << endl;
    if (borrowedBook != "") {
        cout << "Borrowed Book: " << borrowedBook << endl;
    } else {
        cout << "No book borrowed." << endl;
    }
}
};

```

```

// Derived class that inherits from both Book and Borrower
class Library : public Book, public Borrower {
public:
    // Constructor to initialize both Book and Borrower details
    Library(string bookTitle, string bookAuthor, string bookISBN, string borrowerName, int
borrowerID)
        : Book(bookTitle, bookAuthor, bookISBN), Borrower(borrowerName, borrowerID) {}

```

```

// Function to simulate borrowing a book
void borrow() {
    if (borrowedBook == "") {
        borrowBook(title);
        cout << name << " borrowed the book: " << title << endl;
    } else {
        cout << name << " already borrowed a book: " << borrowedBook << endl;
    }
}

```

```

    }
}

// Function to simulate returning a book
void returnBack() {
    if (borrowedBook != "") {
        cout << name << " returned the book: " << borrowedBook << endl;
        returnBook();
    } else {
        cout << name << " has no book to return." << endl;
    }
}

// Function to display all details
void displayDetails() {
    displayBookDetails();
    displayBorrowerDetails();
}

};

int main() {
    // Creating a library object with book and borrower details
    Library lib("The Great Gatsby", "F. Scott Fitzgerald", "978-0743273565", "John Doe",
101);

    // Displaying initial details
    cout << "Library System Simulation:" << endl;

```

```

lib.displayDetails();

cout << "\nAttempting to borrow the book..." << endl;

lib.borrow(); // Borrow the book

cout << "\nAttempting to borrow the book again..." << endl;

lib.borrow(); // Try to borrow another book while already borrowing one

cout << "\nAttempting to return the book..." << endl;

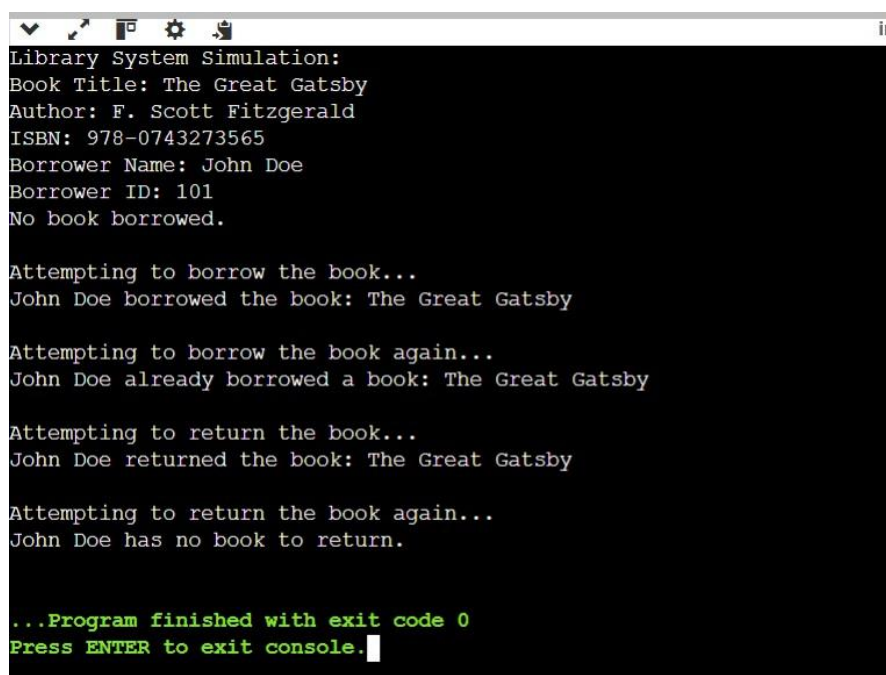
lib.returnBack(); // Return the book

cout << "\nAttempting to return the book again..." << endl;

lib.returnBack(); // Try to return a book that was already returned

return 0;
}

```



```

Library System Simulation:
Book Title: The Great Gatsby
Author: F. Scott Fitzgerald
ISBN: 978-0743273565
Borrower Name: John Doe
Borrower ID: 101
No book borrowed.

Attempting to borrow the book...
John Doe borrowed the book: The Great Gatsby

Attempting to borrow the book again...
John Doe already borrowed a book: The Great Gatsby

Attempting to return the book...
John Doe returned the book: The Great Gatsby

Attempting to return the book again...
John Doe has no book to return.

...Program finished with exit code 0
Press ENTER to exit console.

```

18. Design a C++ program to simulate a banking system using polymorphism. Create a base class Account with a virtual method calculateInterest(). Use the derived classes SavingsAccount and CurrentAccount to implement specific interest calculation logic:

SavingsAccount: Interest = Balance × Rate × Time.

CurrentAccount: No interest, but includes a maintenance fee deduction.

CODE –

```
#include <iostream>

using namespace std;

// Base class for account
class Account {
protected:
    double balance;
    double rate; // Interest rate
    double time; // Time period for interest calculation

public:
    // Constructor to initialize balance, rate, and time
    Account(double bal, double r, double t) : balance(bal), rate(r), time(t) {}

    // Virtual function to calculate interest
    virtual void calculateInterest() = 0; // Pure virtual function
    virtual void displayAccountDetails() = 0; // To display account details
};
```

```

// Derived class for SavingsAccount
class SavingsAccount : public Account {
public:
    // Constructor to initialize SavingsAccount details
    SavingsAccount(double bal, double r, double t) : Account(bal, r, t) {}

    // Overriding the calculateInterest function for SavingsAccount
    void calculateInterest() override {
        double interest = balance * rate * time;
        balance += interest;
        cout << "Interest for Savings Account: " << interest << endl;
    }

    // Function to display details of the Savings Account
    void displayAccountDetails() override {
        cout << "Savings Account Balance: " << balance << endl;
        cout << "Interest Rate: " << rate << "%" << endl;
        cout << "Time Period: " << time << " years" << endl;
    }
};

// Derived class for CurrentAccount
class CurrentAccount : public Account {
private:
    double maintenanceFee; // Monthly maintenance fee

public:

```



```

// Constructor to initialize CurrentAccount details

CurrentAccount(double bal, double r, double t, double fee) : Account(bal, r, t),
maintenanceFee(fee) {}

// Overriding the calculateInterest function for CurrentAccount
void calculateInterest() override {

    // No interest for CurrentAccount, but deduct maintenance fee
    balance -= maintenanceFee;

    cout << "Maintenance Fee Deducted: " << maintenanceFee << endl;
}

// Function to display details of the Current Account
void displayAccountDetails() override {

    cout << "Current Account Balance: " << balance << endl;
    cout << "Maintenance Fee: " << maintenanceFee << endl;
}

};

int main() {

    // Creating a SavingsAccount object

    Account* account1 = new SavingsAccount(1000.0, 0.05, 1); // Balance = 1000, Rate =
5%, Time = 1 year

    account1->displayAccountDetails();
    account1->calculateInterest();

    cout << "Updated Savings Account Balance: " << account1->balance << endl;

    cout << endl;
}

```

```

// Creating a CurrentAccount object

Account* account2 = new CurrentAccount(1000.0, 0.0, 1, 50); // Balance = 1000, No
interest, Maintenance Fee = 50

account2->displayAccountDetails();

account2->calculateInterest();

cout << "Updated Current Account Balance: " << account2->balance << endl;


// Clean up memory

delete account1;

delete account2;


return 0;
}

```

19. Create a C++ program to simulate an employee management system using hierarchical inheritance. Design a base class Employee that stores basic details (name, ID, and salary). Create two derived classes:

Manager: Add and calculate bonuses based on performance ratings.

Developer: Add and calculate overtime compensation based on extra hours worked.

The program should allow input for both types of employees and display their total earnings.

CODE –

```

#include <iostream>

#include <string>

using namespace std;

```

```
// Base class Employee
class Employee {
protected:
    string name;
    int id;
    double salary;

public:
    // Constructor to initialize Employee details
    Employee(string n, int i, double s) : name(n), id(i), salary(s) {}

    // Virtual function to calculate total earnings
    virtual void calculateEarnings() = 0;

    // Function to display employee details
    void displayDetails() {
        cout << "Employee Name: " << name << endl;
        cout << "Employee ID: " << id << endl;
        cout << "Basic Salary: $" << salary << endl;
    }
};

// Derived class Manager
class Manager : public Employee {
private:
    double performanceRating; // Manager's performance rating
```

public:

// Constructor to initialize Manager details

Manager(string n, int i, double s, double rating)

: Employee(n, i, s), performanceRating(rating) {}

// Overriding the calculateEarnings function for Manager

void calculateEarnings() override {

double bonus = salary * (performanceRating / 100); // Bonus based on performance
rating

double totalEarnings = salary + bonus;

cout << "Performance Rating: " << performanceRating << "%" << endl;

cout << "Manager's Bonus: \$" << bonus << endl;

cout << "Total Earnings: \$" << totalEarnings << endl;

}

};

// Derived class Developer

class Developer : public Employee {

private:

int overtimeHours; // Number of overtime hours worked

double overtimeRate; // Overtime compensation rate per hour

public:

// Constructor to initialize Developer details

Developer(string n, int i, double s, int hours, double rate)

: Employee(n, i, s), overtimeHours(hours), overtimeRate(rate) {}

```
// Overriding the calculateEarnings function for Developer
void calculateEarnings() override {
    double overtimeCompensation = overtimeHours * overtimeRate; // Compensation for
overtime

    double totalEarnings = salary + overtimeCompensation;
    cout << "Overtime Hours Worked: " << overtimeHours << endl;
    cout << "Overtime Compensation: $" << overtimeCompensation << endl;
    cout << "Total Earnings: $" << totalEarnings << endl;
}
};
```

```
int main() {
    string name;
    int id;
    double salary;

    // Input for Manager
    cout << "Enter Manager's Details:" << endl;
    cout << "Name: ";
    getline(cin, name);
    cout << "ID: ";
    cin >> id;
    cout << "Basic Salary: $";
    cin >> salary;
    double rating;
    cout << "Performance Rating (%): ";
    cin >> rating;
```

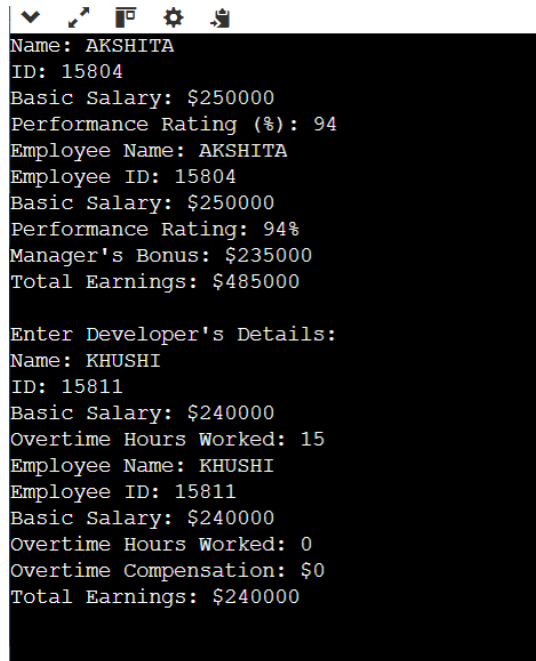
```
Manager manager(name, id, salary, rating);
manager.displayDetails();
manager.calculateEarnings();

cout << endl;

// Input for Developer
cin.ignore(); // To clear the input buffer from the previous cin
cout << "Enter Developer's Details:" << endl;
cout << "Name: ";
getline(cin, name);
cout << "ID: ";
cin >> id;
cout << "Basic Salary: $";
cin >> salary;
int hours;
double rate;
cout << "Overtime Hours Worked: ";
cin >> hours;
cout << "Overtime Rate ($ per hour): ";
cin >> rate;

Developer developer(name, id, salary, hours, rate);
developer.displayDetails();
developer.calculateEarnings();
```

```
    return 0;
}
```



```

Name: AKSHITA
ID: 15804
Basic Salary: $250000
Performance Rating (%): 94
Employee Name: AKSHITA
Employee ID: 15804
Basic Salary: $250000
Performance Rating: 94%
Manager's Bonus: $235000
Total Earnings: $485000

Enter Developer's Details:
Name: KHUSHI
ID: 15811
Basic Salary: $240000
Overtime Hours Worked: 15
Employee Name: KHUSHI
Employee ID: 15811
Basic Salary: $240000
Overtime Hours Worked: 0
Overtime Compensation: $0
Total Earnings: $240000
```

20. Create a C++ program to simulate a vehicle hierarchy using multi-level inheritance. Design a base class Vehicle that stores basic details (brand, model, and mileage). Extend it into the Car class to add attributes like fuel efficiency and speed. Further extend it into ElectricCar to include battery capacity and charging time. Implement methods to calculate:

Fuel Efficiency: Miles per gallon (for Car).

Range: Total distance the electric car can travel with a full charge.

CODE -

```
#include <iostream>
```

```
#include <string>
```

```
using namespace std;
```

```

// Base class Vehicle
class Vehicle {
protected:
    string brand;
    string model;
    double mileage; // Miles per gallon for fuel-based vehicles

public:
    // Constructor to initialize Vehicle details
    Vehicle(string b, string m, double mi) : brand(b), model(m), mileage(mi) {}

    // Method to display vehicle details
    void displayDetails() {
        cout << "Brand: " << brand << endl;
        cout << "Model: " << model << endl;
        cout << "Mileage: " << mileage << " miles per gallon" << endl;
    }
};

// Derived class Car extends Vehicle
class Car : public Vehicle {
protected:
    double fuelEfficiency; // Miles per gallon
    double speed; // Speed in miles per hour

public:
    // Constructor to initialize Car details

```



```

Car(string b, string m, double mi, double fe, double s)
    : Vehicle(b, m, mi), fuelEfficiency(fe), speed(s) {}

// Method to calculate fuel efficiency
void calculateFuelEfficiency() {
    cout << "Fuel Efficiency: " << fuelEfficiency << " miles per gallon" << endl;
}

// Method to display car-specific details
void displayCarDetails() {
    displayDetails();
    calculateFuelEfficiency();
    cout << "Speed: " << speed << " miles per hour" << endl;
}
};

// Derived class ElectricCar extends Car
class ElectricCar : public Car {
private:
    double batteryCapacity; // in kWh
    double chargingTime; // in hours

public:
    // Constructor to initialize ElectricCar details
    ElectricCar(string b, string m, double mi, double fe, double s, double bc, double ct)
        : Car(b, m, mi, fe, s), batteryCapacity(bc), chargingTime(ct) {}

```

```

// Method to calculate the range of the electric car
void calculateRange() {
    double range = batteryCapacity * 4; // Assuming each kWh gives 4 miles of range
    (example)
    cout << "Range on full charge: " << range << " miles" << endl;
}

// Method to display electric car-specific details
void displayElectricCarDetails() {
    displayCarDetails();
    calculateRange();
    cout << "Battery Capacity: " << batteryCapacity << " kWh" << endl;
    cout << "Charging Time: " << chargingTime << " hours" << endl;
}
};

int main() {
    // Creating an ElectricCar object
    ElectricCar myElectricCar("Tesla", "Model S", 100, 120, 150, 85, 1.5);

    // Displaying details of the electric car
    cout << "Electric Car Details:" << endl;
    myElectricCar.displayElectricCarDetails();

    return 0;
}

```

```
Electric Car Details:
Brand: Tesla
Model: Model S
Mileage: 100 miles per gallon
Fuel Efficiency: 120 miles per gallon
Speed: 150 miles per hour
Range on full charge: 340 miles
Battery Capacity: 85 kWh
Charging Time: 1.5 hours

...Program finished with exit code 0
Press ENTER to exit console.
```

21. Design a C++ program using **function overloading** to perform arithmetic operations on complex numbers. Define a Complex class with real and imaginary parts. Overload functions to handle the following operations:

Addition: Sum of two complex numbers.

Multiplication: Product of two complex numbers.

Magnitude: Calculate the magnitude of a single complex number.

The program should allow the user to select an operation, input complex numbers, and display results in the format $a + bi$ or $a - bi$ (where b is the imaginary part).

CODE –

```
#include <iostream>

#include <cmath> // For sqrt() function to calculate magnitude
using namespace std;

class Complex {
private:
    double real, imag;
```

public:

```
// Constructor to initialize complex number
```

```
Complex(double r = 0, double i = 0) : real(r), imag(i) {}
```

```
// Function to display complex number in the format a + bi or a - bi
```

```
void display() {
```

```
    if (imag >= 0)
```

```
        cout << real << " + " << imag << "i" << endl;
```

```
    else
```

```
        cout << real << " - " << -imag << "i" << endl;
```

```
}
```

```
// Overloading + operator for addition of two complex numbers
```

```
Complex operator+(const Complex& other) {
```

```
    return Complex(real + other.real, imag + other.imag);
```

```
}
```

```
// Overloading * operator for multiplication of two complex numbers
```

```
Complex operator*(const Complex& other) {
```

```
    return Complex(real * other.real - imag * other.imag,
```

```
        real * other.imag + imag * other.real);
```

```
}
```

```
// Function to calculate the magnitude (modulus) of a complex number
```

```
double magnitude() {
```

```
    return sqrt(real * real + imag * imag);
```

```
}  
};
```

```
int main() {  
    double r1, i1, r2, i2;  
    int choice;  
  
    // Input complex number 1  
    cout << "Enter real and imaginary part of first complex number: ";  
    cin >> r1 >> i1;  
    Complex c1(r1, i1);  
  
    // Input complex number 2  
    cout << "Enter real and imaginary part of second complex number: ";  
    cin >> r2 >> i2;  
    Complex c2(r2, i2);  
  
    // Menu for operation selection  
    cout << "Choose the operation:\n";  
    cout << "1. Add\n2. Multiply\n3. Magnitude of first complex number\n4. Magnitude of  
second complex number\n";  
    cin >> choice;  
  
    switch (choice) {  
        case 1: {  
            Complex result = c1 + c2; // Addition of complex numbers  
            cout << "The sum of the complex numbers is: ";
```

```

        result.display();
        break;
    }
    case 2: {
        Complex result = c1 * c2; // Multiplication of complex numbers
        cout << "The product of the complex numbers is: ";
        result.display();
        break;
    }
    case 3: {
        double result = c1.magnitude(); // Magnitude of the first complex number
        cout << "The magnitude of the first complex number is: " << result << endl;
        break;
    }
    case 4: {
        double result = c2.magnitude(); // Magnitude of the second complex number
        cout << "The magnitude of the second complex number is: " << result << endl;
        break;
    }
    default:
        cout << "Invalid choice!" << endl;
}

return 0;
}

```

```
Enter real and imaginary part of first complex number: 4
9
Enter real and imaginary part of second complex number: 6
7
Choose the operation:
1. Add
2. Multiply
3. Magnitude of first complex number
4. Magnitude of second complex number
1
The sum of the complex numbers is: 10 + 16i

...Program finished with exit code 0
Press ENTER to exit console.
```

22. Create a C++ program that uses polymorphism to calculate the area of various shapes. Define a base class Shape with a virtual method calculateArea(). Extend this base class into the following derived classes:

Rectangle: Calculates the area based on length and width.

Circle: Calculates the area based on the radius.

Triangle: Calculates the area using base and height.

The program should use dynamic polymorphism to handle these shapes and display the area of each.

CODE –

```
#include <iostream>

#include <cmath> // For M_PI to get the value of pi
using namespace std;

// Base class Shape
class Shape {
public:
    // Virtual function to calculate the area
```

```
    virtual double calculateArea() = 0; // Pure virtual function
};

// Derived class Rectangle
class Rectangle : public Shape {
private:
    double length, width;

public:
    // Constructor to initialize length and width
    Rectangle(double l, double w) : length(l), width(w) {}

    // Override the calculateArea method
    double calculateArea() override {
        return length * width; // Area of rectangle: length * width
    }
};
```

```
// Derived class Circle
class Circle : public Shape {
private:
    double radius;

public:
    // Constructor to initialize radius
    Circle(double r) : radius(r) {}
```



```

// Override the calculateArea method
double calculateArea() override {
    return M_PI * radius * radius; // Area of circle:  $\pi * r^2$ 
}
};

// Derived class Triangle
class Triangle : public Shape {
private:
    double base, height;

public:
    // Constructor to initialize base and height
    Triangle(double b, double h) : base(b), height(h) {}

    // Override the calculateArea method
    double calculateArea() override {
        return 0.5 * base * height; // Area of triangle:  $1/2 * base * height$ 
    }
};

// Function to display the area of the shape
void displayArea(Shape* shape) {
    cout << "Area: " << shape->calculateArea() << endl;
}

int main() {

```

```
// Create instances of different shapes

Rectangle rect(10.0, 5.0);

Circle circ(7.0);

Triangle tri(6.0, 8.0);


// Use dynamic polymorphism to display the area of each shape

cout << "Rectangle: ";

displayArea(&rect); // Calls Rectangle's calculateArea


cout << "Circle: ";

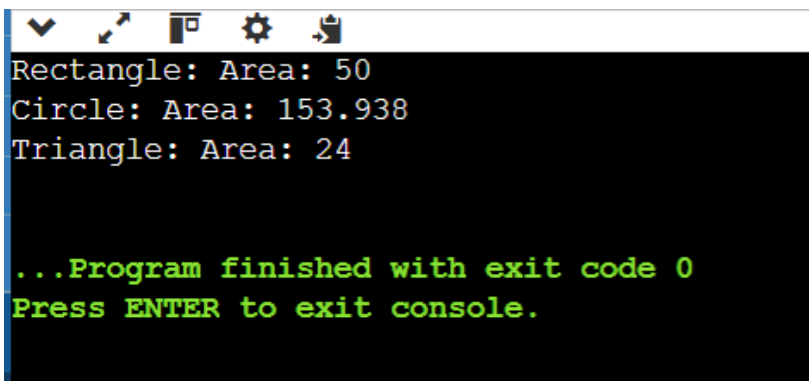
displayArea(&circ); // Calls Circle's calculateArea


cout << "Triangle: ";

displayArea(&tri); // Calls Triangle's calculateArea


return 0;

}
```

A screenshot of a console window showing the output of a C++ program. The window has a standard toolbar at the top with icons for window management and settings. The output text is as follows:

```
Rectangle: Area: 50
Circle: Area: 153.938
Triangle: Area: 24

...Program finished with exit code 0
Press ENTER to exit console.
```

23. Create a C++ program that demonstrates **function overloading** to calculate the area of different geometric shapes. Implement three overloaded functions named `calculateArea` that compute the area for the following shapes:

Circle: Accepts the radius.

Rectangle: Accepts the length and breadth.

Triangle: Accepts the base and height.

Additionally, use a menu-driven program to let the user choose the type of shape and input the respective parameters. Perform necessary validations on the input values.

CODE –

```
#include <iostream>

#include <cmath> // For M_PI to get the value of Pi
using namespace std;

// Overloaded function to calculate the area of a circle
double calculateArea(double radius) {
    if (radius <= 0) {
        cout << "Invalid input! Radius must be greater than 0." << endl;
        return -1;
    }
    return M_PI * radius * radius; // Area of circle:  $\pi * r^2$ 
}

// Overloaded function to calculate the area of a rectangle
double calculateArea(double length, double breadth) {
    if (length <= 0 || breadth <= 0) {
        cout << "Invalid input! Length and Breadth must be greater than 0." << endl;
        return -1;
    }
}
```

```

    }

    return length * breadth; // Area of rectangle: length * breadth
}

// Overloaded function to calculate the area of a triangle
double calculateArea(double base, double height) {
    if (base <= 0 || height <= 0) {
        cout << "Invalid input! Base and Height must be greater than 0." << endl;
        return -1;
    }
    return 0.5 * base * height; // Area of triangle: 1/2 * base * height
}

int main() {
    int choice;
    double area;

    cout << "Geometric Shape Area Calculator\n";
    cout << "1. Circle\n";
    cout << "2. Rectangle\n";
    cout << "3. Triangle\n";
    cout << "Enter your choice (1-3): ";
    cin >> choice;

    switch (choice) {
        case 1: {
            double radius;

```

```

    cout << "Enter radius of the circle: ";

    cin >> radius;

    area = calculateArea(radius);

    if (area != -1) {

        cout << "Area of the circle: " << area << endl;

    }

    break;
}

case 2: {

    double length, breadth;

    cout << "Enter length and breadth of the rectangle: ";

    cin >> length >> breadth;

    area = calculateArea(length, breadth);

    if (area != -1) {

        cout << "Area of the rectangle: " << area << endl;

    }

    break;
}

case 3: {

    double base, height;

    cout << "Enter base and height of the triangle: ";

    cin >> base >> height;

    area = calculateArea(base, height);

    if (area != -1) {

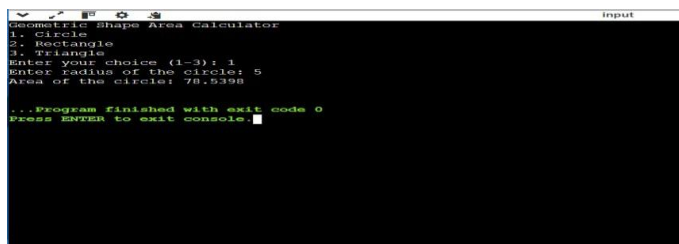
        cout << "Area of the triangle: " << area << endl;

    }

    break;
}

```

```
    }  
  
    default:  
  
        cout << "Invalid choice! Please select a valid option (1-3)." << endl;  
  
        break;  
  
    }  
  
    return 0;  
  
}
```



```
Geometric Shapes Area Calculator
1. Circle
2. Rectangle
3. Triangle
Enter your choice (1-3): 1
Enter Radius of the circle: 5
Area of the circle: 78.5398

...Program finished with exit code 0
Press ENTER to exit console.
```