

React Test

- Create a dashboard in react.
- Create Tabs and add routing to it
- Create separate components and render data inside it
- Add a toaster
- Create a left menu bar
- Fresher : Use Dummy json to bind the values
- Senior. : Use any one of the Backend / Node/Java/.net to of API creation and bind the values.



Dashboard



Our Programs



My Schedule



My Orders



Transcripts



Survey



Log Out



Registered Courses

1


Get More Deatils...



Orders Completed

1

Get More Deatils...



Fixed Issues

75

Tracked from Github



Help

Get Help

My Info

School Info

Parent/Guardian

Course Registration

Parent/Guardian



Name:

Implement

LastName:

Doe

Email:

Test2@Gmail.Com

Street:

Jjjjj

Address:

Unit 1504

Relationship:

Father

City:

Westford

State:

Massachusetts

WorkPhone:

1234567890

Zip:

232323

Add New Parent

- Create a different modules and redirection to other modules.
- Create a dummy data grid on those new modules / pages.

Parent Information



First Name *

implement

Last Name *

Doe

Relationship *

Father

Residing with Student *

Address *

jjjjj

Apt., P.O.Box, or Suite

Unit 1504

City *

Westford

State *

Massachusetts

Zip Code

232323

Phone

1234567890

Cell Phone *

1234567890

Work Phone

1234567890

Email *

test2@gmail.com

Save

Cancel

Zip:

232323


Add New Parent

✓ **Success!**
Updated parent details

✕

Registered Courses


1



Orders Completed


1


Get More Deatils...



Fixed Issues

75

 Tracked from Github



Help

Get Help

School Info

Parent/Guardian

Course Registration



Implement