


2.2 COLOR PALETTE

Color palette which should be dominant on all outward-facing collateral. All tints of the color palette are allowed.



PMS 1787


C 0 **R** 244

M 82 **G** 54

Y 53 **B** 76

K 0

#F4364C



PMS 2583


C 47 **R** 160

M 72 **G** 94

Y 0 **B** 181

K 0

#A25EB5



PMS 238

C 12 **R** 228

M 74 **G** 93

Y 0 **B** 191

K 0

#E45DBF



PMS 305


C 54 **R** 89

M 0 **G** 203

Y 6 **B** 232

K 0

#59CBE8



PMS BLUE 072


C 100 **R** 16

M 95 **G** 6

Y 0 **B** 159

K 3

#10069F



PMS 3375


C 36 **R** 122

M 0 **G** 225

Y 24 **B** 191

K 0

#7AE1BF



PMS 382


C 28 **R** 196

M 0 **G** 214

Y 100 **B** 0

K 0

#C4D600



CHARCOAL

C 0 **R** 60

M 0 **G** 60

Y 0 **B** 60

K 90

#333333