

# ROAD ACCIDENT ANALYSIS

Road Surface

All

Weather Conditions

All

Total CY Casualty

144.7K

-12.4%

Total CY Accidents

108.0K

-11.9%

CY Fatal Casualties

2.1K

-36.0%

CY Serious Casualties

21.2K

-17.1%

CY Slight Casualties

121.3K

-10.9%

## Casualties by Vehicle Type



Agricultural

312



Bike

11565



Bus

4828



Car

115204



Other

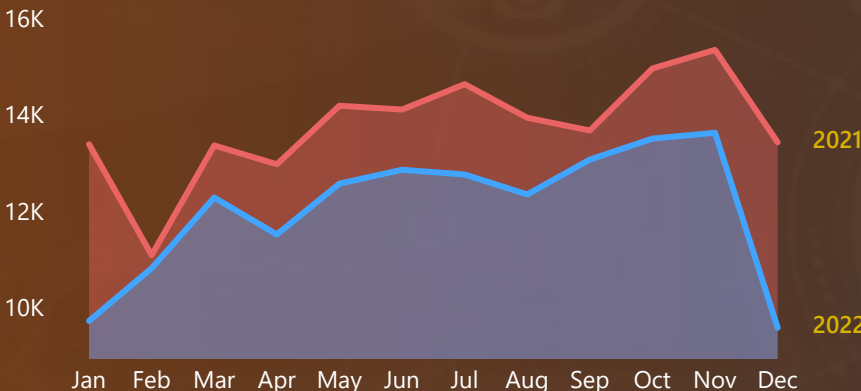
1086



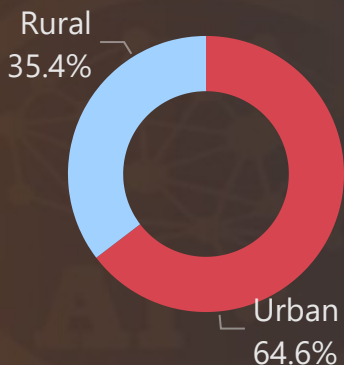
Van

11658

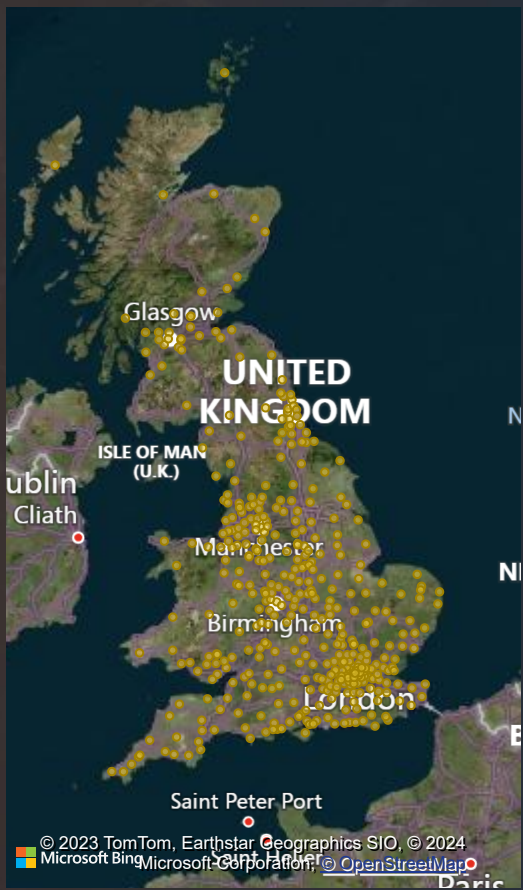
## CY Casualty vs PY Casualty Monthly Trend



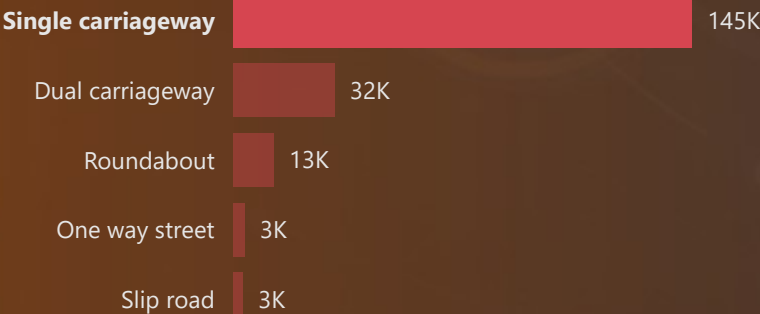
## CY Casualties by Urban/Rural



## Casualties by Location



## CY Casualties by Road\_Type



## CY Casualties by Light Condition

