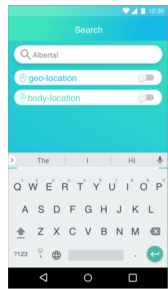
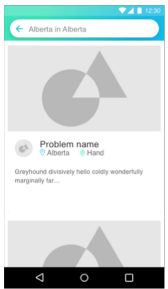
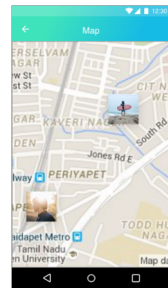


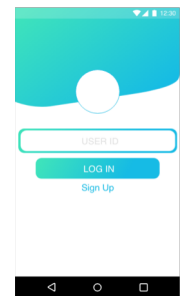
Results for search term are returned



User selects keyword, geo-location or body location to search

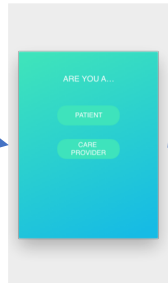


User selects map icon in top left to view all records on a map



User opens the app and encounters the login screen

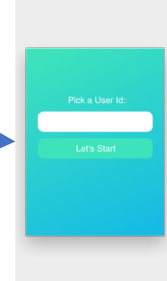
User selects sign up



User selects if they are a caregiver or patient



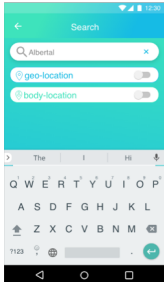
Enters user ID



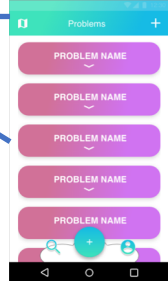
User selects picture icon in top left to view photo slideshow for the problem



User selects magnify glass in bottom menu to search



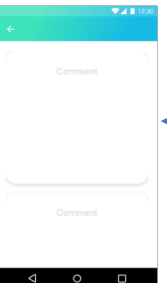
User is a patient and now logged in and sees problems



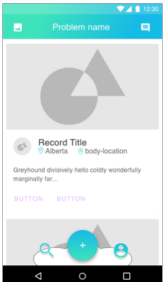
User can select a problem to see more details



User selects comment icon in top right to view care provider comments for that problem

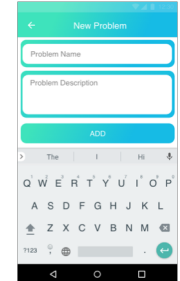


User sees records for that problem

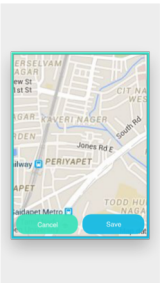


User selects + in top right corner to add a new problem

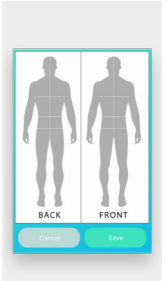
User select add and returns to problem list



User selects the camera icon to launch the camera


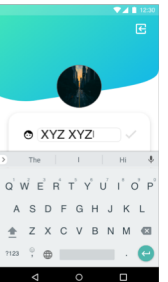


User selects geo-location to add a location



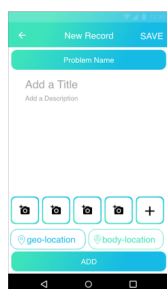
User selects body location to choose a body location on a body image

User selects pencil icon to edit name, phone or email



User selects profile icon in bottom menu

User can enter a title and description  
User saves record by selecting save in the top right or add on the bottom



User selects 'problem name' to select the problem to add record to