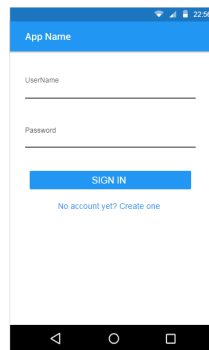


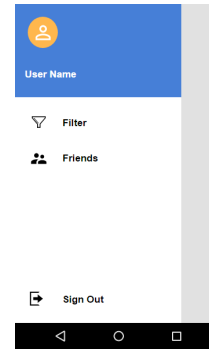
**Sign up Interface**  
 - User make a new account for User through "Sign up" button



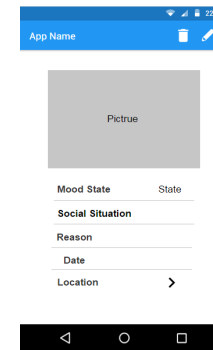
**Sign in Interface**  
 - User log in this activity through "Sign in" button  
 - User click "No account yet?Create one" can go to Sign up interface



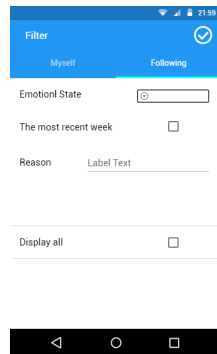
**Home Interface**  
 - User can see the mood history list in this interface  
 - User can click icon which left of AppName or draw from left side to get drawer  
 - User click "Add" icon can go to Create Interface  
 - User click "Earth" icon can go to Map Interface  
 - User click menu icon(RightUp) can choose Add follow  
 - User click one specific Mood event in list can go to view interface of one person  
 - User click Action icon (right of UserName) to delete or edit one specific mood event



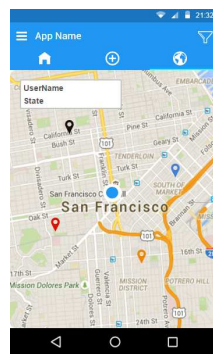
**Drawer**  
 - User click Filter can go to filter interface  
 - User click Friends can go to follower interface  
 - User click Sign Out will go to sign in interface



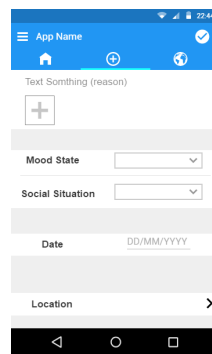
**View Interface**  
 - User can click delete icon in menu to delete mood event(Pre. in User's mood event)  
 - User can click edit icon in menu to edit mood event(Pre. in User's mood event)  
 - User click Location will see specific location in map



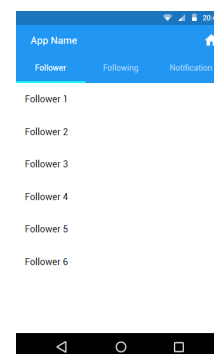
**Filter Interface**  
 - User can select Myself to filter own mood history or select Following to filter his/her follows' mood history  
 - User can edit filter section or check "Display all"  
 - User have to click Add Button to finish filtering



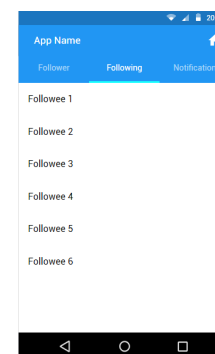
**Map Interface**  
 - User can click filter icon to filter the pin in the map  
 - User can see the other's mood state



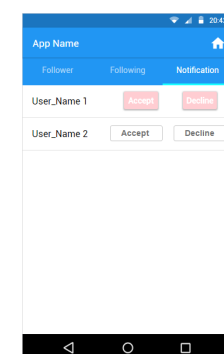
**Add Interface & Edit Interface**  
 - User can edit text in reason part  
 - User can click pic under text part to add photo  
 - User can click Location to decide his/her position in map



**Follower Interface**  
 - User can see all his/her followers



**Following Interface**  
 - User can see all person he/she following now



**Notification Interface**  
 - User can see the follow request  
 - User can click Accept Button to add new followers or Decline Button to reject