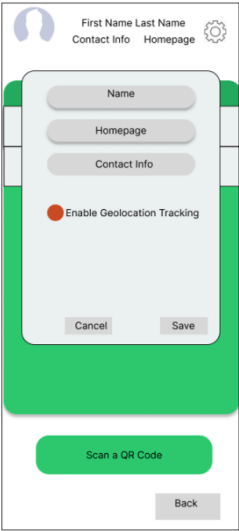



Main Menu
User can choose their role




Attendee Main Menu
Attendee can see and select their checked in events, scan a qr code to join another event, edit all their profile options, and return to the main menu



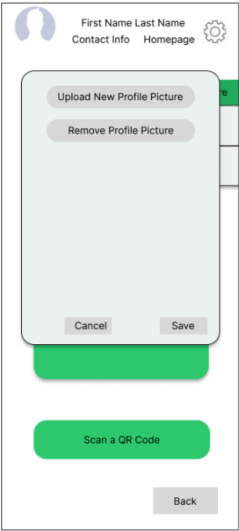
Attendee Profile Info Edit
Attendee can edit their name, homepage, and contact info, and enable or disable geolocation tracking




Attendee QR Scan
Camera popup for scanning QR code



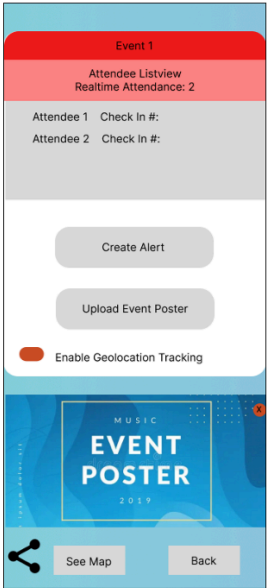
Attendee Event Viewer
Attendee can see the event name, info, all announcements, and can scroll through an album of all uploaded event posters



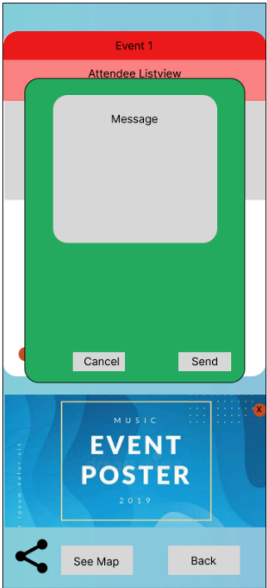
Attendee Profile Picture Edit
Attendee can upload a new profile picture or remove their current one



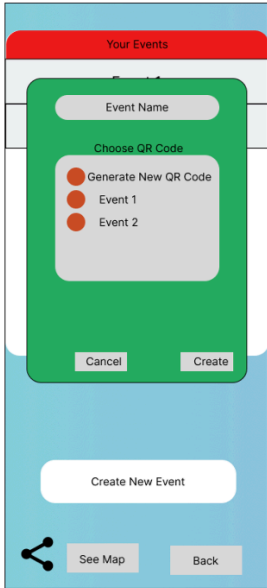
Organizer Main Menu
Organizer can see and select their events, create new ones, and return to the main menu



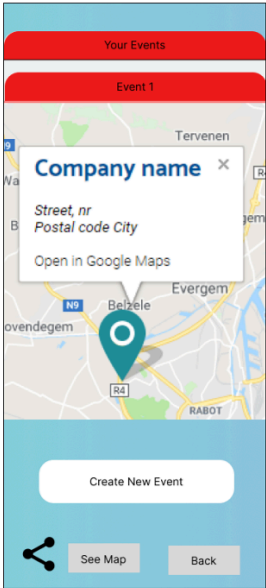
Organizer Event Editor
Organizer can see their event attendance and all attendees as well as their times checked in. They can also upload an event poster or create an alert for all attendees. Geolocation tracking can be enabled or disabled for the event. They can also scroll through an album of all posters and remove any



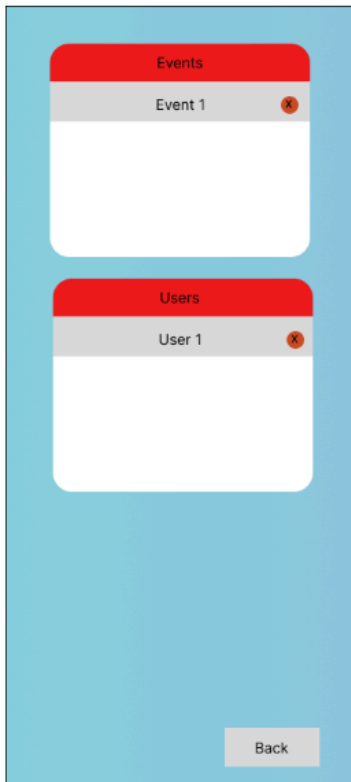
Organizer Create Alert menu
A popup that allows the organizer to send an alert to all attendees



Organizer Create Event
Organizer creates a new event, and can make or reuse a QR code from a previous event. A QR code choice must be selected to create the event

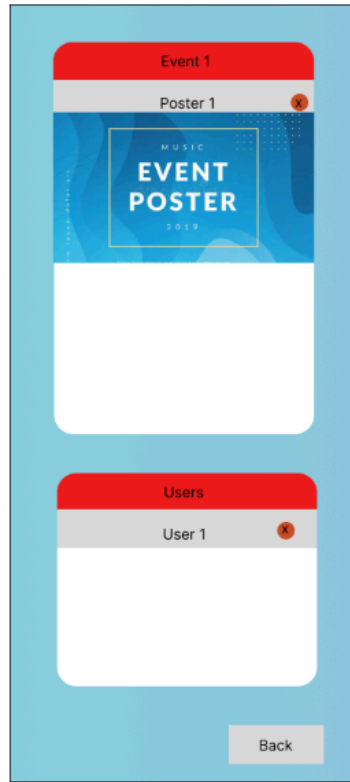


Organizer Map Viewer
Organizer can see where users are checking in from on map



Admin Main Menu

Administrator can select all events, and delete any events or users. All users will show up



Admin Event Viewer

Administrator can see and delete any posters and all checked in users for the event