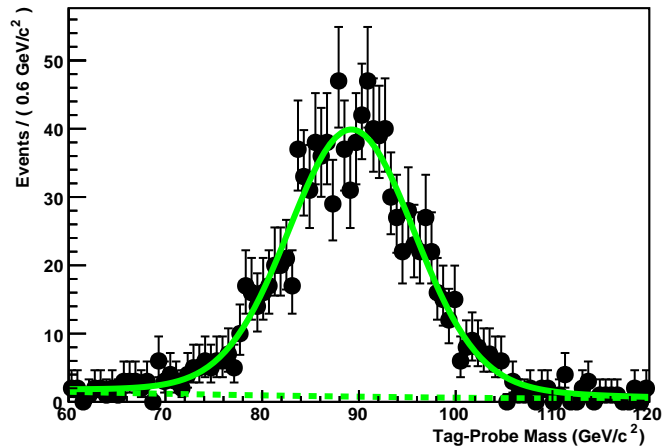
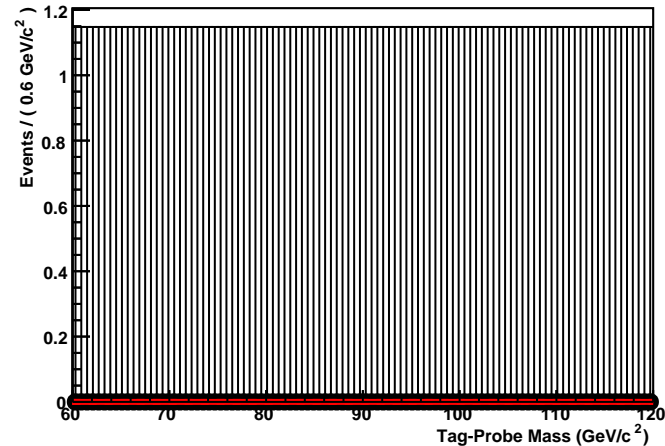
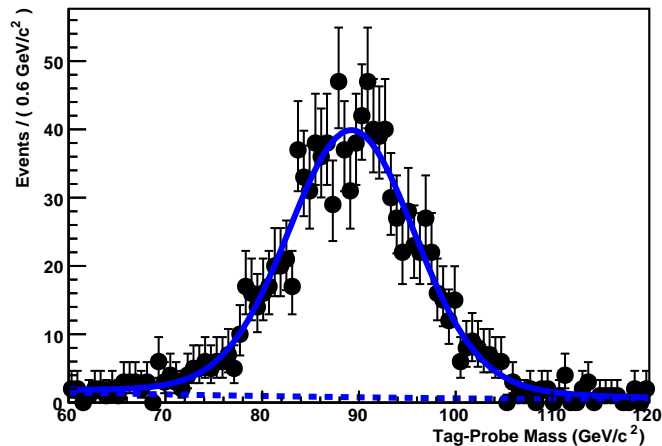


Passing Probes**Failing Probes****All Probes**

$\text{effBkg} = 1.000 \pm 0.006$
 $\text{efficiency} = 1.0000 \pm 0.0004$
 $\text{fSigAll} = 0.93 \pm 0.01$
 $\text{lf} = -2.4 \pm 3$
 $\text{lp} = -0.0220 \pm 0.010$
 $\text{mean} = 89.2 \pm 0.2$
 $\text{numTot} = 1210 \pm 35$
 $\text{sigma} = 6.1 \pm 0.2$
 $\text{width} = 2.5 \pm 0.4$