


Execution Mode: Serial      Total Consumption: 1238 VUM



Exceptions/Requests

3,373 / 262,990

Parsing Failed

0

Connect Rejected

3,325

Verify Failed

0

Other Errors

0

Response Timeout

48



Average RT (ms)

274.04

Max RT

5,006

Min RT


7

TP50

121


TP90

511



Success Rate

98.71 %



Average RPS


724.49

Max RPS

943

Average TPS

724.49




SLA Warn

0

SLA Stop

0



Bandwidth Traffic Peak


475.99 KB/s

Max Upstream Bandwidth

240.54 KB/s

Max Downstream Bandwidth

235.5 KB/s



Max Users

405

Response Code



Type	Quantity
5xx	0
4xx	0
3xx	0
2xx	259,617
1xx	0

Test Case List


General Index:

Name	Max Users	Requests	Average RT	Success Rate	Average RPS	Status
standalone	405	262,990	274.04ms	98.71%	724.49	Finished


standalone

Execution Time: 2024/08/13 04:42:46 GMT+08:00 ~ 2024/08/13 04:48:48 GMT+08:00

Execution Duration: 0h 6m 3s

 Success Rate

98.71%

 Exceptions/Requests

3,373 / 262,990

Requests

262,990

Normal Number

259,617

Exceptions

3,373

Transactions

262,990

Parsing Failed

0

Connect Rejected

3,325

Verify Failed

0

Other Errors

0

Response Timeout

48

Average RPS & Max Users

 Average RPS

724.49

Max RPS

943

TPS

724.49

 Max Users

405

Max Upstream Bandwidth

240.54KB/s

Max Downstream Bandwidth

235.5KB/s

Traffic Peak

475.99KB/s

Average RT

 Average RT (ms)

274.04

Max RT

5,006

TP50

121

TP75

271

TP90

511

TP95

761

Min RT

7

TP99

5,000


TP99.9

5,001

TP99.99

5,001

Responses/Requests

 Responses/Requests

259,617 / 262,990

1xx

0

2xx

259,617

3xx

0

4xx

0

5xx

0

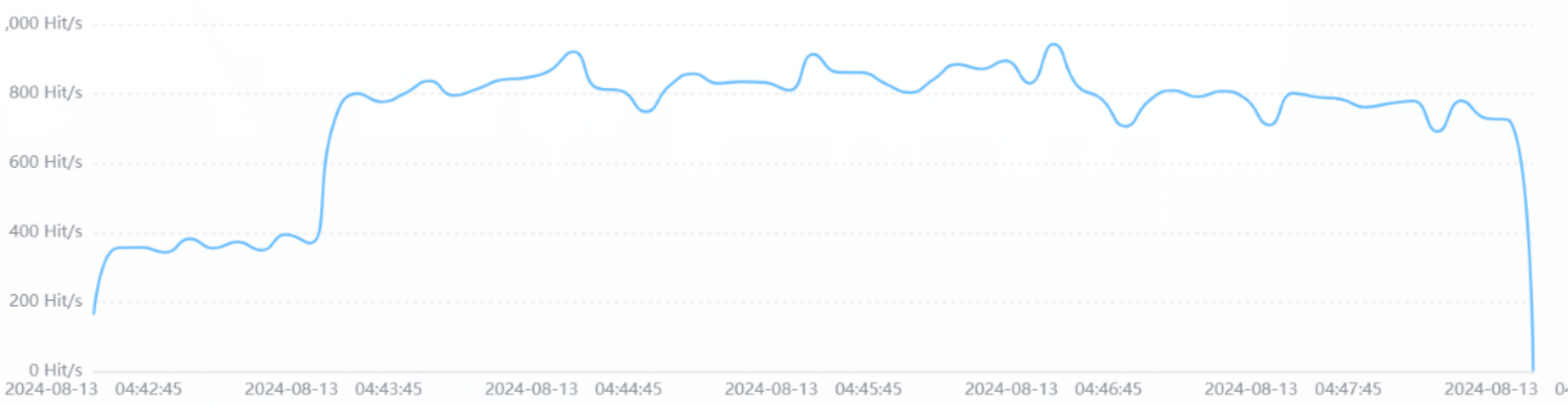
Request Details

Name	Max Users	Requests	Average RT	Success Rate	Average RPS	Status
oreateUser-patientInf service	405	262,990	274.04ms	98.71%	724.49	-

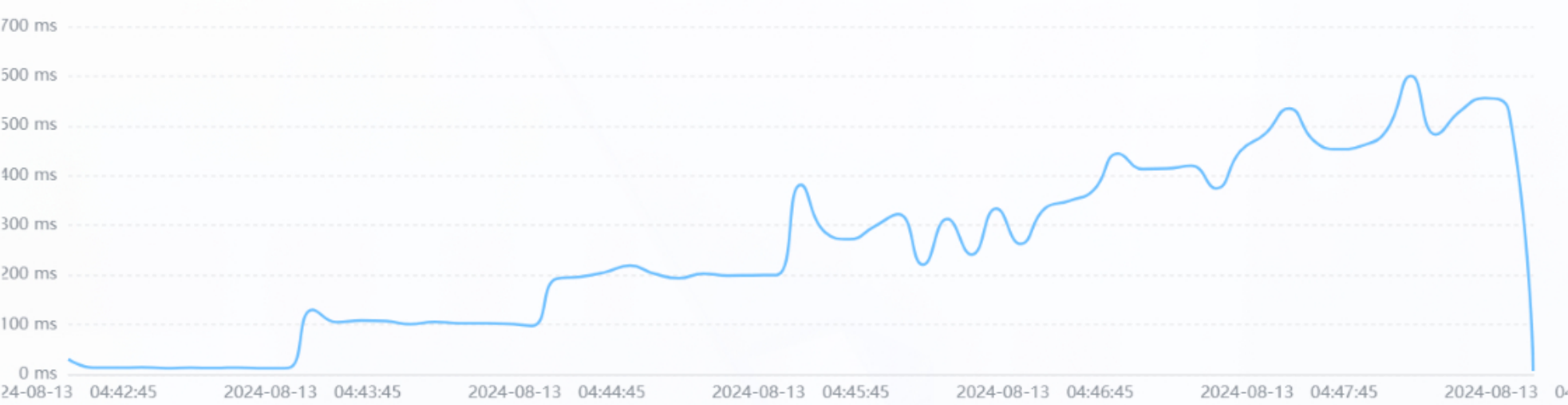


standalone

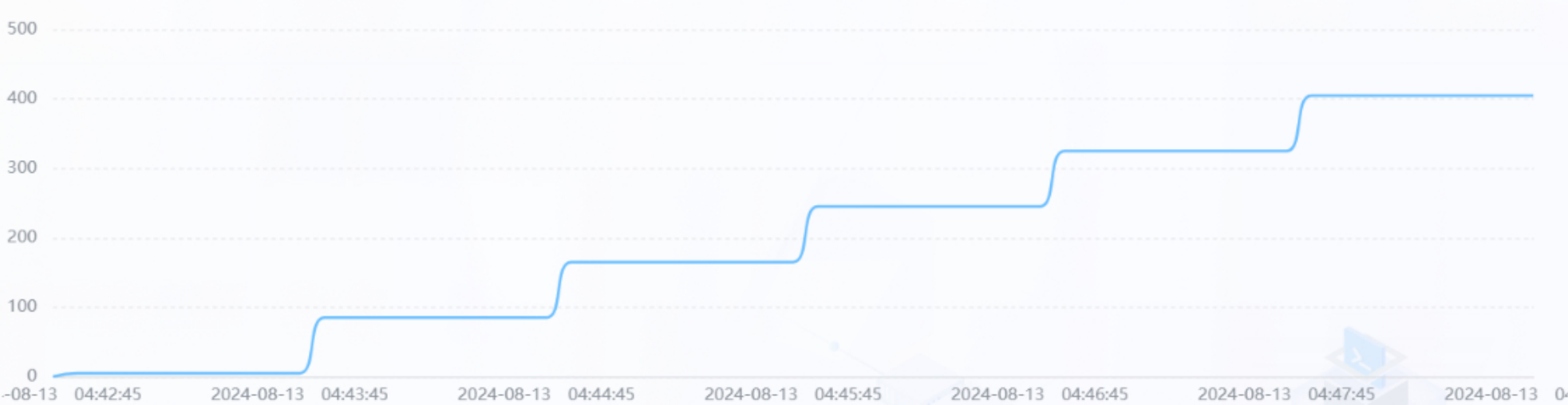
Average RPS



Average RT

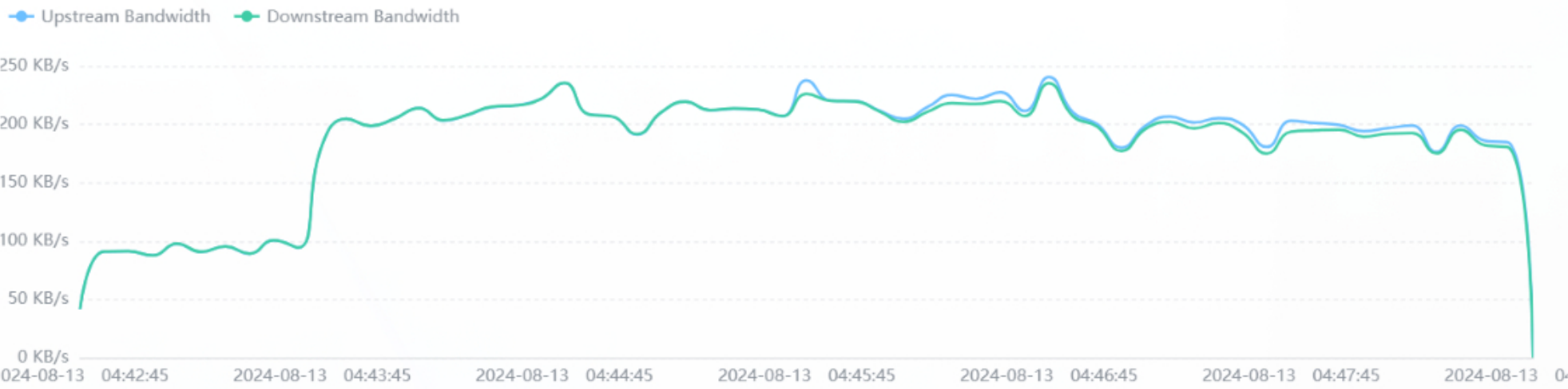


Concurrent Number

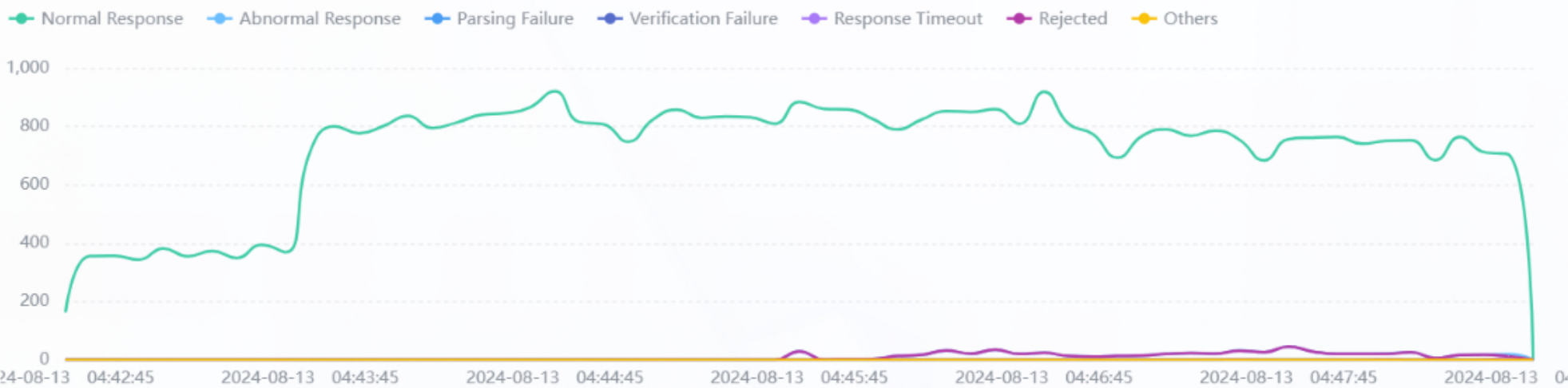


standalone

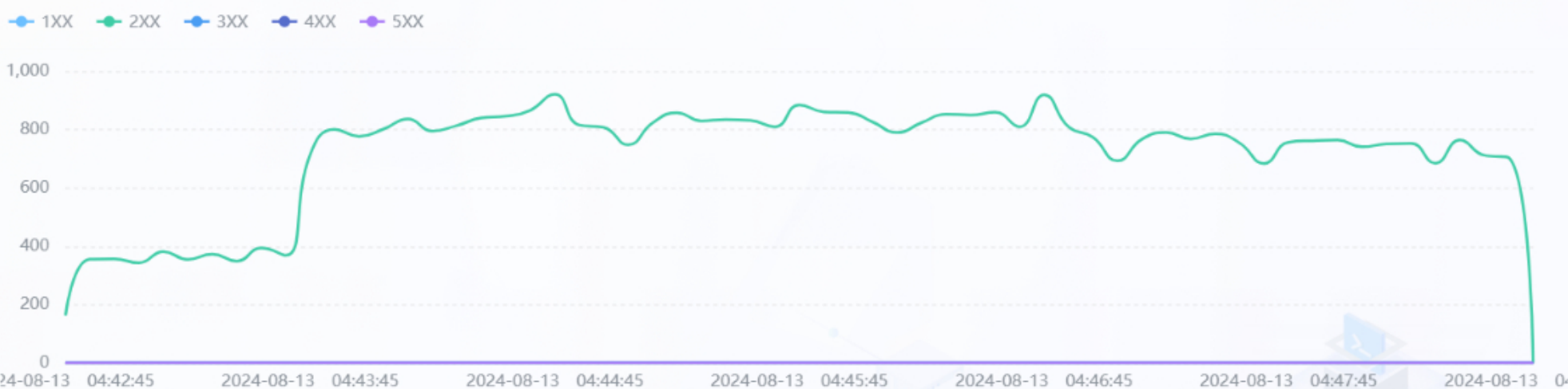
Bandwidth



Response Status Distribution

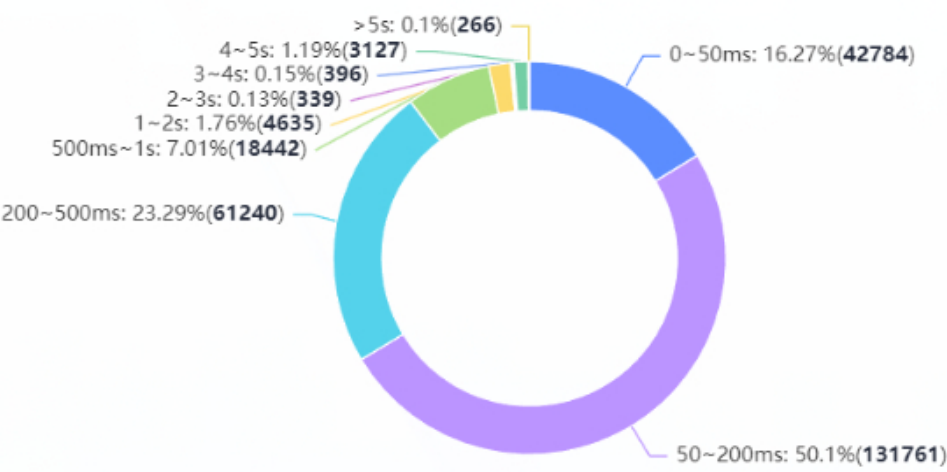


Response Code Distribution



standalone

Response Time Range Ratio



Type	Quantity
0~50ms	42,784
50~200ms	131,761
200~500ms	61,240
500ms~1s	18,442
1~2s	4,635
2~3s	339
3~4s	396
4~5s	3,127
>5s	266

Max TP Response Time

