



Agenda

- Dados em todos os lugares
- Data-driven companies
- Data Literacy
- Data Analytics

Celso Poderoso

cpoderoso@gmail.com

@cpoderoso

www.linkedin.com/in/cpoderoso



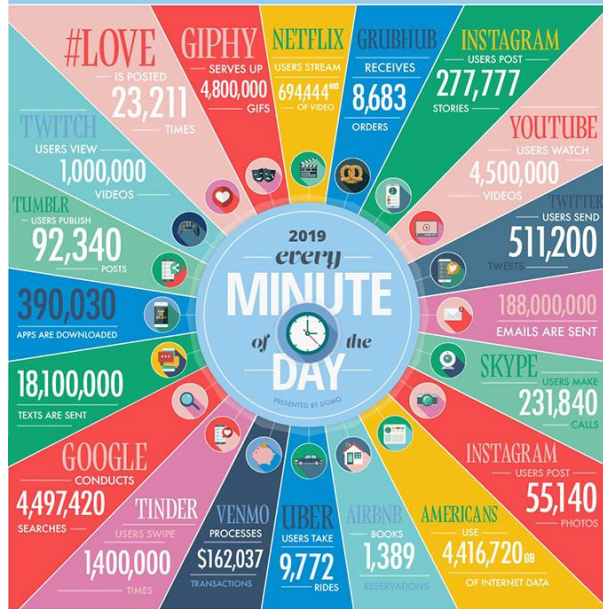
O mundo cercado por dados



DATA NEVER SLEEPS 7.0

How much data is generated *every minute*?

There's no way around it: big data just keeps getting bigger. The numbers are staggering, and they're not slowing down. By 2020, there will be 4.5 more bytes of data than there are stars in the observable universe. In our 7th edition of Data Never Sleeps, we bring you the latest stats on how much data is being created in every digital minute—and the numbers are staggering.



The world's internet population is growing significantly year-over-year. As of January 2019, the internet reaches 36.1% of the world's population and now represents 4.39 billion people—a 1% increase from January 2018.



GLOBAL INTERNET POPULATION GROWTH 2012-2018 (IN BILLIONS)

SOURCES: STATISTA, INTERNET LIVE STATS, EXPANDED HAMBURG, NATIONAL ASSOCIATION OF CITY TRANSPORTATION OFFICIALS, WIRED



The ability to make data-driven decisions is crucial to any business. With each click, swipe, share, and like, a world of valuable information is created. Domo puts the power to make those decisions right into the palm of your hand by connecting your data and your people at any moment, on any device, so they can make the kind of decisions that make an impact.

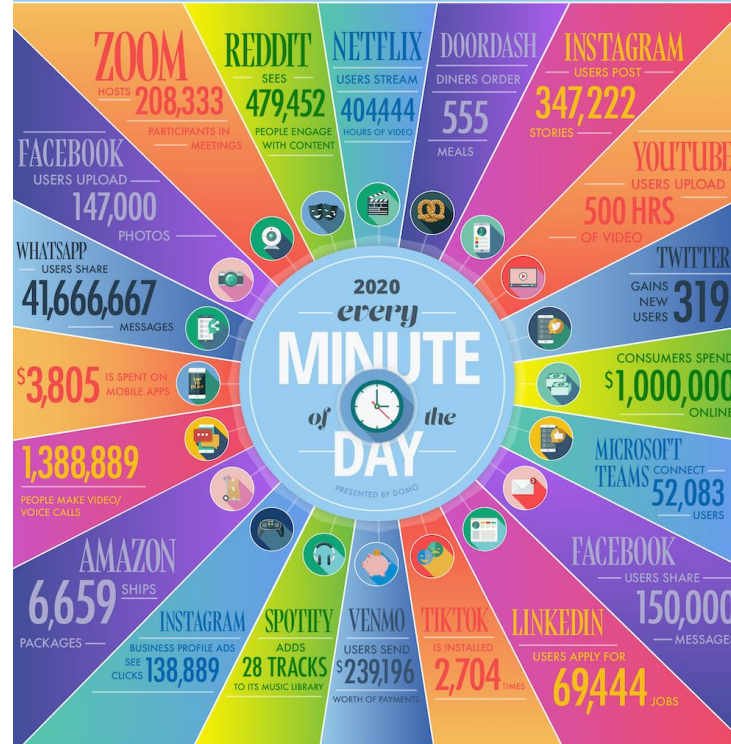
Learn more at domo.com



DATA NEVER SLEEPS 8.0

How much data is generated *every minute*?

In 2020, the world changed fundamentally—and so did the data that makes the world go round. As COVID-19 swept the globe, nearly every aspect of life—from work to working out—moved online, and people depended more and more on apps and the internet to socialize, educate and entertain ourselves. Before quarantine, just 15% of Americans worked from home. Now over half do. And that's not the only big shift. In our 8th edition of Data Never Sleeps, we bring you the latest stats on how much data is being created in every digital minute—a trend that shows no sign of stopping.



The world's internet population is growing significantly year-over-year. As of April 2020, the internet reaches 59% of the world's population and now represents 4.57 billion people—a 6% increase from January 2019.



GLOBAL INTERNET POPULATION GROWTH 2014-2020 (IN BILLIONS)

SOURCES: STATISTA, VISUAL CAPITALIST, BUSINESS INSIDER, GAME SPOT, TECH CRUNCH, COMSCORE AGENCY, DOORDASH, BUSINESS OF APPS, NEW YORK TIMES, MUSIC BUSINESS WORLDWIDE, INC., THE VERGE, INC., HOOKNORTH, DUSTIN STOUT, REDDOT, USER, AMAZON, WIRED



As the world changes, businesses need to change with the times—and that requires data. Every click, swipe, share or like tells you something about your customers and what they want, and Domo is here to help your business make sense of all of it. Domo gives you the power to make data-driven decisions at any moment, on any device, so you can make smart choices in a rapidly changing world.

Learn more at domo.com



Data Never Sleeps 9.0

How much data is generated *every minute*?

The 2020 pandemic upended everything, from how we engage with each other to how we engage with brands and the digital world. At the same time, it transformed how we eat, how we work and how we entertain ourselves. Data never sleeps and it shows no signs of slowing down. In our 9th edition of the "Data Never Sleeps" infographic, we bring you a glimpse of how much data is created every digital minute in our increasingly data-driven world.



As of July 2021, the internet reaches 65% of the world's population and now represents 5.17 billion people—a 10% increase from January 2021. Of this total, 92.6 percent accessed the internet via mobile devices. According to Statista, the total amount of data consumed globally in 2021 was 79 zettabytes, an annual number projected to grow to over 180 zettabytes by 2025.

Global Internet Population Growth (IN BILLIONS)



As the world changes, businesses need to change too—and that requires data. Domo gives you the power to make data-driven decisions at any moment, on any device, so that you can make smart choices in a rapidly changing world. Every click, swipe, share, or like tells you something about your customers and what they want, and Domo is here to help you and your business make sense of all of it.

Learn more at domo.com

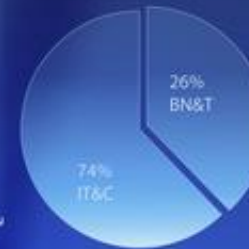
SOURCES: LOCAL IQ, BUSINESS OF APPS, DUSTIN STOUT, HOOKNORTH, EXPANDED HAMBURG, INTERNET WORLD STATS, STATISTA, CNBC, BRANDWATCH, KILL THE CABLE BILL, YOUTUBE, KINISTA, THE VERGE, MANAGEMENT COMMUNICATIONS, A CASE ANALYSIS APPROACH, INTERNET LIVE STATS, SODA, STATISTA



Projected sales of main products in 2013

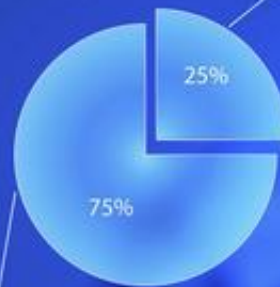


Distribution of market share among the major industry players



Distribution of market share among the major industry players: IT & C and BN & T was 74% and 26% percent respectively. A further change in the economic situation in the market will be characterized by a more equal distribution of market share major players

Share of market activity



Changes in the activity of the active and passive market is uncertain. Established positive trends in various market segments.

Passive market share



Projected sales of main products in 2013



Data-driven Decision Making



Data Literacy



Data Analytics

- Descriptive (*what happened*)
- Diagnostic (*why happened*)
- Predictive (*what will happen*)
- Prescriptive (*how to act*)

Celso Poderoso

cpoderoso@gmail.com

[@cpoderoso](#)

www.linkedin.com/in/cpoderoso

