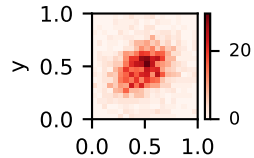
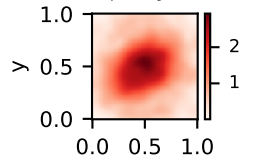


(d)

Raw data

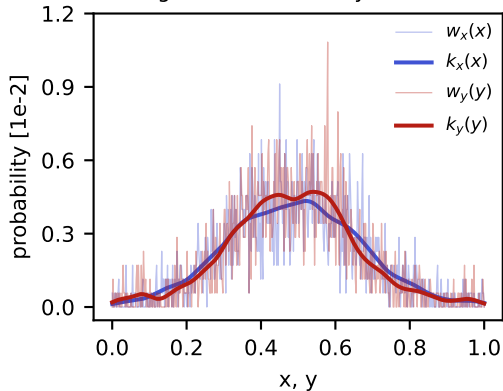
 $\hat{f}_d(x, y)$ 

x

(e)

Correlated 2D Gaussian

Marginal kernel density estimates



(f)

Comparison to target

