




## **DC Geared Motor with Encoder MO-SPG-30E-XXXX**



## **USER'S MANUAL**

**V1.1**

**May 2011**

Information contained in this publication regarding device applications and the like is intended through suggestion only and may be superseded by updates. It is your responsibility to ensure that your application meets with your specifications. No representation or warranty is given and no liability is assumed by Cytron Technologies Incorporated with respect to the accuracy or use of such information, or infringement of patents or other intellectual property rights arising from such use or otherwise. Use of Cytron Technologies's products as critical components in life support systems is not authorized except with express written approval by Cytron Technologies. No licenses are conveyed, implicitly or otherwise, under any intellectual property rights.

## Index

1. Introduction and Overview	3
2. Pin Descriptions	5
3. Sample Schematic	7
4. Warranty	8

## 1. Introduction and Overview



Figure 1.0 DC geared motor with encoder and its removable cover

This document explains the general method to use the encoder for MO-SPG-30E-XXXX. “XXX” is referring to the gear ratio of Cytron’s SPG-30 Geared Motor series which is either 20, 30, 60, 150, 200 or 300. This DC Geared Motor with Encoder is formed by a quadrature hall effect encoder board which is designed to fit on the rear shaft of Cytron’s SPG-30 Geared Motor series. Two hall effect sensor are placed 90 degree apart to sense and produce two output A and B which is 90 degree out of phase and allowing the direction of rotation to be determined. This encoder provides 3 counts per revolution of the rear shaft. Please note that the encoder is mounted at the rear shaft, the minimum resolution is depends on the motor’s gear ratio.

### Features of Quadrature Hall Effect Encoder:

- Operating voltage : 4.5 V to 5.5 V
- Two digital outputs ( Quadrature waveform )
- Small in size and light in weight
- Resolution : 3 pulses per rear shaft revolution, single channel output.
  - 60 counts per main shaft revolution for 1:20 geared motor

- 90 counts per main shaft revolution for 1:30 geared motor
- 180 counts per main shaft revolution for 1:60 geared motor
- 450 count per main shaft revolution for 1:150 geared motor
- 600 count per main shaft revolution for 1:200 geared motor
- 900 count per main shaft revolution for 1:300 geared motor

### 1.1. State Diagrams and Waveform

State Diagram

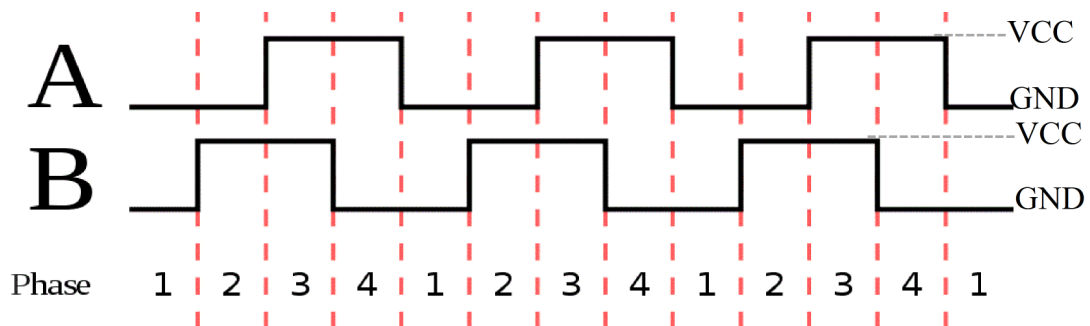
Clockwise Rotation

Phase	A	B
1	0	0
2	0	1
3	1	1
4	1	0

Counter Clockwise Rotation

Phase	A	B
1	1	0
2	1	1
3	0	1
4	0	0

Square quadrature waveform for Channel A and B (Clockwise)



## 2. Pin Descriptions




Figure 2.0 2020-06 connector pin descriptions

Pin	Name	Description
1	Motor -	Output of motor driver
2	Motor +	Output of motor driver
3	Hall effect sensor VCC	Supply voltage for sensor circuit (4.5V-5.5V)
4	Hall effect sensor GND	Ground
5	Channel A	Output of the encoder
6	Channel B	Output of the encoder




Figure 2.1 Rear view of the motor with encoder and cover



### 3. Sample Schematic

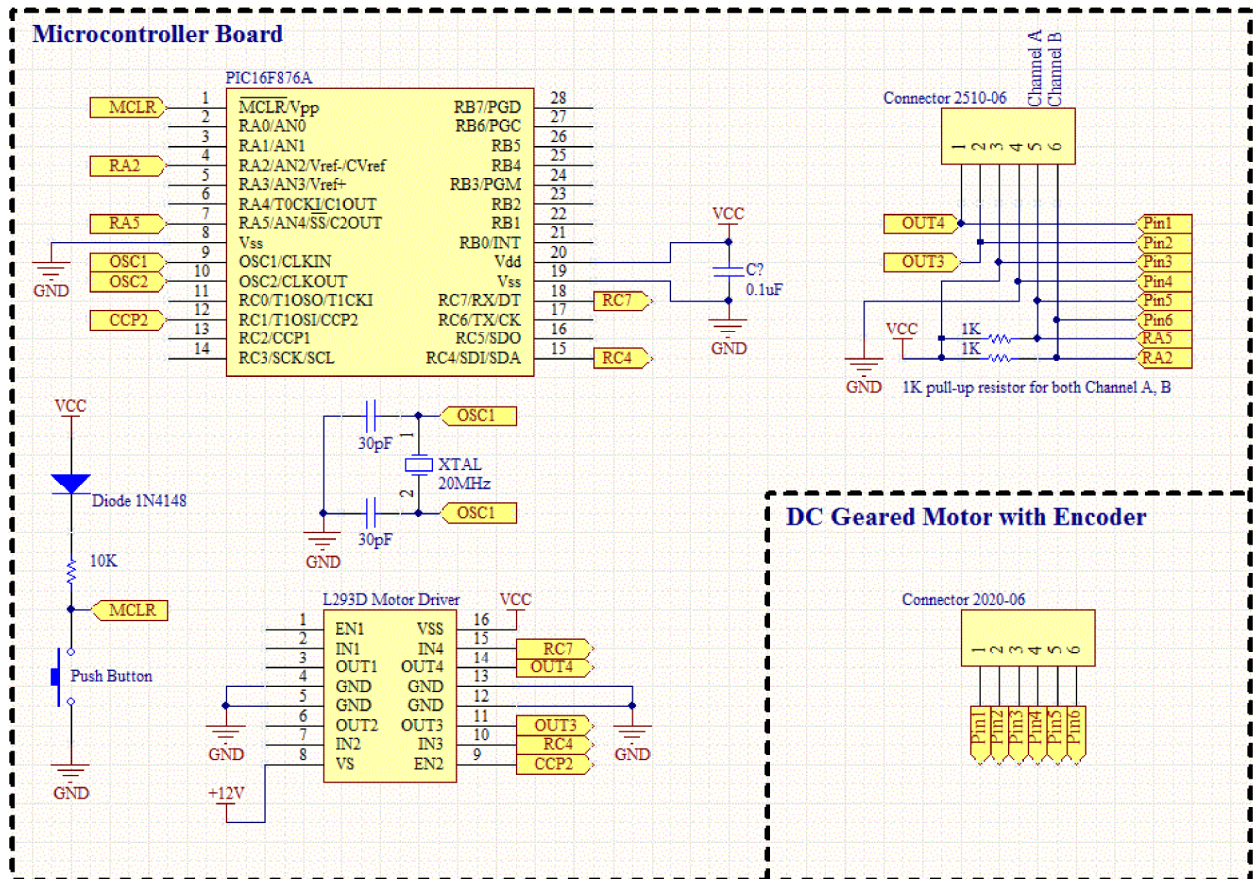


Figure 3.0 Sample schematic diagram with respect to sample source code\*\*

**\*\*Schematic above is an example with respect to the sample source code provided. RC4, RC7, RA2, and RA5 can be replaced by any other digital I/O pins. Besides, for PWM control, user can also use CCP1 instead of CCP2. For Channel A and channel B, this sample (schematic and source code) shows continuous monitoring of quadrature signals which can be done by any digital I/O pin. Users are encouraged to modify the schematic and source code to allow use of external interrupt to count the rising or falling edge of either channel to reduce the processing power used by monitoring both channel A and B.**

#### **4. Warranty**

- Product warranty is valid for 6 months
- Warranty only applies to manufacturing defect.
- Damage caused by misuse is not covered under warranty.
- Warranty does not cover freight cost for both ways.

*Prepared by*  
***Cytron Technologies Sdn. Bhd.***  
19, Jalan Kebudayaan 1A,  
Taman Universiti,  
81300 Skudai,  
Johor, Malaysia.

*Tel:* +607-521 3178  
*Fax:* +607-521 1861

*URL:* [www.cytron.com.my](http://www.cytron.com.my)  
*Email:* [support@cytron.com.my](mailto:support@cytron.com.my)  
[sales@cytron.com.my](mailto:sales@cytron.com.my)