

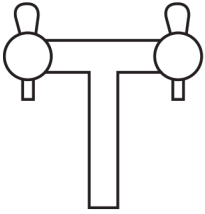
Colour Guide



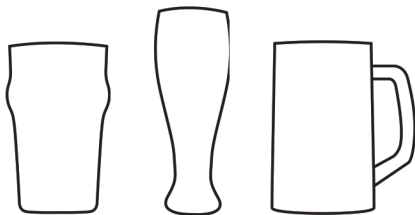
This is the colour palette to be used for the Tap. Each kind of beer will be represented by the type of beer and will use this colour scheme to represent them. A neutral background will be used to allow these elements to be easily displayed.

Logo and Icons

Logo



Mugs

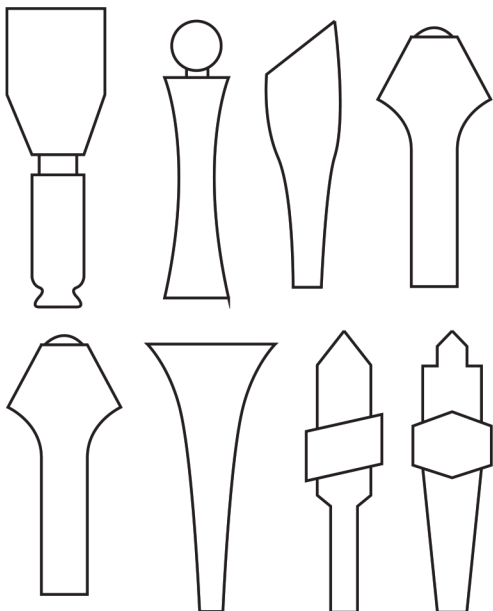


First pint glass is for Stouts, Porters, and Brown Ales.

Mug is used for Lagers and Ales

Second pint is used for IPA's, Pilsners, and Kolsh

Tapheads



Use any one of these tapheads for each kind of beer