

Problem 1

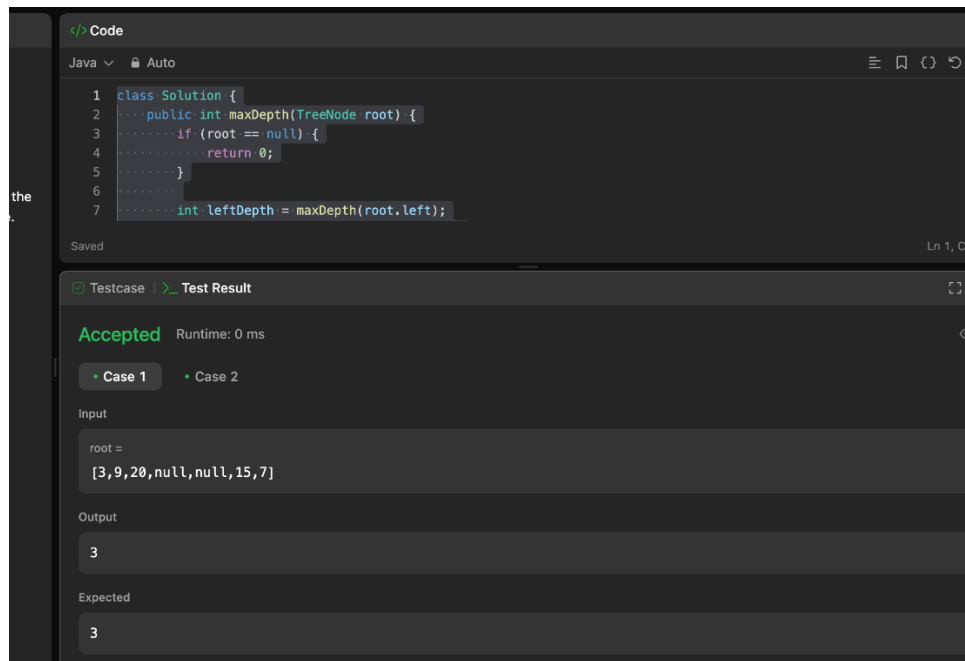
Aim:

Maximum Depth of Binary Tree

Code:

```
class Solution {  
    public int maxDepth(TreeNode root) {  
        if (root == null) {  
            return 0;  
        }  
  
        int leftDepth = maxDepth(root.left);  
        int rightDepth = maxDepth(root.right);  
  
        return Math.max(leftDepth, rightDepth) + 1;  
    }  
}
```

Output:



```
Code  
Java ▾ Auto  
1 class Solution {  
2     public int maxDepth(TreeNode root) {  
3         if (root == null) {  
4             return 0;  
5         }  
6         int leftDepth = maxDepth(root.left);  
7     }  
8 }  
Saved  
Ln 1, Col 1  
Testcase | Test Result  
Accepted Runtime: 0 ms  
• Case 1 • Case 2  
Input  
root =  
[3,9,20,null,null,15,7]  
Output  
3  
Expected  
3
```

Problem 2

Aim:

Validate Binary Search Tree

Code:

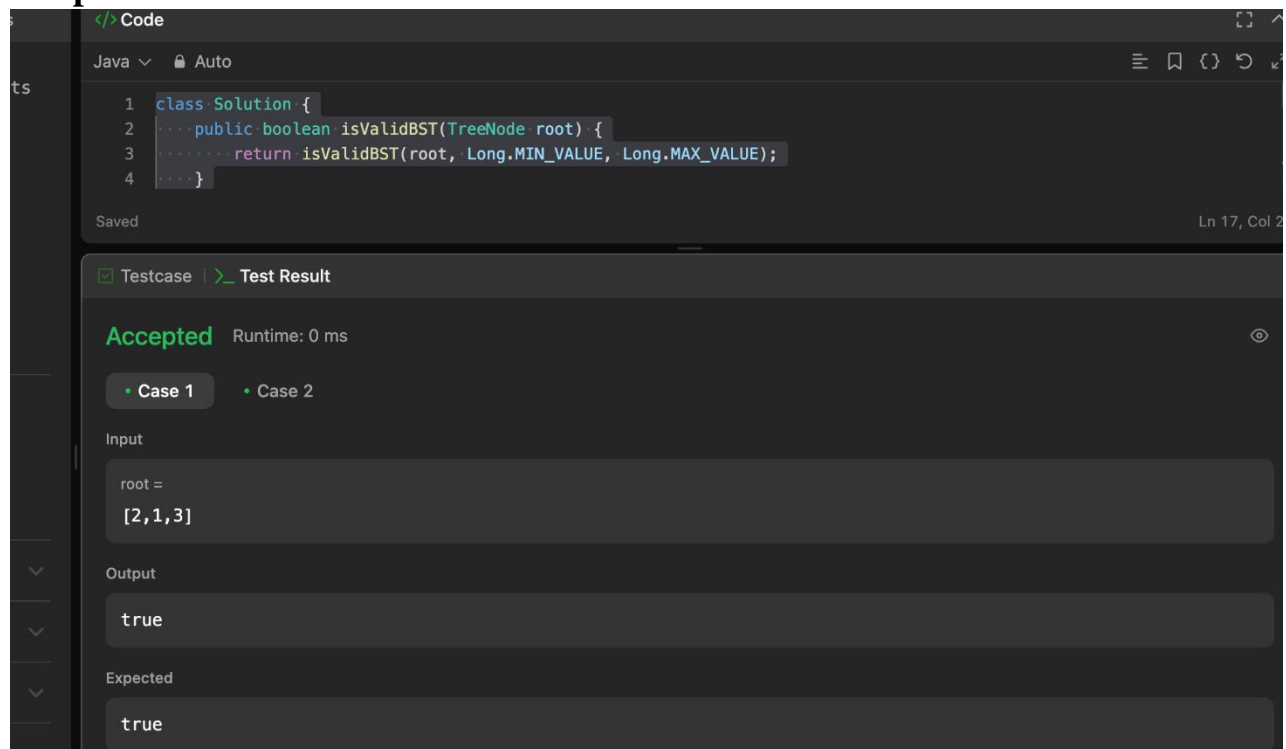
```
class Solution {
    public boolean isValidBST(TreeNode root) {
        return isValidBST(root, Long.MIN_VALUE, Long.MAX_VALUE);
    }

    private boolean isValidBST(TreeNode node, long min, long max) {
        if (node == null) {
            return true;
        }

        if (node.val <= min || node.val >= max) {
            return false;
        }

        return isValidBST(node.left, min, node.val) && isValidBST(node.right, node.val, max);
    }
}
```

Output:



The screenshot displays a code editor with the following Java code:

```
1 class Solution {
2     public boolean isValidBST(TreeNode root) {
3         return isValidBST(root, Long.MIN_VALUE, Long.MAX_VALUE);
4     }
5 }
```

Below the code editor, the test results are shown:

- Testcase** | **Test Result**
- Accepted** Runtime: 0 ms
- Case 1** • Case 2
- Input**
root =
[2,1,3]
- Output**
true
- Expected**
true

Problem 3

Aim: Symmetric Tree

```
Code : class Solution {
    public boolean isSymmetric(TreeNode root) {
        if (root == null) {
            return true;
        }
        return isMirror(root.left, root.right);
    }

    private boolean isMirror(TreeNode t1, TreeNode t2) {
        if (t1 == null && t2 == null) {
            return true;
        }
        if (t1 == null || t2 == null) {
            return false;
        }

        return (t1.val == t2.val)
            && isMirror(t1.left, t2.right)
            && isMirror(t1.right, t2.left);
    }
}
```

Output:

The screenshot shows a code editor with the following content:

```
</> Code
Java Auto
1 class Solution {
2     public boolean isSymmetric(TreeNode root) {
3         if (root == null) {
4             return true;
5         }
6     }
7 }
Saved
```

Testcase | Test Result

Accepted Runtime: 0 ms

• Case 1 • Case 2

Input

root =
[1,2,2,3,4,4,3]

Output

true

Expected

true

Problem 4

Aim: Binary Tree Level Order Traversal

Code:

```
import java.util.*;

class Solution {
    public List<List<Integer>> levelOrder(TreeNode root) {
        List<List<Integer>> result = new ArrayList<>();
        if (root == null) {
            return result;
        }

        Queue<TreeNode> queue = new LinkedList<>();
        queue.offer(root);

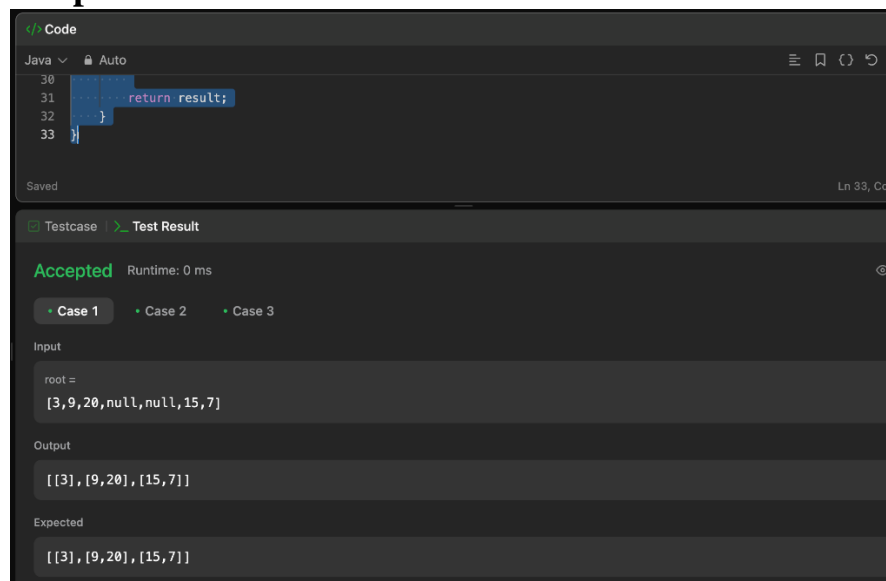
        while (!queue.isEmpty()) {
            int levelSize = queue.size();
            List<Integer> currentLevel = new ArrayList<>();

            for (int i = 0; i < levelSize; i++) {
                TreeNode currentNode = queue.poll();
                currentLevel.add(currentNode.val);

                if (currentNode.left != null) {
                    queue.offer(currentNode.left);
                }
                if (currentNode.right != null) {
                    queue.offer(currentNode.right);
                }
            }
            result.add(currentLevel);
        }

        return result;
    }
}
```

Output:



The screenshot shows a code editor with the following content:

```
Code
Java Auto
30
31     return result;
32 }
33 }
```

Below the code editor, the test results are displayed:

Testcase Test Result

Accepted Runtime: 0 ms

Case 1 Case 2 Case 3

Input

root =
[3,9,20,null,null,15,7]

Output

[[3],[9,20],[15,7]]

Expected

[[3],[9,20],[15,7]]

Problem 5

Aim:

Convert Sorted Array to Binary Search Tree

Code:

```
class Solution {
    public TreeNode sortedArrayToBST(int[] nums) {
        if (nums == null || nums.length == 0) {
            return null;
        }
        return helper(nums, 0, nums.length - 1);
    }

    private TreeNode helper(int[] nums, int left, int right) {
        if (left > right) {
            return null;
        }

        int mid = left + (right - left) / 2;
        TreeNode root = new TreeNode(nums[mid]);
        root.left = helper(nums, left, mid - 1);
        root.right = helper(nums, mid + 1, right);

        return root;
    }
}
```

Output:

The screenshot displays a code editor with the following Java code:

```
10     if (left > right) {
11         return null;
12     }
13
14     int mid = left + (right - left) / 2;
15     TreeNode root = new TreeNode(nums[mid]);
16     root.left = helper(nums, left, mid - 1);
```

Below the code editor, the test runner shows the following details:

- Testcase:** Accepted (Runtime: 0 ms)
- Case 1:** Selected
- Input:** nums = [-10, -3, 0, 5, 9]
- Output:** [0, -10, 5, null, -3, null, 9]
- Expected:** [0, -3, 9, -10, null, 5]

Problem 6

Aim:

Binary Tree Inorder Traversal

Code:

```
import java.util.*;

class Solution {
    public List<Integer> inorderTraversal(TreeNode root) {
        List<Integer> result = new ArrayList<>();
        Stack<TreeNode> stack = new Stack<>();
        TreeNode current = root;

        while (current != null || !stack.isEmpty()) {
            while (current != null) {
                stack.push(current);
                current = current.left;
            }

            current = stack.pop();
            result.add(current.val);
            current = current.right;
        }

        return result;
    }
}
```

Output:

The screenshot displays a code editor with the following Java code for Binary Tree Inorder Traversal:

```
17         current = current.right;
18     }
19
20     return result;
21 }
22 }
```

Below the code editor, the test results are shown. The test case is labeled "Accepted" with a runtime of 0 ms. The input is a binary tree structure: root = [1,null,2,3]. The output is [1,3,2], which matches the expected output [1,3,2].

Testcase | Test Result

Accepted Runtime: 0 ms

Case 1 Case 2 Case 3 Case 4

Input

root =
[1,null,2,3]

Output

[1,3,2]

Expected

[1,3,2]

Problem 7

Aim:

Construct Binary Tree from Inorder and Postorder Traversal

Code:

```
import java.util.*;
class Solution {
    public TreeNode buildTree(int[] inorder, int[] postorder) {
        if (inorder == null || postorder == null || inorder.length != postorder.length) {
            return null;
        }
        Map<Integer, Integer> inorderMap = new HashMap<>();
        for (int i = 0; i < inorder.length; i++) {
            inorderMap.put(inorder[i], i);
        }
        return buildTreeHelper(inorder, 0, inorder.length - 1, postorder, 0, postorder.length - 1,
            inorderMap);
    }
    private TreeNode buildTreeHelper(int[] inorder, int inStart, int inEnd, int[] postorder, int postStart,
        int postEnd, Map<Integer, Integer> inorderMap) {
        if (inStart > inEnd || postStart > postEnd) {
            return null;
        }
        int rootVal = postorder[postEnd];
        TreeNode root = new TreeNode(rootVal);
        int rootIndex = inorderMap.get(rootVal);
        int leftSize = rootIndex - inStart;
        root.left = buildTreeHelper(inorder, inStart, rootIndex - 1, postorder, postStart, postStart + leftSize - 1,
            inorderMap);
        root.right = buildTreeHelper(inorder, rootIndex + 1, inEnd, postorder, postStart + leftSize,
            postEnd - 1, inorderMap);
        return root;
    }
}
```

Output:

```
Code
Java Auto
26 root.right = buildTreeHelper(inorder, rootIndex + 1, inEnd, postorder, postStart + leftSize, postEnd - 1,
inorderMap);
27
Saved Ln 30, Col 2

Testcase Test Result
Accepted Runtime: 0 ms
Case 1 Case 2
Input
inorder =
[9, 3, 15, 20, 7]
postorder =
[9, 15, 7, 20, 3]
Output
[3, 9, 20, null, null, 15, 7]
Expected
[3, 9, 20, null, null, 15, 7]
```

Problem 8

Aim:

Kth Smallest element in a BST

Code:

```
import java.util.*;
```

```
class Solution {
    public TreeNode buildTree(int[] inorder, int[] postorder) {
        if (inorder == null || postorder == null || inorder.length != postorder.length) {
            return null;
        }
        Map<Integer, Integer> inorderMap = new HashMap<>();
        for (int i = 0; i < inorder.length; i++) {
            inorderMap.put(inorder[i], i);
        }
        return buildTreeHelper(inorder, 0, inorder.length - 1, postorder, 0, postorder.length - 1,
            inorderMap);
    }

    private TreeNode buildTreeHelper(int[] inorder, int inStart, int inEnd, int[] postorder, int
        postStart, int postEnd, Map<Integer, Integer> inorderMap) {
        if (inStart > inEnd || postStart > postEnd) {
            return null;
        }

        int rootVal = postorder[postEnd];
        TreeNode root = new TreeNode(rootVal);
        int rootIndex = inorderMap.get(rootVal);
        int leftSize = rootIndex - inStart;

        root.left = buildTreeHelper(inorder, inStart, rootIndex - 1, postorder, postStart, postStart +
            leftSize - 1, inorderMap);
        root.right = buildTreeHelper(inorder, rootIndex + 1, inEnd, postorder, postStart + leftSize,
            postEnd - 1, inorderMap);

        return root;
    }

    public int kthSmallest(TreeNode root, int k) {
        Stack<TreeNode> stack = new Stack<>();
        TreeNode current = root;
        int count = 0;

        while (current != null || !stack.isEmpty()) {
            while (current != null) {
                stack.push(current);
                current = current.left;
            }

            current = stack.pop();
            count++;
            if (count == k) {
```



```
        return current.val;
    }

    current = current.right;
}

return -1; // Should not reach here if k is valid
}
}
```

Output:

The screenshot shows a code editor at the top with a dark theme. The language is set to Java. The code is partially visible, showing lines 52 and 53. Below the code editor is a 'Testcase' tab, which is currently showing the 'Test Result'. The result is 'Accepted' with a runtime of 0 ms. There are two test cases: 'Case 1' (selected) and 'Case 2'. The input for Case 1 is 'root = [3,1,4,null,2]' and 'k = 1'. The output is '1' and the expected result is '1'.

Code Editor: Java, Auto. Lines 52, 53. Saved. Ln 53, Co

Testcase | Test Result

Accepted Runtime: 0 ms

Case 1 Case 2

Input

root =
[3,1,4,null,2]

k =
1

Output

1

Expected

1

Problem 9

Aim:

Populating Next Right Pointers in Each Node

Code:

```
class Solution {
    public Node connect(Node root) {
        if (root == null) {
            return null;
        }

        Node leftmost = root;

        while (leftmost.left != null) {
            Node current = leftmost;

            while (current != null) {
                // Connect left child to right child
                current.left.next = current.right;

                // Connect right child to the left child of next node
                if (current.next != null) {
                    current.right.next = current.next.left;
                }

                // Move to the next node in the current level
                current = current.next;
            }

            // Move to the next level
            leftmost = leftmost.left;
        }

        return root;
    }
}
```

Output:

Testcase

Test Result

Accepted

runtime: 0 ms

Case 1

Case 2

Input

root =
[1,2,3,4,5,6,7]

Output

[1,#,2,3,#,4,5,6,7,#]

Expected

[1, #, 2, 3, #, 4, 5, 6, 7, #]

